

Table of Contents



Credits

The 2019 Florida State Cross Country record book is a publication of FSU Sports Information. Written and edited by Bob Thomas. Cover designs and layout by Bob Thomas. Photography by: Perrone Ford, Ryals Lee, Larry Novey, Ross Obley, Bill Pearce, Bob Thomas, Cheryl Treworgy, FSU Sports Information.

University and Administration

Location	Tallahassee, Fla.
Founded:	1851
Enrollment	41,717
President	John Thrasher
Athletics Director	David Coburn
Assistant AD/Administrator.	Ashton Henderson
Colors	Garnet and Gold
Conference	Atlantic Coast
Home Course	Apalachee Regional Park

2019 Coaches and Staff

Head Men's Coach	Bob Braman
	20th season
Head Women's Coach	
	5th season
Director of Operations	
Operations Assistant (Men)	Trevor Dunbar
Student Manager (Men)	David Barney
Operations Assistants (Women)	Alex Midgett, Michael Castel
Student Manager (Women)	Militsa Mircheva
Athletic Trainer	Anthony Alaniz
Assistant Director of Facilities	Taylor Wheaton
Equipment Coordinator	Frankie Grizzle-Malgrat

2018 Results

ACC Championships (Men/Women))	7th/4th
NCAA South Region Championships	s (Men/Women)	2nd/1st
NCAA Championships (Men/Women	n)	31st/26th

Program History

First fear of Cross Country (Men/Women)	1902/1974
Conference Championships (Men, 4)	ACC ('10); Metro ('78, '79, '82)
Conference Championships (Women, 7)	ACC (2007-13)
NCAA Championships Team Appearances (Men)	14
	08, '09, '10, '11,'12, '14, '15, '18
NCAA Championships Team Appearances (Women)	12
	08, '09, '10, '11,'12, '13, '14, '18
Best NCAA Championships Finish (Men)	2nd/2010
Best NCAA Championships Finish (Women)	2nd (2x)/2009, 2010

Social Media

Twitter	@FSUXC
Facebook	Facebook.com/FSUSeminolesCrossCountry/
Instagram	fsu_xc

Index

Table of Contents/Quick Facts	2
Head Coaches	3
Support Staff	4
Rosters	5
Team Photo Rosters (Men/Women)	6-7
Apalachee Regional Park	
ACC Men's History	11-12
ACC Women's History	
Metro Conference History	15
Men's South Region History	16
Women's South Region History	17
NCAA Championships History	18
Men's All-Americans	19
Women's All-Americans	20
Academic Honors	
University & Athletic Administration	22
Back Cover/2018 Schedule	26

Covering the Noles

Florida State associate sports information director Bob Thomas will assist you with any questions or requests you may have regarding the 2019 Seminole men's and women's cross country teams, its program, results, records, coaches and student-athletes.

Interview Information for Athletes and Coaches

All players and coaches interviews must be arranged through the sports information office at least 24 hours in advance. Media may not contact any student-athlete through email or social media. Interviews are most frequently conducted at Mike Long Track, Monday-Wednesday each week. Special accomodations will be made at the convenience of the student-athletes.

Where to find what you're looking for

Members of the media can gain access to updated statistics and rankings online at www.seminoles.com, or by calling the sports information office. Weekly releases are produced for all major events and will be posted online as well as emailed. Race results and a summary recap of each event will be distributed via email and online at the conclusion of each reach. Credential requests must be made through the sports information office.

Photos on request

1000/107/

Should you have a need for photographs of any Florida State student-athletes or coaches, please submit your requests to Bob Thomas at bthomas2@fsu.edu. High resolution action and headshots are available for most everyone on the team. As a reminder, use of those is for media outlets only. We request that all photos used should carry the appropriate credits.



Bob Thomas
Associate SID
850-644-0615 (0)
850-694-1768 (C)
bthomas2@fsu.edu

Coaching Staff

Bob Braman

Men's Head Coach - 20th season

Bob Braman is about to embark on the start of his second decade at Florida State University as the third-longest tenured head coach in Seminole athletics. Since succeeding Hall of Famer Terry Long as the head men's and women's track & field coach prior to the 2004 season, Braman has seen the



Noles ascend to a position of national prominence, highlighted by a pair of NCAA Outdoor Championships in 2006 and 2008.

Braman is entering 17th season at the helm of the men's and women's track & field programs – and his 20th leading the men's cross country team – in the 2019-20 academic year. Along the way the FSU men have carved out 18 top-10 NCAA Championship finishes – nine each, indoors and outdoors – while the women added their seventh top-10 finish (combined) at the 2019 NCAA Outdoor Championships.

Meanwhile, the men's cross country team made their 13th NCAA Championships appearance in the last 16 years in the fall of 2018.

Simply put, the Seminoles are synonymous with success on the national stage.

Florida State's trophy case provides substantial evidence. In addition to the two NCAA Championships – among 12 top-four finishing trophies – the U.S. Track & Field and Cross Country Coaches Association (USTFCCCA) bestowed the Seminoles with the John McDonnell Award for the 2010-11 and 2011-12 seasons.

Over the course of his career, the Seminole men have lifted the Atlantic Coast Conference championship trophy 22 times, adding their 11th indoor title in 2019 to go along with 11 outdoor title celebrations. Meanwhile, the women collected their fourth ACC outdoor title in 2019 to go along with three indoor titles. Their resume includes a pair of ACC Triple Crowns, sweeping cross country, indoor and outdoor team titles in 2009 and 2014.

Beyond the team success, the Noles have amassed 339 All-American honors between the track & field and cross country programs, producing 40 national champions on the track. In 2011, Ngoni Makusha claimed The Bowerman Award, college track & field's highest honor.

FSU's excellence has allowed Braman to stockpile a total of 44 national, regional and conference Coach of the Year honors. He has won three consecutive USTFCCCA National Coach of the Year awards (2006-08) for outdoor track & field, 24 ACC Coach of the Year honors and 17 South Region Coach of the Year awards.

The men's cross country program has advanced to the NCAA Championships 13 times, highlighted by a runner-up finish in 2010 and a fifth-place showing in 2012. Prior to his arrival the Noles had just one NCAA Championship appearance and two All-Americans.

Seven Noles have earned All-American honors under Braman, who also produced the first four All-American women's honors in FSU's NCAA era.

Prior to his arrival in 2000, the FSU men's cross country team had not finished higher than seventh in nine ACC Championship meets. Braman matched that all-time best finish in his first season and hasn't looked back. The Noles have 15 top-five ACC finishes in 19 seasons, highlighted by the program's first ACC title in 2010 and five runner-up finishes.

FSU has won five NCAA South Region titles. The 2012 title was the first at Apalachee Regional Park, FSU's home course, which Braman was instrumental in designing and developing in a joint venture with Leon County, the Gulf Winds Track Club and the university. The course will host the 2021 NCAA Outdoor Championships.

In addition to his work with the men, Braman also laid the foundation for the women's cross country program from 2000-2006, guiding them to the first NCAA Championship appearances (2002, 2003 and 2006) in school history.

Prior to his arrival in Tallahassee, Braman enjoyed 17 years of success at the University of South Florida. He began his career as the men's cross country assistant in 1983, was promoted to head coach in 1985 and launched the women's program in 1986. He was named USF's first track & field coach in 1991..

A Tampa, Fla. native, he graduated from the University of Florida in 1980. A three-year captain of the cross country team, he earned All-SEC honors in cross country (1979-80) and indoor track (1979), while setting the school record in the indoor three-mile run.

He is married to the former Debbie Turner. They have two sons, Steven and Tyler, who are Florida State graduates.

Kelly Phillips

Women's Head Coach - 5th season

Kelly Phillips is entering her fifth season at the helm of the Florida State women's cross country and distance program with the Noles on the cusp of returning to a place of prominence on the national scene.



The 2018 FSU cross country women returned to the national rankings for the first time since 2015, and qualified for their first NCAA Cross Country Championships since 2014 by claiming their first South Region team title since 2013. That momentum carried over to the track where distance crew scoring nearly led the Noles to a sweep of the ACC indoor and outdoor titles.

The opportunity to compete for NCAA Championships played a significant role in luring Phillips back to the Sunshine State in 2015. After enduring some growing pains in a program makeover, the 'Noles 2018-19 success validated that decision to return to the state where she launched her coaching career in 1997 at USF as an assistant to Bob Braman.

Phillips has completely turned over her women's distance roster, building the kind of quality depth that had been sorely missing when she arrived. She's done that by developing in-state talent and tirelessly adding both international and domestic talent which is thriving under her guidance.

Senior Militsa Mircheva became FSU's first cross country All-American since Colleen Quigley in 2014 and also set a pair of school records on the track. She was one of five Noles to win All-South Region honors as FSU raced to the team title on its home course to end a four-year NCAA Championships appearance drought. Four of those All-Region selections will return for a team capable of challenging for a podium finish in 2019.

Not surprisingly, Phillips was selected as the South Region Cross Country Coach of the Year

And FSU's 2019 signing class, which includes young Dutch star Yasmine Abbes, Texan Ava Peeples, Florida prep standout Rebecca Clark and Villanova transfer Lauren Ryan, will provide the program with unprecedented depth when paired with returning underclassmen Maudie Skyring, Jodie Judd and Elizabeth Funderburk, among others.

On the track, Phillips' charges contributed 22 of the team's 85 points in a runner-up ACC indoor finish, and followed up with scoring performances in the 800, 1500, 5,000 and 10,000 en route to a runaway ACC outdoor team title.

Phillips arrived at FSU from Miami of Ohio, where she spent six seasons as the women's cross country and track & field head coach, leading the Redhawks women to a pair of Mid-American cross country titles. She was a two-time MAC Women's Cross Country Coach of the Year (2009, 2013).

Throughout her career, Phillips cross country teams have excelled academically, earning 10 consecutive USTFCCCA All-Academic team honors. Her 2017 and 2018 FSU teams posted the highest GPAs in program history.

Prior to Miami, Phillips was an assistant at Purdue (2005-09), which followed a three-year coaching hiatus while running the Claremont Trails Running Camp in New Hampshire. Phillips cut her coaching teeth at USF, succeeding Braman as the head men's and women's cross country and track & field coach in 2000. Leading the Bulls to three conference cross country titles – twice with the women and once with the men – Phillips was a three-time Conference USA Cross Country Coach of the Year and two-time South Region Coach of the Year. She added CUSA Women's Outdoor Track & Field Coach of the Year honors in her final season. In all, Phillips guided 33 Bulls to the NCAA Championships.

A Toms River, N.J. native, Phillips (nee, McDonnell), set 14 school records and was a two-time All-American at Auburn (1500, 3000) as a senior in 1991. A two-time Olympic Trials qualifier in the 1500, she trained post-collegiately in Washington, D.C. with the Reebok Enclave under the guidance of Frank Gagliano and Ron Helmer, who were also instrumental in shaping her coaching philosophy.

Phillips' two distance running sons, Michael and Connor, are competing collegiately at Syracuse and Florida State, respectively.

2019 Support Staff



David BeauchemDirector of Operations



Ashton Henderson Assistant AD/Oversight



Anthony Alaniz Athletic Trainer



Erik MyyraStrength & Conditioning



Charlie Hogan Academic Advisor/Women



Trevor Dunbar Operations Asst./Men



David Barney Student Manager/Men



Kendall RosebrockResident Athletic Trainer



Christina BernalStrength & Conditioning/Men



Austin Whitelaw Academic Advisor/Men



Alex MidgettOperations Asst./Women



Militsa Mircheva Student Manager/Women



Carly Jaskukski Graduate Athletic Trainer



Natosha Gottlieb Strength & Conditioning/Women



Taylor Wheaton Facilities & Events



Michael CastelOperations Asst./Women



Holli Chapton Marketing



Keely KaklamanosClinical & Sports Psychology



Claire Igoe Nutrition

2019 Rosters

Women **Athlete** Year Hometown/Last School Yasmine Abbes Freshman Nijmegen, Netherlands/Stedelijke Scholen Gemeenschap Kelly Aponte Senior St. Augustine, Fla./St. Augustine Riley Bahr Freshman Cincinnati, Ohio/Wyoming High Kate Bernicke Junior Avon, Ind./Avon Julia Blankenbaker Wesley Chapel, Fla./Nova Southeastern Junior Kaley Boethig Redshirt Sophomore Punta Gorda, Fla./North Port Lindsay Boethig Redshirt Sophomore Punta Gorda, Fla./North Port Rebecca Clark Freshman Mount Dora, Fla./The Villages Addi Coggins Redshirt Sophomore Franklin, Tenn./Independence Ashley David Bloomfield Hills, Mich./Seaholm Freshman Leduc, Canada/Leduc Composite Ginelle DeMone Senior Redshirt Sophomore Kayla Easterly North Fort Myers, Fla./North Fort Myers Elizabeth Funderburk Sophomore Moultrie, Ga./Colquitt County Claire Hooker Fort Collins, Colo./Fort Collins Senior Maitland, Fla./Winter Park Elizabeth Jenkins Junior Rachel Johnson Tampa, Fla./Alonso Freshman Jodie Judd Junior Canvey Island, England/King John XI Winter Park, Fla./Winter Park Katie Kuhn Senior Jen Lima Junior Palm Harbor, Fla./East Lake Sarah Magee Freshman Odessa, Fla./Steinbrenner Nicole McConnell Freshman Coral Springs, Fla./Coral Springs Megan Mooney Senior Thornton, Colo./Horizon Sarah Myers Redshirt Junior Ormond Beach, Fla./Seabreeze Maeve O'Riordan Freshman Jacksonville, Fla./Bolles Sidney Oakes-Lottridge Junior Fort Myers, Fla./Fort Myers Naples, Fla./Palmetto Ridge Mo Palmer Freshman Sarah Parrish Charlotte, N.C./Providence Sophomore Dallas, Texas/Lake Highlands Ava Peeples Freshman Tallahassee, Fla./Chiles Erin Phelps Sophomore Alondra Reyna-Lopez Sophomore LaBelle, Fla./LaBelle Lauren Ryan Junior Brighton, Australia/Villanova Abby Schrobilgen Freshman Tallahassee, Fla./Chiles Autumn Schutt Redshirt Freshman Vero Beach, Fla./Vero Beach Maudie Skyring Junior Wollongong, Australia/Univ. of Wollongong Kaia Stevenson Panama City Beach, Fla./Home Life Academy Sophomore Ali Straumann Freshman Lutz, Fla./Steinbrenner Ella Swigler Sophomore Lynn Haven, Fla./Mosley Tampa, Fla./King

Micaela Torres Junior Alesandra Wiechecki Vergara Freshman

Ellie Wallace Redshirt Sophomore Emma Jane Warren Sophomore Mariah Zupan Junior

Men

Athlete Hometown/Last School Year Clayton Carlson Redshirt Freshman Tallahassee, Fla./Lincoln Chris Corcoran Junior Oakland, N.J./Connecticut **Gabriel Curtis** Clermont, Fla./Mount Dora Christian Freshman

Steven Cross Senior Tyler Dau Redshirt Sophomore Bert Freire Redshirt Junior Silas Griffith Junior

Jacob Holmes Redshirt Freshman Redshirt Freshman Micah Hilliard Kasey Knevelbaard Redshirt Senior/Grad Student

Harrison Martingayle Redshirt Junior/Grad Student Matthew Newland Sophomore Connor Phillips Freshman

Caleb Pottorff Redshirt Sophomore Paul Stafford Sophomore

Merritt Island, Fla./Merritt Island Geneva, III./Geneva Community School Miami, Fla./Christopher Columbus Ridgefield, Wash./Lipscomb Auckland, New Zealand/Sacred Heart Live Oak, Fla./Suwannee

Melbourne, Fla./Holy Trinity

Clearwater, Fla./Clearwater

Bristol, England/San Francisco

Jacksonville, Fla./Bishop Kenny

Caruthers, Calif./Southern Utah Virginia Beach, Va./LSU

Tallahassee, Fla./Chiles Tallahassee, Fla./Chiles

Fort Pierce, Fla./Lincoln Park Academy Lake Wales, Fla./Lake Wales

2019 Men's Photo Roster



Clayton Carlson Redshirt Freshman Tallahassee, Fla.



Chris Corcoran
Junior
Oakland, N.J.



Steven Cross
Senior
Merritt Island, Fla.



Gabriel CurtisFreshman
Clermont, Fla.



Tyler Dau Redshirt Sophomore Geneva, III.



Bert FreireRedshirt Sophomore
Miami, Fla.



Silas GriffithJunior
Ridgefield, Wash.



Micah Hilliard Redshirt Freshman Live Oak, Fla.



Jacob Holmes
Redshirt Freshman
Auckland, New Zealand



Kasey KnevelbaardSenior
Caruthers, Calif.



Harrison MartingayleSenior
Virginia Beach, Va.



Matthew Newland Sophomore Tallahassee, Fla.



Connor PhillipsFreshman
Tallahassee, Fla.



Caleb PottorffRedshirt Sophomore
Fort Pierce, Fla.



Paul StaffordSophomore
Lake Wales, Fla.

2019 Women's Photo Roster



Yasmine AbbesFreshman
Nijmegen, The Netherlands



Kate BernickeJunior
Avon, Ind.



Rebecca ClarkFreshman
Mount Dora, Fla.



Addi CogginsRedshirt Sophomore
Franklin, Tenn.



Kayla Easterly Redshirt Sophomore North Fort Myers, Fla.



Elizabeth Funderburk
Sophomore
Moultrie, Ga.



Jodie JuddJunior
Canvey Island, Great Britain



Jen LimaJunior
Palm Harbor, Fla.



Megan MooneySenior
Thornton, Colo.



Ava PeeplesFreshman
Dallas, Texas



Erin PhelpsSophomore
Tallahassee, Fla.



Lauren Ryan Junior Brighton, Australia



Maudie SkyringJunior
Wollongong, Australia



Ella Swigler Sophomore Lynn Haven, Fla.



Ellie Wallace Redshirt Sophomore Bristol, Great Britain

2019 Women's Photo Roster



Kelly Aponte Senior



Riley Bahr Freshman



Julia Blankenbaker Sophomore



Kaley Boethig Redshirt Sophomore



Lindsay Boethig Redshirt Sophomore



Ashley David Freshman



Ginelle DeMone Senior



Claire Hooker Senior



Elizabeth JenkinsJunior



Rachel Johnson Freshman



Katie Kuhn Senior



Sarah Magee Freshman



Nicole McConnell Sophomore



Sarah Myers Redshirt Junior



Maeve O'Riordan Freshman



Sidney Oakes-Lottridge Redshirt Sophomore



Mo Palmer Freshman



Sarah Parrish Sophomore



Alondra Reyna-Lopez Sophomore



Abby Schrobilgen Freshman



Autumn Schutt Freshman



Kaia Stevenson Sophomore



Ali Straumann Freshman



Micaela Torres Junior



Alesandra Wiechecki Vergara Freshman



Emma Jane Warren Sophomore



Mariah Zupan Junior

Apalachee Regional Park



Noles' Home Is A Cross Country Showcase

NCAA Championships On Horizon As Second Decade Unfolds In 2019

It began with Leon County's green light for space utilization, a topographical map, and a couple of machete-wielding men with a passion for running and even bigger dreams back in 2008.

Fast forward to April 18, 2017; roughly nine years after the first machete was swung and eight years from the inaugural race at the Apalachee Regional Park Cross Country Course. On that date, the NCAA made dreams come true when the park was selected to host the 2021 NCAA Cross Country Championships.

"The NCAA Cross Country Championships are a true spectacle," said Bob Braman, the Florida State track & field and men's cross country coach. "There's not a better course in the country than Apalachee Regional Park to come out and experience the beauty and athleticism of our sport."

Braman is biased, but no one has a greater appreciation for the effort required to not only bring the course online, but also deliver Tallahassee just its second NCAA Championship event in any sport. After all, he and Brian Corbin, from the Gulf Winds Track Club, were wielding those machetes after Leon County gave them approval – and financial support – to build one of the nation's elite cross country courses from a county-owned, 140-acre parcel that was once best-known as the Solid Waste Management facility just east of downtown.

Since 2009, Apalachee Regional Park – simply 'The ARP' to those in the running community – has been the Seminoles' home course and a staple in their training schedule. But it has been much more.

More than 30,000 athletes, ranging from elementary school-age to professionals, have raced on the beautifully manicured course, between the FSU Invitational, seven Florida High School state championship meets, four NCAA South Region Championships, the 2015 ACC Championships, 2016 AAU Cross Country National Championship, mutilple USA Track & Field National Championships and a multitude of lower-key events.

"The positive economic impact to Tallahassee has been substantial," said Amanda

Heidecker, director of sports for the Leon County Division of Tourism/Visit Tallahassee. "Since 2016, an estimated 66,000 runners, coaches friends and families have attended events at Apalachee Regional Park. This translates directly to millions of dollars spent in Tallahassee at hotels, restraurants, shops and attractions."

According to Leon County Tourism and its Visit Tallahassee arm charged with bringing events to the facility, cross country tourism had netted \$20 million in direct spending over the first seven years of the facility. That's a healthy return on investment of the dollars pumped into the facility, which is maintained – and continues to evolve – by Leon County.

"Florida State Athletics and Leon County have worked together to build this world class course and their hard work, on and off the course, culminated in winning this bid," Braman said. "Getting these championships to Tallahassee has been a personal goal since we first laid it out...I knew we had something special and it's great that Leon County, Gulf Winds Track Club and FSU all shared that vision.

"Now I've gotta build a team that can be a contender on our home course."

While Braman and Corbin were the men who plotted and carved the course from undeveloped land, their dreams would not have been possible were it not for the collaborative efforts of Leon County, Florida State University and the Gulf Winds Track Club, all of whom have provided physical and financial support.

"We would not have been able to do this without that partnership," said Leon County Administrator Vincent Long. "It also opened minds perfectly in everything we're trying to do in our community in the area of tourism. This is just a great fit and we're happy to be a part of it.

"One of the things that makes me most proud about this is I don't think this could have happened if there had been a year-long plan, or a consultant's study or 35-point plan. This happened because people could talk to each other and staff at the university and staff at the county were really able to look at what would work. We would have not had the level of expertise if we had gone out and created this facility ourselves."

From the moment it opened, Braman and others took to calling The ARP, "Florida's Cross Country Playground," and for good reason. The layout can accommodate any traditional racing distance from 3,000 to 10,000 meters. It features a blend of terrains, from spacious and tightly-mowed grass fields at the start to the crushed and packed shell trails – all of which meet or exceed NCAA Championship specifications - which wind through dense woods on the north side of the course, which borders Lower Lake Lafayette.

In all, the cross country course portion of the park covers approximately 125 dedicated acres, which makes it the showcase destination.

Apalachee Regional Park

The most recent additions to the facility include more split-rail fencing and the opening up of additional spectator areas. And there is more to come in advance of the 2021 NCAA Championships.

"Uprgrades are scheduled to begin immediately following the 2019 season," Heidecker said. "The multi-million dollar master plan includes permanent structures with space for media and support staff, as well as an awards stage and enhanced communications.

"The goal is to position ARP as the premier cross country venue in the world - and that goal is attainable."

The course itself is already in a league of its own in terms of the racing surface.

From the huge, grassy meadow starting area, runners set off for a gap between huge Live Oak trees as the trail rolls along its downward start, before a gentle incline leads to a left bend. At this point, approximately 800 meters into the race, runners hook up with a 15-meter wide grass-sodded path, which winds through another meadow before the surface transitions to crushed and rolled shell and bends through a pine stand. Just beyong the mile mark runners will navigate a dip and a sharp return turn, moving through a heavily shaded hammock before descending to the lowest point on the course.

Over the next 800 meters the crushed shell trail parallels the lake's edge — bounded on the south side by fencing from where fans line up to cheer on the runners - until it bends to the left. In a span of 70 meters runners make a 40-foot climb — the equivalent of a four-story building - up what is commonly called "The Wall" before emerging at the meadow behind the starting line area.

The first or primary loop of the course, which measures nearly 3,000 meters, can be repeated to achieve the desired race distance. It can also be altered by accessing several additional smaller loops which branch off the main course and are identical in terms of running surface. That flexibility allows Florida State and Visit Tallahassee to lure state, regional and national-level events, including the USATF Junior Olympic Cross Country Nationals and USATF National and Junior National Cross Country Championships.

"Hosting world-class events is something that, until recently, would've only been a dream," Heidecker said. "Now they're a realiity."

Those were exactly the kind of events Braman and Corbin had in mind between swings of the machete, and also the reason Leon County has been firmly behind the endeavor.

"We're over the moon excited," said Leigh Davis, Leon County's Director of Parks & Recreation, when asked about landing the NCAA Championships. "What a tribute to what we've been trying to build and what our staff has been doing out there; the vision, the heart and blood, sweat and tears...From my staffs' perspective it becomes a feather in their caps. They've all been part of the vision and made the investment. Seeing its growth from a four-

foot wide trail to a national championship meet quality, just takes your breath away. They've taken personal pride in seeing it develop.

"And we wouldn't have done any of this without the board of county commissioners behind it and funding us."

Heidecker - a former Florida State runner - has been in lock-step with her alma mater through the presentation and bidding process, working alongside FSU's facilities and events and cross country staffs to put on the events hosted at Apalachee Regional Park.

"There's no doubt that teamwork builds champions," Heidecker said. "I am extremely proud of the partnership between FSU and Leon County, and it's one of the primary reasons for the success of Apalachee Regional Park"

While The ARP is the crown jewel, it's one of dozens of trails featured on the county's Trailahassee.com website, touting trails for running, hiking, biking and canoeing/kayaking locally. Those trails play no small role in Florida State's ability to attract top distance talent, as the Noles have no shortage of places to train daily.

Yet there is something special about The ARP.

"Every local runner who has spent time on the Apalachee Regional Park course has a lot of pride in it - a sense of ownership - a feeling of, 'This is our course,'" said former Seminole All-American distance runner Herb Wills. "That includes the people who run on it as well as the ones who were out there with rakes and shovels the first year when it was being carved out of the jungle. We're so proud of it that we want to show it off. The NCAA Cross Country Championship is the one event that would best display our treasure to the world. That's why just about every time I was at a competition at the ARPXC, someone would ask me, 'Do you think the NCAA Championships will ever be here?' I'd have to say that I didn't know. Now I can say yes."





Apalachee Regional Park



APALACHEE REGIONAL CROSS COUNTRY VENUE

Course Evolution Ramping Up

The date - November 20, 2021 - is circled on every calendar. That day, 31 men's and women's teams and a total of 510 athletes, will compete at the NCAA Cross Country Championships at Apalachee Regional Park.

While the championship-ready course won't change, the venue will include a host of new amenities, which are included in the first phase of an extensive, multi-million dollar master development plan for the entire park. Construction will commence at the conclusion of the 2019 cross country season and will include:

- A permanent building (shown above) which will feature working space for the support staff and media;
- An fixed awards stage, and;
- A finish line arch

Also included in the initial phase, which will be completed in advance of the NCAA Championships, will be enhanced communications as well as additional cosmetic upgrades.

"The goal is to position Apalachee Regional Park as the premier cross country venue in the world," said Amanda Heidecker, director of sports for the Leon County Division of Tourism/Visit Tallahassee. "That goal is attainable."

These are just the latest in a long line of upgrades that have been made annually by Leon County in collaboration with Florida State since the course first came on line in 2009. The first of those came in the form of course-widening to NCAA Championship specifications, in addition to improving and maintaining the racing surface.

Leon County made a significant investment when installed more than a dozed fiber-optic locations throughout the course, enabling the instant ability to not only broadcast live events, but also provide detailed splits information.

More recently the addition of thousands of feet of split-rail fencing improved the course aesthetically, and expanded the spectator areas while improving access and egress. Permanent signage was added along the course, asw well.

"Being a product of the sport has driven me to make sure student-athletes receive the highest level of event management," said Heidecker, who completed her collegiate running career with the Seminoles before the course hosted its first event. "My passion for both FSU and the Tallahasse community always pushes me to give 110-percent when it comes to event hosting. There is a tremendous sense of pride seeing the progression from small local races, all the way to national championships."

That source of pride is something that is shared by the FSU staff and the local community as well, and will continue to grow with the next round of improvements in the lead-up to the largest and most presitgious event the course will host in two years.

Apalac	chee Regional Park Cr	oss Cou	intry Course Records
Male			
HS 5k	Sukhi Khosla, Leon	14:59.45	2013 FSU Invitational
College 8k	Thomas Curtin, Va Tech	23:23.0	2015 ACC Championships
College 10k	Ty McCormack, Auburn	30:08.3	2014 NCAA South Region
Open 10k	Shadrack Kipchirch, Nike	28:53	2019 USATF Championships
Female			
HS 5k	Valerie Lastra, Mater Academy	17:17.58	2018 FHSAA 3A State
College 5k	Colleen Quigley, FSU	16:55.53	2013 FSU Invitational
College 6k	Molly Seidel, Notre Dame	19:36.2	2015 ACC Championships
Open 6k	Colleen Quigley, Bowerman TC	19:31	2016 USATF Club Championships
Open 10k	Shelby Houlihan, Bowerman TC	32:47	2019 USATF Championships



"I have a lot of great memories on the FSU home course at the ARP, from a lot of tough workouts that we crushed as well as from races when the old squad wore flats at regionals and still dominated the field! But even beyond my own bias, I came back... as a Pro and was a proud alumni as my new teammates admired the beautiful course. The course is a perfect championship course in my eyes, wide enough to accommodate a large group of runners, and repetitive enough that fans can see those competing multiple times during the race. It is by no means an "easy" course, as I've heard people complaining about the hill in the back section so many times. But the ground is well kept and smooth enough that you don't worry about turning an ankle by stepping in a hole when you are running in a large crowd and can't see your footing. I've also experienced the nightmarish weather of the midwest during the month of November too many times to wish that upon other athletes. November in Tallahassee will provide for some gorgeous cross country running, which is much more enjoyable for the competitors as well as the fans. The course has grown and developed beautifully even just in the past few years and is primed and ready to take on bigger championship races. I know Tallahassee will welcome cross country runners from all over the country to compete at NCAAs hosted at the ARP."

- Colleen Quigley, Bowerman Track Club 3-time FSU Cross Country All-American, ARP course record-holder and 2016 Olympian

Men's ACC Championships & History

1991 - @Chapel Hill, N.C.				
	1998 - @Charlottesville	a 10. North Carolina 295	2010 - @Boston, Mass.	2015 - @Tallahassee, Fla.
		11. Miami 313		
1. NC State 52	1. NC State 26	11. IVIIami 313	1. Florida State 43	1. Syracuse 46
Wake Forest 61	2. Duke 75		2. NC State 81	2. NC State 95
		2005 - @Tallahassee, Fla.		
3. North Carolina 63	3. Clemson 94	I —	3. North Carolina 84	3. Virginia 115
4. Clemson 68	4. Virginia 101	1. Virginia 30	4. Virginia 92	4. Virginia Tech 120
5. Virginia 147	5. North Carolina 121	2. Florida State 38	5. Duke 93	5. Louisville 130
	1	3. NC State 103		
6. Georgia Tech 152	6. Wake Forest 169		6. Wake Forest 209	6. Notre Dame 147
7. Florida State 200	7. Georgia Tech 201	4. Wake Forest 136	7. Virginia Tech 242	7. Florida State 172
		5. Duke 142		8. Duke 187
			. ,	1
9. Duke 235	9. Maryland 248	6. Virginia Tech 174	9. Boston College 254	9. North Carolina 189
	,	7. Clemson 175	10. Clemson 267	10. Georgia Tech 209
1000 @D-I-: N.O	1000 @05			
1992 - @Raleigh, N.C.	1999 - @Chapel Hill, N	J.	11. Georgia Tech 271	11. Clemson 318
1. NC State 46	1. NC State 16	9. Boston College 201	12. Miami 357	12. Boston College 360
	1	10. Maryland 304	12. 111101111	
3. Clemson 91	3. Wake Forest 99	11. Miami 342	2011 - @Clemson, S.C.	14. Wake Forest 410
4. North Carolina 105	4. Virginia 106	12. Georgia Tech 356	1. NC State 51	15. Miami 488
		3		13. Wildilli 400
Georgia Tech 106	5. Clemson 126	0000 00	2. Florida State 55	
6. Virginia 122	6. Georgia Tech 162	2006 - @Charlottesville, Va.	3. North Carolina 84	2016 - @Cary, N.C.
	7. North Carolina 179	1. NC State 31		1. Syracuse 29
,			0	1
8. Florida State 230	8. Florida State 218		5. Duke 116	2. Virginia 72
9. Duke 233	9. Maryland 249	3. Virginia 87	6. Virginia 169	3. NC State 82
		4. Duke 124	9	
1000 -01 -00				
1993 - @Clemson, S.C.	2000 - @Raleigh, N.C	5. Clemson 132	8. Maryland 232	5. Florida State 134
1. Wake Forest 36	1. Duke 39	6. Virginia Tech 145	9. Georgia Tech 239	6. North Carolina 182
	1	7. Boston College 196	0	
2. NC State 59	2. NC State 49		10. Clemson 268	7. Louisville 203
3. Clemson 69	3. Virginia 54	8. North Carolina 213	11. Boston College 281	8. Georgia Tech 224
4. Georgia Tech 92	4. Wake Forest 84	9. Wake Forest 217	12. Miami 372	9. Pitt 246
3			12. IVIIdIIII 3/2	
 Virginia 118 	5. North Carolina 163	' ' ' ' ' ' ' ' ' ' ' ' ' ' ' ' ' ' '		10. Notre Dame 257
6. Duke 183	6. Clemson 180	11. Georgia Tech 315	2012 - @Blacksburg, Va.	11. Duke 311
		12. Miami 348		1
7. North Carolina 211	7. Florida State 188	12. Wilditii 040	1. Virginia Tech 55	12. Boston College 337
8. Florida State 220	8. Georgia Tech 218		2. Virginia 61	13. Wake Forest 345
9. Maryland 237	9. Maryland 262	2007 - @Charlottesville, Va.	3. Florida State 62	14. Clemson 346
3. Maryland 231	5. Iviai yiai u			
		0	4. NC State 74	15. Miami 440
1994 - @Atlanta, Ga.	2001 - @Clemson, S.0	2. NC State 39	5. Duke 112	
		3. Florida State ~ 130		2017 - Ol guicvilla Kv
 Wake Forest 46 				2017 - @Louisville, Ky.
2. NC State 53	2. Wake Forest 45	4. Clemson 137	7. Wake Forest 209	1. Syracuse 27
Georgia Tech 108	3. Duke 94	5. Virginia Tech 139	8. Boston College 246	2. Virginia Tech 73
9		6. Duke 156	· ·	
 North Carolina 110 	4. Virginia 114		9. Georgia Tech 272	3. NC State 98
5. Clemson 114	5. Florida State 134	7. Wake Forest 193	10. Clemson 280	4. Virginia 100
	1	8. Boston College 195	11. Miami 242	
9	3		11. Marii 242	
7. Duke 176	7. Clemson 187	9. Maryland 206		6. Wake Forest 182
8. Maryland 200	8. North Carolina 221	10. North Carolina 246	2013 - @Kernersville, N.C.	7. Notre Dame 206
8. Florida State 273	9. Maryland 274	11. Georgia Tech 271	1. Syracuse 64	8. Georgia Tech 238
		40 141 1		0.01
		12. Miami 381	North Carolina 84	9. Duke 261
1005 - @Winston-Salam N.C	2002 - @Atlanta Ca	12. Miami 381	2. North Carolina 84	9. Duke 261
1995 - @Winston-Salem, N.C.	2002 - @Atlanta, Ga.		3. Notre Dame 105	10. Pitt 285
1995 - @Winston-Salem, N.C. 1. NC State 18	2002 - @Atlanta, Ga. 1. NC State 17	2008 - @Chapel Hill, N.C.		
1. NC State 18	1. NC State 17		3. Notre Dame 105 4. Virginia 108	10. Pitt 285 11. North Carolina 315
1. NC State 18 2. Wake Forest 67	1. NC State 17 2. Duke 69	2008 - @Chapel Hill, N.C. 1. Virginia 40	 Notre Dame Virginia Virginia Tech 105 108 	10. Pitt 285 11. North Carolina 315 12. Clemson 345
1. NC State 18 2. Wake Forest 67 3. North Carolina 121	1. NC State 17 2. Duke 69 3. Virginia 95	2008 - @Chapel Hill, N.C. 1. Virginia 40 2. NC State 56	3. Notre Dame 105 4. Virginia 108 5. Virginia Tech 120 6. Duke 137	10. Pitt 285 11. North Carolina 315 12. Clemson 345 13. Miami 370
1. NC State 18 2. Wake Forest 67	1. NC State 17 2. Duke 69	2008 - @Chapel Hill, N.C. 1. Virginia 40 2. NC State 56 3. Virginia Tech 75	 Notre Dame Virginia Virginia Tech 105 108 	10. Pitt 285 11. North Carolina 315 12. Clemson 345 13. Miami 370
1. NC State 18 2. Wake Forest 67 3. North Carolina 121 4. Virginia 133	1. NC State 17 2. Duke 69 3. Virginia 95 4. Clemson 103	2008 - @Chapel Hill, N.C. 1. Virginia 40 2. NC State 56	3. Notre Dame 105 4. Virginia 108 5. Virginia Tech 120 6. Duke 137 7. Florida State 145	10. Pitt 285 11. North Carolina 315 12. Clemson 345 13. Miami 370 14. Boston College 378
1. NC State 18 2. Wake Forest 67 3. North Carolina 121 4. Virginia 133 5. Duke 148	1. NC State 17 2. Duke 69 3. Virginia 95 4. Clemson 103 5. Florida State 123	2008 - @Chapel Hill, N.C. 1. Virginia 40 2. NC State 56 3. Virginia Tech 75 4. Florida State 80	3. Notre Dame 105 4. Virginia 108 5. Virginia Tech 120 6. Duke 137 7. Florida State 145 8. NC State 154	10. Pitt 285 11. North Carolina 315 12. Clemson 345 13. Miami 370
1. NC State 18 2. Wake Forest 67 3. North Carolina 121 4. Virginia 133 5. Duke 148 6. Clemson 152	1. NC State 17 2. Duke 69 3. Virginia 95 4. Clemson 103 5. Florida State 123 6. Wake Forest 148	2008 - @Chapel Hill, N.C. 1. Virginia 40 2. NC State 56 3. Virginia Tech 75 4. Florida State 80 5. Duke 127	3. Notre Dame 105 4. Virginia 108 5. Virginia Tech 120 6. Duke 137 7. Florida State 145 8. NC State 154 9. Georgia Tech 256	10. Pitt 285 11. North Carolina 315 12. Clemson 345 13. Miami 370 14. Boston College 378 15. Louisville 384
1. NC State 18 2. Wake Forest 67 3. North Carolina 121 4. Virginia 133 5. Duke 148 6. Clemson 152	1. NC State 17 2. Duke 69 3. Virginia 95 4. Clemson 103 5. Florida State 123	2008 - @Chapel Hill, N.C. 1. Virginia 40 2. NC State 56 3. Virginia Tech 75 4. Florida State 80 5. Duke 127 6. Maryland 199	3. Notre Dame 105 4. Virginia 108 5. Virginia Tech 120 6. Duke 137 7. Florida State 145 8. NC State 154	10. Pitt 285 11. North Carolina 315 12. Clemson 345 13. Miami 370 14. Boston College 378 15. Louisville 384
1. NC State 18 2. Wake Forest 67 3. North Carolina 121 4. Virginia 133 5. Duke 148 6. Clemson 152 7. Georgia Tech 161	1. NC State 17 2. Duke 69 3. Virginia 95 4. Clemson 103 5. Florida State 123 6. Wake Forest 148 7. North Carolina 187	2008 - @Chapel Hill, N.C. 1. Virginia 40 2. NC State 56 3. Virginia Tech 75 4. Florida State 80 5. Duke 127	3. Notre Dame 105 4. Virginia 108 5. Virginia Tech 120 6. Duke 137 7. Florida State 145 8. NC State 154 9. Georgia Tech 256 10. Wake Forest 274	10. Pitt 285 11. North Carolina 315 12. Clemson 345 13. Miami 370 14. Boston College 378 15. Louisville 384 2018 - @Boston, Mass.
1. NC State 18 2. Wake Forest 67 3. North Carolina 121 4. Virginia 133 5. Duke 148 6. Clemson 152 7. Georgia Tech 161 8. Maryland 161	1. NC State 17 2. Duke 69 3. Virginia 95 4. Clemson 103 5. Florida State 123 6. Wake Forest 148 7. North Carolina 187 8. Maryland 219	2008 - @Chapel Hill, N.C. 1. Virginia 40 2. NC State 56 3. Virginia Tech 75 4. Florida State 80 5. Duke 127 6. Maryland 199 7. Boston College 199	3. Notre Dame 105 4. Virginia 108 5. Virginia Tech 120 6. Duke 137 7. Florida State 145 8. NC State 154 9. Georgia Tech 256 10. Wake Forest 274 11. Clemson 341	10. Pitt 285 11. North Carolina 315 12. Clemson 345 13. Miami 370 14. Boston College 378 15. Louisville 384 2018 - @Boston, Mass. 1. Notre Dame 57
1. NC State 18 2. Wake Forest 67 3. North Carolina 121 4. Virginia 133 5. Duke 148 6. Clemson 152 7. Georgia Tech 161	1. NC State 17 2. Duke 69 3. Virginia 95 4. Clemson 103 5. Florida State 123 6. Wake Forest 148 7. North Carolina 187	2008 - @Chapel Hill, N.C. 1. Virginia 40 2. NC State 56 3. Virginia Tech 75 4. Florida State 80 5. Duke 127 6. Maryland 199 7. Boston College 199 8. North Carolina 209	3. Notre Dame 105 4. Virginia 108 5. Virginia Tech 120 6. Duke 137 7. Florida State 145 8. NC State 154 9. Georgia Tech 256 10. Wake Forest 274 11. Clemson 341 12. Pitt 366	10. Pitt 285 11. North Carolina 315 12. Clemson 345 13. Miami 370 14. Boston College 378 15. Louisville 384 2018 - @Boston, Mass. 1. Notre Dame 57 2. Syracuse 61
1. NC State 18 2. Wake Forest 67 3. North Carolina 121 4. Virginia 133 5. Duke 148 6. Clemson 152 7. Georgia Tech 161 8. Maryland 161	1. NC State 17 2. Duke 69 3. Virginia 95 4. Clemson 103 5. Florida State 123 6. Wake Forest 148 7. North Carolina 187 8. Maryland 219	2008 - @Chapel Hill, N.C. 1. Virginia 40 2. NC State 56 3. Virginia Tech 75 4. Florida State 80 5. Duke 127 6. Maryland 199 7. Boston College 199 8. North Carolina 209 9. Clemson 212	3. Notre Dame 105 4. Virginia 108 5. Virginia Tech 120 6. Duke 137 7. Florida State 145 8. NC State 154 9. Georgia Tech 256 10. Wake Forest 274 11. Clemson 341	10. Pitt 285 11. North Carolina 315 12. Clemson 345 13. Miami 370 14. Boston College 378 15. Louisville 384 2018 - @Boston, Mass. 1. Notre Dame 57
1. NC State 18 2. Wake Forest 67 3. North Carolina 121 4. Virginia 133 5. Duke 148 6. Clemson 152 7. Georgia Tech 161 8. Maryland 161 9. Florida State 230	1. NC State 17 2. Duke 69 3. Virginia 95 4. Clemson 103 5. Florida State 123 6. Wake Forest 148 7. North Carolina 187 8. Maryland 219 9. Georgia Tech 243	2008 - @Chapel Hill, N.C. 1. Virginia 40 2. NC State 56 3. Virginia Tech 75 4. Florida State 80 5. Duke 127 6. Maryland 199 7. Boston College 199 8. North Carolina 209 9. Clemson 212	3. Notre Dame 105 4. Virginia 108 5. Virginia Tech 120 6. Duke 137 7. Florida State 145 8. NC State 154 9. Georgia Tech 256 10. Wake Forest 274 11. Clemson 341 12. Pitt 366	10. Pitt 285 11. North Carolina 315 12. Clemson 345 13. Miami 370 14. Boston College 378 15. Louisville 384 2018 - @Boston, Mass. 1. Notre Dame 57 2. Syracuse 61 3. NC State 85
1. NC State 18 2. Wake Forest 67 3. North Carolina 121 4. Virginia 133 5. Duke 148 6. Clemson 152 7. Georgia Tech 161 8. Maryland 161 9. Florida State 230 1996 - @College Park, Md.	1. NC State 17 2. Duke 69 3. Virginia 95 4. Clemson 103 5. Florida State 123 6. Wake Forest 148 7. North Carolina 187 8. Maryland 219 9. Georgia Tech 243 2003 - @Winston-Salem,	2008 - @Chapel Hill, N.C. 1. Virginia 40 2. NC State 56 3. Virginia Tech 75 4. Florida State 80 5. Duke 127 6. Maryland 199 7. Boston College 199 8. North Carolina 209 9. Clemson 212 C. 10. Georgia Tech 239	3. Notre Dame 105 4. Virginia 108 5. Virginia Tech 120 6. Duke 137 7. Florida State 145 8. NC State 154 9. Georgia Tech 256 10. Wake Forest 274 11. Clemson 341 12. Pitt 366 13. Miami 409	10. Pitt 285 11. North Carolina 315 12. Clemson 345 13. Miami 370 14. Boston College 378 15. Louisville 384 2018 - @Boston, Mass. 1. Notre Dame 57 2. Syracuse 61 3. NC State 85 4. Virginia 128
1. NC State 18 2. Wake Forest 67 3. North Carolina 121 4. Virginia 133 5. Duke 148 6. Clemson 152 7. Georgia Tech 161 8. Maryland 161 9. Florida State 230 1996 - @College Park, Md. 1. NC State 30	1. NC State 17 2. Duke 69 3. Virginia 95 4. Clemson 103 5. Florida State 123 6. Wake Forest 148 7. North Carolina 187 8. Maryland 219 9. Georgia Tech 243 2003 - @Winston-Salem, 1. NC State 27	2008 - @Chapel Hill, N.C. 1. Virginia 40 2. NC State 56 3. Virginia Tech 75 4. Florida State 80 5. Duke 127 6. Maryland 199 7. Boston College 199 8. North Carolina 209 9. Clemson 212 10. Georgia Tech 239 11. Wake Forest 342	3. Notre Dame 105 4. Virginia 108 5. Virginia Tech 120 6. Duke 137 7. Florida State 145 8. NC State 154 9. Georgia Tech 256 10. Wake Forest 274 11. Clemson 341 12. Pitt 366 13. Miami 409 2014 - @Charlottesville, Va.	10. Pitt 285 11. North Carolina 315 12. Clemson 345 13. Miami 370 14. Boston College 378 15. Louisville 384 2018 - @Boston, Mass. 1. Notre Dame 57 2. Syracuse 61 3. NC State 85 4. Virginia 128 5. Wake Forest 154
1. NC State 18 2. Wake Forest 67 3. North Carolina 121 4. Virginia 133 5. Duke 148 6. Clemson 152 7. Georgia Tech 161 8. Maryland 161 9. Florida State 230 1996 - @College Park, Md. 1. NC State 30	1. NC State 17 2. Duke 69 3. Virginia 95 4. Clemson 103 5. Florida State 123 6. Wake Forest 148 7. North Carolina 187 8. Maryland 219 9. Georgia Tech 243 2003 - @Winston-Salem, 1. NC State 27	2008 - @Chapel Hill, N.C. 1. Virginia 40 2. NC State 56 3. Virginia Tech 75 4. Florida State 80 5. Duke 127 6. Maryland 199 7. Boston College 199 8. North Carolina 209 9. Clemson 212 C. 10. Georgia Tech 239	3. Notre Dame 105 4. Virginia 108 5. Virginia Tech 120 6. Duke 137 7. Florida State 145 8. NC State 154 9. Georgia Tech 256 10. Wake Forest 274 11. Clemson 341 12. Pitt 366 13. Miami 409 2014 - @Charlottesville, Va.	10. Pitt 285 11. North Carolina 315 12. Clemson 345 13. Miami 370 14. Boston College 378 15. Louisville 384 2018 - @Boston, Mass. 1. Notre Dame 57 2. Syracuse 61 3. NC State 85 4. Virginia 128 5. Wake Forest 154
1. NC State 18 2. Wake Forest 67 3. North Carolina 121 4. Virginia 133 5. Duke 148 6. Clemson 152 7. Georgia Tech 161 8. Maryland 161 9. Florida State 230 1996 - @College Park, Md. 1. NC State 30 2. Wake Forest 40	1. NC State 17 2. Duke 69 3. Virginia 95 4. Clemson 103 5. Florida State 123 6. Wake Forest 148 7. North Carolina 187 8. Maryland 219 9. Georgia Tech 243 2003 - @Winston-Salem, 1. NC State 27 2. Florida State 66	2008 - @Chapel Hill, N.C. 1. Virginia 40 2. NC State 56 3. Virginia Tech 75 4. Florida State 80 5. Duke 127 6. Maryland 199 7. Boston College 199 8. North Carolina 209 9. Clemson 212 10. Georgia Tech 239 11. Wake Forest 342	3. Notre Dame 105 4. Virginia 108 5. Virginia Tech 120 6. Duke 137 7. Florida State 145 8. NC State 154 9. Georgia Tech 256 10. Wake Forest 274 11. Clemson 341 12. Pitt 366 13. Miami 409 2014 - @Charlottesville, Va. 1. Syracuse 32	10. Pitt 285 11. North Carolina 315 12. Clemson 345 13. Miami 370 14. Boston College 378 15. Louisville 384 2018 - @Boston, Mass. 1. Notre Dame 57 2. Syracuse 61 3. NC State 85 4. Virginia 128 5. Wake Forest 154 6. Virginia Tech 183
1. NC State 18 2. Wake Forest 67 3. North Carolina 121 4. Virginia 133 5. Duke 148 6. Clemson 152 7. Georgia Tech 161 8. Maryland 161 9. Florida State 230 1996 - @College Park, Md. 1. NC State 30 2. Wake Forest 40 3. North Carolina 82	1. NC State 17 2. Duke 69 3. Virginia 95 4. Clemson 103 5. Florida State 123 6. Wake Forest 148 7. North Carolina 187 8. Maryland 219 9. Georgia Tech 243 2003 - @Winston-Salem, 1. NC State 27 2. Florida State 66 3. Virginia 83	2008 - @Chapel Hill, N.C. 1. Virginia 40 2. NC State 56 3. Virginia Tech 75 4. Florida State 80 5. Duke 127 6. Maryland 199 7. Boston College 199 8. North Carolina 209 9. Clemson 212 10. Georgia Tech 239 11. Wake Forest 342 12. Miami 372	3. Notre Dame 105 4. Virginia 108 5. Virginia Tech 120 6. Duke 137 7. Florida State 145 8. NC State 154 9. Georgia Tech 256 10. Wake Forest 274 11. Clemson 341 12. Pitt 366 13. Miami 409 2014 - @Charlottesville, Va. 1. Syracuse 32 2. NC State 90	10. Pitt 285 11. North Carolina 315 12. Clemson 345 13. Miami 370 14. Boston College 378 15. Louisville 384 2018 - @Boston, Mass. 1. Notre Dame 57 2. Syracuse 61 3. NC State 85 4. Virginia 128 5. Wake Forest 154 6. Virginia Tech 183 7. Florida State 186
1. NC State 18 2. Wake Forest 67 3. North Carolina 121 4. Virginia 133 5. Duke 148 6. Clemson 152 7. Georgia Tech 161 8. Maryland 161 9. Florida State 230 1996 - @College Park, Md. 1. NC State 30 2. Wake Forest 40	1. NC State 17 2. Duke 69 3. Virginia 95 4. Clemson 103 5. Florida State 123 6. Wake Forest 148 7. North Carolina 187 8. Maryland 219 9. Georgia Tech 243 2003 - @Winston-Salem, 1. NC State 27 2. Florida State 66	2008 - @Chapel Hill, N.C. 1. Virginia 40 2. NC State 56 3. Virginia Tech 75 4. Florida State 80 5. Duke 127 6. Maryland 199 7. Boston College 199 8. North Carolina 209 9. Clemson 212 0. Georgia Tech 239 11. Wake Forest 342 12. Miami 372	3. Notre Dame 105 4. Virginia 108 5. Virginia Tech 120 6. Duke 137 7. Florida State 145 8. NC State 154 9. Georgia Tech 256 10. Wake Forest 274 11. Clemson 341 12. Pitt 366 13. Miami 409 2014 - @Charlottesville, Va. 1. Syracuse 32	10. Pitt 285 11. North Carolina 315 12. Clemson 345 13. Miami 370 14. Boston College 378 15. Louisville 384 2018 - @Boston, Mass. 1. Notre Dame 57 2. Syracuse 61 3. NC State 85 4. Virginia 128 5. Wake Forest 154 6. Virginia Tech 183
1. NC State 18 2. Wake Forest 67 3. North Carolina 121 4. Virginia 133 5. Duke 148 6. Clemson 152 7. Georgia Tech 161 8. Maryland 161 9. Florida State 230 1996 - @College Park, Md. 1. NC State 30 2. Wake Forest 40 3. North Carolina 82 4. Duke 114	1. NC State 17 2. Duke 69 3. Virginia 95 4. Clemson 103 5. Florida State 123 6. Wake Forest 148 7. North Carolina 187 8. Maryland 219 9. Georgia Tech 243 2003 - @Winston-Salem, 1. NC State 27 2. Florida State 66 3. Virginia 83 4. Clemson 130	2008 - @Chapel Hill, N.C. 1. Virginia 40 2. NC State 56 3. Virginia Tech 75 4. Florida State 80 5. Duke 127 6. Maryland 199 7. Boston College 199 8. North Carolina 209 9. Clemson 212 0. Georgia Tech 239 11. Wake Forest 342 12. Miami 372	3. Notre Dame 105 4. Virginia 108 5. Virginia Tech 120 6. Duke 137 7. Florida State 145 8. NC State 154 9. Georgia Tech 256 10. Wake Forest 274 11. Clemson 341 12. Pitt 366 13. Miami 409 2014 - @Charlottesville, Va. 1. Syracuse 32 2. NC State 90 3. North Carolina 95	10. Pitt 285 11. North Carolina 315 12. Clemson 345 13. Miami 370 14. Boston College 378 15. Louisville 384 2018 - @Boston, Mass. 1. Notre Dame 57 2. Syracuse 61 3. NC State 85 4. Virginia 128 5. Wake Forest 154 6. Virginia Tech 183 7. Florida State 186 8. Duke 205
1. NC State 18 2. Wake Forest 67 3. North Carolina 121 4. Virginia 133 5. Duke 148 6. Clemson 152 7. Georgia Tech 161 8. Maryland 161 9. Florida State 230 1996 - @College Park, Md. 1. NC State 30 2. Wake Forest 40 3. North Carolina 82 4. Duke 114 5. Clemson 127	1. NC State 17 2. Duke 69 3. Virginia 95 4. Clemson 103 5. Florida State 123 6. Wake Forest 148 7. North Carolina 187 8. Maryland 219 9. Georgia Tech 243 2003 - @Winston-Salem, 1. NC State 27 2. Florida State 66 3. Virginia 83 4. Clemson 130 5. Wake Forest 139	2008 - @Chapel Hill, N.C. 1. Virginia 40 2. NC State 56 3. Virginia Tech 75 4. Florida State 80 5. Duke 127 6. Maryland 199 7. Boston College 199 8. North Carolina 209 9. Clemson 212 0. Georgia Tech 239 11. Wake Forest 342 12. Miami 372 2009 - @Cary, N.C. 1. NC State 56	3. Notre Dame 105 4. Virginia 108 5. Virginia Tech 120 6. Duke 137 7. Florida State 145 8. NC State 154 9. Georgia Tech 256 10. Wake Forest 274 11. Clemson 341 12. Pitt 366 13. Miami 409 2014 - @Charlottesville, Va. 1. Syracuse 32 2. NC State 90 3. North Carolina 95 4. Virginia 121	10. Pitt 285 11. North Carolina 315 12. Clemson 345 13. Miami 370 14. Boston College 378 15. Louisville 384 2018 - @Boston, Mass. 1. Notre Dame 57 2. Syracuse 61 3. NC State 85 4. Virginia 128 5. Wake Forest 154 6. Virginia Tech 183 7. Florida State 186 8. Duke 205 9. North Carolina 232
1. NC State 18 2. Wake Forest 67 3. North Carolina 121 4. Virginia 133 5. Duke 148 6. Clemson 152 7. Georgia Tech 161 8. Maryland 161 9. Florida State 230 1996 - @College Park, Md. 1. NC State 30 2. Wake Forest 40 3. North Carolina 82 4. Duke 114 5. Clemson 127 6. Virginia 143	1. NC State 17 2. Duke 69 3. Virginia 95 4. Clemson 103 5. Florida State 123 6. Wake Forest 148 7. North Carolina 187 8. Maryland 219 9. Georgia Tech 243 2003 - @Winston-Salem, 1. NC State 27 2. Florida State 66 3. Virginia 83 4. Clemson 130 5. Wake Forest 139 6. Georgia Tech 156	2008 - @Chapel Hill, N.C. 1. Virginia 40 2. NC State 56 3. Virginia Tech 75 4. Florida State 80 5. Duke 127 6. Maryland 199 7. Boston College 199 8. North Carolina 209 9. Clemson 212 10. Georgia Tech 239 11. Wake Forest 342 12. Miami 372 2009 - @Cary, N.C. 1. NC State 56 2. Virginia 71	3. Notre Dame 105 4. Virginia 108 5. Virginia Tech 120 6. Duke 137 7. Florida State 145 8. NC State 154 9. Georgia Tech 256 10. Wake Forest 274 11. Clemson 341 12. Pitt 366 13. Miami 409 2014 - @Charlottesville, Va. 1. Syracuse 32 2. NC State 90 3. North Carolina 95 4. Virginia 121 5. Florida State 158	10. Pitt 285 11. North Carolina 315 12. Clemson 345 13. Miami 370 14. Boston College 378 15. Louisville 384 2018 - @Boston, Mass. 1. Notre Dame 57 2. Syracuse 61 3. NC State 85 4. Virginia 128 5. Wake Forest 154 6. Virginia Tech 183 7. Florida State 186 8. Duke 205 9. North Carolina 232 10. Louisville 245
1. NC State 18 2. Wake Forest 67 3. North Carolina 121 4. Virginia 133 5. Duke 148 6. Clemson 152 7. Georgia Tech 161 8. Maryland 161 9. Florida State 230 1996 - @College Park, Md. 1. NC State 30 2. Wake Forest 40 3. North Carolina 82 4. Duke 114 5. Clemson 127 6. Virginia 143	1. NC State 17 2. Duke 69 3. Virginia 95 4. Clemson 103 5. Florida State 123 6. Wake Forest 148 7. North Carolina 187 8. Maryland 219 9. Georgia Tech 243 2003 - @Winston-Salem, 1. NC State 27 2. Florida State 66 3. Virginia 83 4. Clemson 130 5. Wake Forest 139 6. Georgia Tech 156	2008 - @Chapel Hill, N.C. 1. Virginia 40 2. NC State 56 3. Virginia Tech 75 4. Florida State 80 5. Duke 127 6. Maryland 199 7. Boston College 199 8. North Carolina 209 9. Clemson 212 0. Georgia Tech 239 11. Wake Forest 342 12. Miami 372 2009 - @Cary, N.C. 1. NC State 56	3. Notre Dame 105 4. Virginia 108 5. Virginia Tech 120 6. Duke 137 7. Florida State 145 8. NC State 154 9. Georgia Tech 256 10. Wake Forest 274 11. Clemson 341 12. Pitt 366 13. Miami 409 2014 - @Charlottesville, Va. 1. Syracuse 32 2. NC State 90 3. North Carolina 95 4. Virginia 121 5. Florida State 158	10. Pitt 285 11. North Carolina 315 12. Clemson 345 13. Miami 370 14. Boston College 378 15. Louisville 384 2018 - @Boston, Mass. 1. Notre Dame 57 2. Syracuse 61 3. NC State 85 4. Virginia 128 5. Wake Forest 154 6. Virginia Tech 183 7. Florida State 186 8. Duke 205 9. North Carolina 232 10. Louisville 245
1. NC State 18 2. Wake Forest 67 3. North Carolina 121 4. Virginia 133 5. Duke 148 6. Clemson 152 7. Georgia Tech 161 8. Maryland 161 9. Florida State 230 1996 - @College Park, Md. 1. NC State 30 2. Wake Forest 40 3. North Carolina 82 4. Duke 114 5. Clemson 127 6. Virginia 143 7. Florida State 217	1. NC State 17 2. Duke 69 3. Virginia 95 4. Clemson 103 5. Florida State 123 6. Wake Forest 148 7. North Carolina 187 8. Maryland 219 9. Georgia Tech 243 2003 - @Winston-Salem, 1. NC State 27 2. Florida State 66 3. Virginia 83 4. Clemson 130 5. Wake Forest 139 6. Georgia Tech 156 7. Maryland 161	2008 - @Chapel Hill, N.C. 1. Virginia 40 2. NC State 56 3. Virginia Tech 75 4. Florida State 80 5. Duke 127 6. Maryland 199 7. Boston College 199 8. North Carolina 209 9. Clemson 212 10. Georgia Tech 239 11. Wake Forest 342 12. Miami 372 2009 - @Cary, N.C. 1. NC State 56 2. Virginia 71 3. Florida State 72	3. Notre Dame 105 4. Virginia 108 5. Virginia Tech 120 6. Duke 137 7. Florida State 145 8. NC State 154 9. Georgia Tech 256 10. Wake Forest 274 11. Clemson 341 12. Pitt 366 13. Miami 409 2014 - @Charlottesville, Va. 1. Syracuse 32 2. NC State 90 3. North Carolina 95 4. Virginia 121 5. Florida State 158 6. Virginia Tech 163	10. Pitt 285 11. North Carolina 315 12. Clemson 345 13. Miami 370 14. Boston College 378 15. Louisville 384 2018 - @Boston, Mass. 1. Notre Dame 57 2. Syracuse 61 3. NC State 85 4. Virginia 128 5. Wake Forest 154 6. Virginia Tech 183 7. Florida State 186 8. Duke 205 9. North Carolina 232 10. Louisville 245 11. Georgia Tech 250
1. NC State 18 2. Wake Forest 67 3. North Carolina 121 4. Virginia 133 5. Duke 148 6. Clemson 152 7. Georgia Tech 161 8. Maryland 161 9. Florida State 230 1996 - @College Park, Md. 1. NC State 30 2. Wake Forest 40 3. North Carolina 82 4. Duke 114 5. Clemson 127 6. Virginia 143 7. Florida State 217 8. Georgia Tech 222	1. NC State 17 2. Duke 69 3. Virginia 95 4. Clemson 103 5. Florida State 123 6. Wake Forest 148 7. North Carolina 187 8. Maryland 219 9. Georgia Tech 243 2003 - @Winston-Salem, 1. NC State 27 2. Florida State 66 3. Virginia 83 4. Clemson 130 5. Wake Forest 139 6. Georgia Tech 156 7. Maryland 161 8. North Carolina 183	2008 - @Chapel Hill, N.C. 1. Virginia 40 2. NC State 56 3. Virginia Tech 75 4. Florida State 80 5. Duke 127 6. Maryland 199 7. Boston College 199 8. North Carolina 209 9. Clemson 212 10. Georgia Tech 239 11. Wake Forest 342 12. Miami 372 2009 - @Cary, N.C. 1. NC State 56 2. Virginia 71 3. Florida State 72 4. Duke 74	3. Notre Dame 105 4. Virginia 108 5. Virginia Tech 120 6. Duke 137 7. Florida State 145 8. NC State 154 9. Georgia Tech 256 10. Wake Forest 274 11. Clemson 341 12. Pitt 366 13. Miami 409 2014 - @Charlottesville, Va. 1. Syracuse 32 2. NC State 90 3. North Carolina 95 4. Virginia 121 5. Florida State 158 6. Virginia Tech 163 7. Notre Dame 189	10. Pitt 285 11. North Carolina 315 12. Clemson 345 13. Miami 370 14. Boston College 378 15. Louisville 384 2018 - @Boston, Mass. 1. Notre Dame 57 2. Syracuse 61 3. NC State 85 4. Virginia 128 5. Wake Forest 154 6. Virginia Tech 183 7. Florida State 186 8. Duke 205 9. North Carolina 232 10. Louisville 245 11. Georgia Tech 250 12. Boston College 353
1. NC State 18 2. Wake Forest 67 3. North Carolina 121 4. Virginia 133 5. Duke 148 6. Clemson 152 7. Georgia Tech 161 8. Maryland 161 9. Florida State 230 1996 - @College Park, Md. 1. NC State 30 2. Wake Forest 40 3. North Carolina 82 4. Duke 114 5. Clemson 127 6. Virginia 143 7. Florida State 217	1. NC State 17 2. Duke 69 3. Virginia 95 4. Clemson 103 5. Florida State 123 6. Wake Forest 148 7. North Carolina 187 8. Maryland 219 9. Georgia Tech 243 2003 - @Winston-Salem, 1. NC State 27 2. Florida State 66 3. Virginia 83 4. Clemson 130 5. Wake Forest 139 6. Georgia Tech 156 7. Maryland 161	2008 - @Chapel Hill, N.C. 1. Virginia 40 2. NC State 56 3. Virginia Tech 75 4. Florida State 80 5. Duke 127 6. Maryland 199 7. Boston College 199 8. North Carolina 209 9. Clemson 212 10. Georgia Tech 239 11. Wake Forest 342 12. Miami 372 2009 - @Cary, N.C. 1. NC State 56 2. Virginia 71 3. Florida State 72 4. Duke 74 5. Virginia Tech 122	3. Notre Dame 105 4. Virginia 108 5. Virginia Tech 120 6. Duke 137 7. Florida State 145 8. NC State 154 9. Georgia Tech 256 10. Wake Forest 274 11. Clemson 341 12. Pitt 366 13. Miami 409 2014 - @Charlottesville, Va. 1. Syracuse 32 2. NC State 90 3. North Carolina 95 4. Virginia 121 5. Florida State 158 6. Virginia Tech 163 7. Notre Dame 189 8. Louisville 191	10. Pitt 285 11. North Carolina 315 12. Clemson 345 13. Miami 370 14. Boston College 378 15. Louisville 384 2018 - @Boston, Mass. 1. Notre Dame 57 2. Syracuse 61 3. NC State 85 4. Virginia 128 5. Wake Forest 154 6. Virginia Tech 183 7. Florida State 186 8. Duke 205 9. North Carolina 232 10. Louisville 245 11. Georgia Tech 250 12. Boston College 353 13. Pitt 358
1. NC State 18 2. Wake Forest 67 3. North Carolina 121 4. Virginia 133 5. Duke 148 6. Clemson 152 7. Georgia Tech 161 8. Maryland 161 9. Florida State 230 1996 - @College Park, Md. 1. NC State 30 2. Wake Forest 40 3. North Carolina 82 4. Duke 114 5. Clemson 127 6. Virginia 143 7. Florida State 217 8. Georgia Tech 222	1. NC State 17 2. Duke 69 3. Virginia 95 4. Clemson 103 5. Florida State 123 6. Wake Forest 148 7. North Carolina 187 8. Maryland 219 9. Georgia Tech 243 2003 - @Winston-Salem, 1. NC State 27 2. Florida State 66 3. Virginia 83 4. Clemson 130 5. Wake Forest 139 6. Georgia Tech 156 7. Maryland 161 8. North Carolina 183	2008 - @Chapel Hill, N.C. 1. Virginia 40 2. NC State 56 3. Virginia Tech 75 4. Florida State 80 5. Duke 127 6. Maryland 199 7. Boston College 199 8. North Carolina 209 9. Clemson 212 10. Georgia Tech 239 11. Wake Forest 342 12. Miami 372 2009 - @Cary, N.C. 1. NC State 56 2. Virginia 71 3. Florida State 72 4. Duke 74	3. Notre Dame 105 4. Virginia 108 5. Virginia Tech 120 6. Duke 137 7. Florida State 145 8. NC State 154 9. Georgia Tech 256 10. Wake Forest 274 11. Clemson 341 12. Pitt 366 13. Miami 409 2014 - @Charlottesville, Va. 1. Syracuse 32 2. NC State 90 3. North Carolina 95 4. Virginia 121 5. Florida State 158 6. Virginia Tech 163 7. Notre Dame 189 8. Louisville 191	10. Pitt 285 11. North Carolina 315 12. Clemson 345 13. Miami 370 14. Boston College 378 15. Louisville 384 2018 - @Boston, Mass. 1. Notre Dame 57 2. Syracuse 61 3. NC State 85 4. Virginia 128 5. Wake Forest 154 6. Virginia Tech 183 7. Florida State 186 8. Duke 205 9. North Carolina 232 10. Louisville 245 11. Georgia Tech 250 12. Boston College 353 13. Pitt 358
1. NC State 18 2. Wake Forest 67 3. North Carolina 121 4. Virginia 133 5. Duke 148 6. Clemson 152 7. Georgia Tech 161 8. Maryland 161 9. Florida State 230 1996 - @College Park, Md. 1. NC State 30 2. Wake Forest 40 3. North Carolina 82 4. Duke 114 5. Clemson 127 6. Virginia 143 7. Florida State 217 8. Georgia Tech 222 9. Maryland 231	1. NC State 17 2. Duke 69 3. Virginia 95 4. Clemson 103 5. Florida State 123 6. Wake Forest 148 7. North Carolina 187 8. Maryland 219 9. Georgia Tech 243 2003 - @Winston-Salem, 1. NC State 27 2. Florida State 66 3. Virginia 83 4. Clemson 130 5. Wake Forest 139 6. Georgia Tech 156 7. Maryland 161 8. North Carolina 183 9. Duke 206	2008 - @Chapel Hill, N.C. 1. Virginia 40 2. NC State 56 3. Virginia Tech 75 4. Florida State 80 5. Duke 127 6. Maryland 199 7. Boston College 199 8. North Carolina 209 9. Clemson 212 10. Georgia Tech 239 11. Wake Forest 342 12. Miami 372 2009 - @Cary, N.C. 1. NC State 56 2. Virginia 71 3. Florida State 72 4. Duke 74 5. Virginia Tech 122 6. North Carolina 138	3. Notre Dame 105 4. Virginia 108 5. Virginia Tech 120 6. Duke 137 7. Florida State 145 8. NC State 154 9. Georgia Tech 256 10. Wake Forest 274 11. Clemson 341 12. Pitt 366 13. Miami 409 2014 - @Charlottesville, Va. 1. Syracuse 32 2. NC State 90 3. North Carolina 95 4. Virginia 121 5. Florida State 158 6. Virginia Tech 163 7. Notre Dame 189 8. Louisville 191 9. Clemson 245	10. Pitt 285 11. North Carolina 315 12. Clemson 345 13. Miami 370 14. Boston College 378 15. Louisville 384 2018 - @Boston, Mass. 1. Notre Dame 57 2. Syracuse 61 3. NC State 85 4. Virginia 128 5. Wake Forest 154 6. Virginia Tech 183 7. Florida State 186 8. Duke 205 9. North Carolina 232 10. Louisville 245 11. Georgia Tech 250 12. Boston College 353 13. Pitt 358 14. Clemson 395
1. NC State 18 2. Wake Forest 67 3. North Carolina 121 4. Virginia 133 5. Duke 148 6. Clemson 152 7. Georgia Tech 161 8. Maryland 161 9. Florida State 230 1996 - @College Park, Md. 1. NC State 30 2. Wake Forest 40 3. North Carolina 82 4. Duke 114 5. Clemson 127 6. Virginia 143 7. Florida State 217 8. Georgia Tech 222 9. Maryland 231 1997 - @Tallahassee, Fla.	1. NC State 17 2. Duke 69 3. Virginia 95 4. Clemson 103 5. Florida State 123 6. Wake Forest 148 7. North Carolina 187 8. Maryland 219 9. Georgia Tech 243 2003 - @Winston-Salem, 1. NC State 27 2. Florida State 66 3. Virginia 83 4. Clemson 130 5. Wake Forest 139 6. Georgia Tech 156 7. Maryland 161 8. North Carolina 183 9. Duke 206	2008 - @Chapel Hill, N.C. 1. Virginia 40 2. NC State 56 3. Virginia Tech 75 4. Florida State 80 5. Duke 127 6. Maryland 199 7. Boston College 199 8. North Carolina 209 9. Clemson 212 10. Georgia Tech 239 11. Wake Forest 342 12. Miami 372 2009 - @Cary, N.C. 1. NC State 56 2. Virginia 71 3. Florida State 72 4. Duke 74 5. Virginia Tech 122 6. North Carolina 138 7. Maryland 219	3. Notre Dame 105 4. Virginia 108 5. Virginia Tech 120 6. Duke 137 7. Florida State 145 8. NC State 154 9. Georgia Tech 256 10. Wake Forest 274 11. Clemson 341 12. Pitt 366 13. Miami 409 2014 - @Charlottesville, Va. 1. Syracuse 32 2. NC State 90 3. North Carolina 95 4. Virginia 121 5. Florida State 158 6. Virginia Tech 163 7. Notre Dame 189 8. Louisville 191 9. Clemson 245 10. Georgia Tech 277	10. Pitt 285 11. North Carolina 315 12. Clemson 345 13. Miami 370 14. Boston College 378 15. Louisville 384 2018 - @Boston, Mass. 1. Notre Dame 57 2. Syracuse 61 3. NC State 85 4. Virginia 128 5. Wake Forest 154 6. Virginia Tech 183 7. Florida State 186 8. Duke 205 9. North Carolina 232 10. Louisville 245 11. Georgia Tech 250 12. Boston College 353 13. Pitt 358
1. NC State 18 2. Wake Forest 67 3. North Carolina 121 4. Virginia 133 5. Duke 148 6. Clemson 152 7. Georgia Tech 161 8. Maryland 161 9. Florida State 230 1996 - @College Park, Md. 1. NC State 30 2. Wake Forest 40 3. North Carolina 82 4. Duke 114 5. Clemson 127 6. Virginia 143 7. Florida State 217 8. Georgia Tech 222 9. Maryland 231	1. NC State 17 2. Duke 69 3. Virginia 95 4. Clemson 103 5. Florida State 123 6. Wake Forest 148 7. North Carolina 187 8. Maryland 219 9. Georgia Tech 243 2003 - @Winston-Salem, 1. NC State 27 2. Florida State 66 3. Virginia 83 4. Clemson 130 5. Wake Forest 139 6. Georgia Tech 156 7. Maryland 161 8. North Carolina 183 9. Duke 206	2008 - @Chapel Hill, N.C. 1. Virginia 40 2. NC State 56 3. Virginia Tech 75 4. Florida State 80 5. Duke 127 6. Maryland 199 7. Boston College 199 8. North Carolina 209 9. Clemson 212 10. Georgia Tech 239 11. Wake Forest 342 12. Miami 372 2009 - @Cary, N.C. 1. NC State 56 2. Virginia 71 3. Florida State 72 4. Duke 74 5. Virginia Tech 122 6. North Carolina 138 7. Maryland 219 8. Georgia Tech 239	3. Notre Dame 105 4. Virginia 108 5. Virginia Tech 120 6. Duke 137 7. Florida State 145 8. NC State 154 9. Georgia Tech 256 10. Wake Forest 274 11. Clemson 341 12. Pitt 366 13. Miami 409 2014 - @Charlottesville, Va. 1. Syracuse 32 2. NC State 90 3. North Carolina 95 4. Virginia 121 5. Florida State 158 6. Virginia Tech 163 7. Notre Dame 189 8. Louisville 191 9. Clemson 245	10. Pitt 285 11. North Carolina 315 12. Clemson 345 13. Miami 370 14. Boston College 378 15. Louisville 384 2018 - @Boston, Mass. 1. Notre Dame 57 2. Syracuse 61 3. NC State 85 4. Virginia 128 5. Wake Forest 154 6. Virginia Tech 183 7. Florida State 186 8. Duke 205 9. North Carolina 232 10. Louisville 245 11. Georgia Tech 250 12. Boston College 353 13. Pitt 358 14. Clemson 395
1. NC State 18 2. Wake Forest 67 3. North Carolina 121 4. Virginia 133 5. Duke 148 6. Clemson 152 7. Georgia Tech 161 8. Maryland 161 9. Florida State 230 1996 - @College Park, Md. 1. NC State 30 2. Wake Forest 40 3. North Carolina 82 4. Duke 114 5. Clemson 127 6. Virginia 143 7. Florida State 217 8. Georgia Tech 222 9. Maryland 231 1997 - @Tallahassee, Fla. 1. NC State 24	1. NC State 17 2. Duke 69 3. Virginia 95 4. Clemson 103 5. Florida State 123 6. Wake Forest 148 7. North Carolina 187 8. Maryland 219 9. Georgia Tech 243 2003 - @Winston-Salem, 1. NC State 27 2. Florida State 66 3. Virginia 83 4. Clemson 130 5. Wake Forest 139 6. Georgia Tech 156 7. Maryland 161 8. North Carolina 183 9. Duke 206 2004 - @College Park, I 1. NC State 47	2008 - @Chapel Hill, N.C. 1. Virginia 40 2. NC State 56 3. Virginia Tech 75 4. Florida State 80 5. Duke 127 6. Maryland 199 7. Boston College 199 8. North Carolina 209 9. Clemson 212 10. Georgia Tech 239 11. Wake Forest 342 12. Miami 372 2009 - @Cary, N.C. 1. NC State 56 2. Virginia 71 3. Florida State 72 4. Duke 74 5. Virginia Tech 122 6. North Carolina 138 7. Maryland 219 8. Georgia Tech 239	3. Notre Dame 105 4. Virginia 108 5. Virginia Tech 120 6. Duke 137 7. Florida State 145 8. NC State 154 9. Georgia Tech 256 10. Wake Forest 274 11. Clemson 341 12. Pitt 366 13. Miami 409 2014 - @Charlottesville, Va. 1. Syracuse 32 2. NC State 90 3. North Carolina 95 4. Virginia 121 5. Florida State 158 6. Virginia Tech 163 7. Notre Dame 189 8. Louisville 191 9. Clemson 245 10. Georgia Tech 277 11. Wake Forest 291	10. Pitt 285 11. North Carolina 315 12. Clemson 345 13. Miami 370 14. Boston College 378 15. Louisville 384 2018 - @Boston, Mass. 1. Notre Dame 57 2. Syracuse 61 3. NC State 85 4. Virginia 128 5. Wake Forest 154 6. Virginia Tech 183 7. Florida State 186 8. Duke 205 9. North Carolina 232 10. Louisville 245 11. Georgia Tech 250 12. Boston College 353 13. Pitt 358 14. Clemson 395 15. Miami 491
1. NC State 18 2. Wake Forest 67 3. North Carolina 121 4. Virginia 133 5. Duke 148 6. Clemson 152 7. Georgia Tech 161 8. Maryland 161 9. Florida State 230 1996 - @College Park, Md. 1. NC State 30 2. Wake Forest 40 3. North Carolina 82 4. Duke 114 5. Clemson 127 6. Virginia 143 7. Florida State 217 8. Georgia Tech 222 9. Maryland 231 1997 - @Tallahassee, Fla. 1. NC State 24 2. Wake Forest 73	1. NC State 17 2. Duke 69 3. Virginia 95 4. Clemson 103 5. Florida State 123 6. Wake Forest 148 7. North Carolina 187 8. Maryland 219 9. Georgia Tech 243 2003 - @Winston-Salem, 1. NC State 27 2. Florida State 66 3. Virginia 83 4. Clemson 130 5. Wake Forest 139 6. Georgia Tech 156 7. Maryland 161 8. North Carolina 183 9. Duke 206 2004 - @College Park, 1 1. NC State 47 2. Florida State 48	2008 - @Chapel Hill, N.C. 1. Virginia 40 2. NC State 56 3. Virginia Tech 75 4. Florida State 80 5. Duke 127 6. Maryland 199 7. Boston College 199 8. North Carolina 209 9. Clemson 212 10. Georgia Tech 239 11. Wake Forest 342 12. Miami 372 2009 - @Cary, N.C. 1. NC State 56 2. Virginia 71 3. Florida State 72 4. Duke 74 5. Virginia Tech 122 6. North Carolina 138 7. Maryland 219 8. Georgia Tech 239 9. Wake Forest 281	3. Notre Dame 105 4. Virginia 108 5. Virginia Tech 120 6. Duke 137 7. Florida State 145 8. NC State 154 9. Georgia Tech 256 10. Wake Forest 274 11. Clemson 341 12. Pitt 366 13. Miami 409 2014 - @Charlottesville, Va. 1. Syracuse 32 2. NC State 90 3. North Carolina 95 4. Virginia 121 5. Florida State 158 6. Virginia Tech 163 7. Notre Dame 189 8. Louisville 191 9. Clemson 245 10. Georgia Tech 277 11. Wake Forest 291 12. Duke 296	10. Pitt 285 11. North Carolina 315 12. Clemson 345 13. Miami 370 14. Boston College 378 15. Louisville 384 2018 - @Boston, Mass. 1. Notre Dame 57 2. Syracuse 61 3. NC State 85 4. Virginia 128 5. Wake Forest 154 6. Virginia Fech 183 7. Florida State 186 8. Duke 205 9. North Carolina 232 10. Louisville 245 11. Georgia Tech 250 12. Boston College 353 13. Pitt 358 14. Clemson 395 15. Miami 491
1. NC State 18 2. Wake Forest 67 3. North Carolina 121 4. Virginia 133 5. Duke 148 6. Clemson 152 7. Georgia Tech 161 8. Maryland 161 9. Florida State 230 1996 - @College Park, Md. 1. NC State 30 2. Wake Forest 40 3. North Carolina 82 4. Duke 114 5. Clemson 127 6. Virginia 143 7. Florida State 217 8. Georgia Tech 222 9. Maryland 231 1997 - @Tallahassee, Fla. 1. NC State 24 2. Wake Forest 73 3. Clemson 75	1. NC State 17 2. Duke 69 3. Virginia 95 4. Clemson 103 5. Florida State 123 6. Wake Forest 148 7. North Carolina 187 8. Maryland 219 9. Georgia Tech 243 2003 - @Winston-Salem, 1. NC State 27 2. Florida State 66 3. Virginia 83 4. Clemson 130 5. Wake Forest 139 6. Georgia Tech 156 7. Maryland 161 8. North Carolina 183 9. Duke 206 2004 - @College Park, 1 1. NC State 47 2. Florida State 48 3. Virginia 85	2008 - @Chapel Hill, N.C. 1. Virginia 40 2. NC State 56 3. Virginia Tech 75 4. Florida State 80 5. Duke 127 6. Maryland 199 7. Boston College 199 8. North Carolina 209 9. Clemson 212 10. Georgia Tech 239 11. Wake Forest 342 12. Miami 372 2009 - @Cary, N.C. 1. NC State 56 2. Virginia 71 3. Florida State 72 4. Duke 74 5. Virginia Tech 122 6. North Carolina 138 7. Maryland 219 8. Georgia Tech 239 9. Wake Forest 281 10. Boston College 287	3. Notre Dame 105 4. Virginia 108 5. Virginia Tech 120 6. Duke 137 7. Florida State 145 8. NC State 154 9. Georgia Tech 256 10. Wake Forest 274 11. Clemson 341 12. Pitt 366 13. Miami 409 2014 - @Charlottesville, Va. 1. Syracuse 32 2. NC State 90 3. North Carolina 95 4. Virginia 121 5. Florida State 158 6. Virginia Tech 163 7. Notre Dame 189 8. Louisville 191 9. Clemson 245 10. Georgia Tech 277 11. Wake Forest 291 12. Duke 296 13. Pitt 353	10. Pitt 285 11. North Carolina 315 12. Clemson 345 13. Miami 370 14. Boston College 378 15. Louisville 384 2018 - @Boston, Mass. 1. Notre Dame 57 2. Syracuse 61 3. NC State 85 4. Virginia 128 5. Wake Forest 154 6. Virginia Tech 183 7. Florida State 186 8. Duke 205 9. North Carolina 232 10. Louisville 245 11. Georgia Tech 250 12. Boston College 353 13. Pitt 358 14. Clemson 395 15. Miami 491
1. NC State 18 2. Wake Forest 67 3. North Carolina 121 4. Virginia 133 5. Duke 148 6. Clemson 152 7. Georgia Tech 161 8. Maryland 161 9. Florida State 230 1996 - @College Park, Md. 1. NC State 30 2. Wake Forest 40 3. North Carolina 82 4. Duke 114 5. Clemson 127 6. Virginia 143 7. Florida State 217 8. Georgia Tech 222 9. Maryland 231 1997 - @Tallahassee, Fla. 1. NC State 24 2. Wake Forest 73	1. NC State 17 2. Duke 69 3. Virginia 95 4. Clemson 103 5. Florida State 123 6. Wake Forest 148 7. North Carolina 187 8. Maryland 219 9. Georgia Tech 243 2003 - @Winston-Salem, 1. NC State 27 2. Florida State 66 3. Virginia 83 4. Clemson 130 5. Wake Forest 139 6. Georgia Tech 156 7. Maryland 161 8. North Carolina 183 9. Duke 206 2004 - @College Park, 1 1. NC State 47 2. Florida State 48	2008 - @Chapel Hill, N.C. 1. Virginia 40 2. NC State 56 3. Virginia Tech 75 4. Florida State 80 5. Duke 127 6. Maryland 199 7. Boston College 199 8. North Carolina 209 9. Clemson 212 10. Georgia Tech 239 11. Wake Forest 342 12. Miami 372 2009 - @Cary, N.C. 1. NC State 56 2. Virginia 71 3. Florida State 72 4. Duke 74 5. Virginia Tech 122 6. North Carolina 138 7. Maryland 219 8. Georgia Tech 239 9. Wake Forest 281 10. Boston College 287 11. Clemson 293	3. Notre Dame 105 4. Virginia 108 5. Virginia Tech 120 6. Duke 137 7. Florida State 145 8. NC State 154 9. Georgia Tech 256 10. Wake Forest 274 11. Clemson 341 12. Pitt 366 13. Miami 409 2014 - @Charlottesville, Va. 1. Syracuse 32 2. NC State 90 3. North Carolina 95 4. Virginia 121 5. Florida State 158 6. Virginia Tech 163 7. Notre Dame 189 8. Louisville 191 9. Clemson 245 10. Georgia Tech 277 11. Wake Forest 291 12. Duke 296 13. Pitt 353	10. Pitt 285 11. North Carolina 315 12. Clemson 345 13. Miami 370 14. Boston College 378 15. Louisville 384 2018 - @Boston, Mass. 1. Notre Dame 57 2. Syracuse 61 3. NC State 85 4. Virginia 128 5. Wake Forest 154 6. Virginia Fech 183 7. Florida State 186 8. Duke 205 9. North Carolina 232 10. Louisville 245 11. Georgia Tech 250 12. Boston College 353 13. Pitt 358 14. Clemson 395 15. Miami 491
1. NC State 18 2. Wake Forest 67 3. North Carolina 121 4. Virginia 133 5. Duke 148 6. Clemson 152 7. Georgia Tech 161 8. Maryland 161 9. Florida State 230 1996 - @College Park, Md. 1. NC State 30 2. Wake Forest 40 3. North Carolina 82 4. Duke 114 5. Clemson 127 6. Virginia 143 7. Florida State 217 8. Georgia Tech 222 9. Maryland 231 1997 - @Tallahassee, Fla. 1. NC State 24 2. Wake Forest 73 3. Clemson 75 4. North Carolina 86	1. NC State 17 2. Duke 69 3. Virginia 95 4. Clemson 103 5. Florida State 123 6. Wake Forest 148 7. North Carolina 187 8. Maryland 219 9. Georgia Tech 243 2003 - @Winston-Salem, 1. NC State 27 2. Florida State 66 3. Virginia 83 4. Clemson 130 5. Wake Forest 139 6. Georgia Tech 156 7. Maryland 161 8. North Carolina 183 9. Duke 206 2004 - @College Park, 1 1. NC State 47 2. Florida State 48 3. Virginia 85 4. Clemson 87	2008 - @Chapel Hill, N.C. 1. Virginia 40 2. NC State 56 3. Virginia Tech 75 4. Florida State 80 5. Duke 127 6. Maryland 199 7. Boston College 199 8. North Carolina 209 9. Clemson 212 10. Georgia Tech 239 11. Wake Forest 342 12. Miami 372 2009 - @Cary, N.C. 1. NC State 56 2. Virginia 71 3. Florida State 72 4. Duke 74 5. Virginia Tech 122 6. North Carolina 138 7. Maryland 219 8. Georgia Tech 239 9. Wake Forest 281 10. Boston College 287 11. Clemson 293	3. Notre Dame 105 4. Virginia 108 5. Virginia Tech 120 6. Duke 137 7. Florida State 145 8. NC State 154 9. Georgia Tech 256 10. Wake Forest 274 11. Clemson 341 12. Pitt 366 13. Miami 409 2014 - @Charlottesville, Va. 1. Syracuse 32 2. NC State 90 3. North Carolina 95 4. Virginia 121 5. Florida State 158 6. Virginia Tech 163 7. Notre Dame 189 8. Louisville 191 9. Clemson 245 10. Georgia Tech 277 11. Wake Forest 291 12. Duke 296 13. Pitt 353 14. Boston College 435	10. Pitt 285 11. North Carolina 315 12. Clemson 345 13. Miami 370 14. Boston College 378 15. Louisville 384 2018 - @Boston, Mass. 1. Notre Dame 57 2. Syracuse 61 3. NC State 85 4. Virginia 128 5. Wake Forest 154 6. Virginia Fech 183 7. Florida State 186 8. Duke 205 9. North Carolina 232 10. Louisville 245 11. Georgia Tech 250 12. Boston College 353 13. Pitt 358 14. Clemson 395 15. Miami 491
1. NC State 18 2. Wake Forest 67 3. North Carolina 121 4. Virginia 133 5. Duke 148 6. Clemson 152 7. Georgia Tech 161 8. Maryland 161 9. Florida State 230 1996 - @College Park, Md. 1. NC State 30 2. Wake Forest 40 3. North Carolina 82 4. Duke 114 5. Clemson 127 6. Virginia 143 7. Florida State 217 8. Georgia Tech 222 9. Maryland 231 1997 - @Tallahassee, Fla. 1. NC State 24 2. Wake Forest 73 3. Clemson 75 4. North Carolina 86 5. Duke 117	1. NC State 17 2. Duke 69 3. Virginia 95 4. Clemson 103 5. Florida State 123 6. Wake Forest 148 7. North Carolina 187 8. Maryland 219 9. Georgia Tech 243 2003 - @Winston-Salem, 1. NC State 27 2. Florida State 66 3. Virginia 83 4. Clemson 130 5. Wake Forest 139 6. Georgia Tech 156 7. Maryland 161 8. North Carolina 183 9. Duke 206 2004 - @College Park, I 1. NC State 47 2. Florida State 48 3. Virginia 85 4. Clemson 87 5. Duke 99	2008 - @Chapel Hill, N.C. 1. Virginia 40 2. NC State 56 3. Virginia Tech 75 4. Florida State 80 5. Duke 127 6. Maryland 199 7. Boston College 199 8. North Carolina 209 9. Clemson 212 10. Georgia Tech 239 11. Wake Forest 342 12. Miami 372 2009 - @Cary, N.C. 1. NC State 56 2. Virginia 71 3. Florida State 72 4. Duke 74 5. Virginia Tech 122 6. North Carolina 138 7. Maryland 219 8. Georgia Tech 239 9. Wake Forest 281 10. Boston College 287	3. Notre Dame 105 4. Virginia 108 5. Virginia Tech 120 6. Duke 137 7. Florida State 145 8. NC State 154 9. Georgia Tech 256 10. Wake Forest 274 11. Clemson 341 12. Pitt 366 13. Miami 409 2014 - @Charlottesville, Va. 1. Syracuse 32 2. NC State 90 3. North Carolina 95 4. Virginia 121 5. Florida State 158 6. Virginia Tech 163 7. Notre Dame 189 8. Louisville 191 9. Clemson 245 10. Georgia Tech 277 11. Wake Forest 291 12. Duke 296 13. Pitt 353	10. Pitt 285 11. North Carolina 315 12. Clemson 345 13. Miami 370 14. Boston College 378 15. Louisville 384 2018 - @Boston, Mass. 1. Notre Dame 57 2. Syracuse 61 3. NC State 85 4. Virginia 128 5. Wake Forest 154 6. Virginia Fech 183 7. Florida State 186 8. Duke 205 9. North Carolina 232 10. Louisville 245 11. Georgia Tech 250 12. Boston College 353 13. Pitt 358 14. Clemson 395 15. Miami 491
1. NC State 18 2. Wake Forest 67 3. North Carolina 121 4. Virginia 133 5. Duke 148 6. Clemson 152 7. Georgia Tech 161 8. Maryland 161 9. Florida State 230 1996 - @College Park, Md. 1. NC State 30 2. Wake Forest 40 3. North Carolina 82 4. Duke 114 5. Clemson 127 6. Virginia 143 7. Florida State 217 8. Georgia Tech 222 9. Maryland 231 1997 - @Tallahassee, Fla. 1. NC State 24 2. Wake Forest 73 3. Clemson 75 4. North Carolina 86	1. NC State 17 2. Duke 69 3. Virginia 95 4. Clemson 103 5. Florida State 123 6. Wake Forest 148 7. North Carolina 187 8. Maryland 219 9. Georgia Tech 243 2003 - @Winston-Salem, 1. NC State 27 2. Florida State 66 3. Virginia 83 4. Clemson 130 5. Wake Forest 139 6. Georgia Tech 156 7. Maryland 161 8. North Carolina 183 9. Duke 206 2004 - @College Park, I 1. NC State 47 2. Florida State 48 3. Virginia 85 4. Clemson 87 5. Duke 99 6. Wake Forest 172	2008 - @Chapel Hill, N.C. 1. Virginia 40 2. NC State 56 3. Virginia Tech 75 4. Florida State 80 5. Duke 127 6. Maryland 199 7. Boston College 199 8. North Carolina 209 9. Clemson 212 10. Georgia Tech 239 11. Wake Forest 342 12. Miami 372 2009 - @Cary, N.C. 1. NC State 56 2. Virginia 71 3. Florida State 72 4. Duke 74 5. Virginia Tech 122 6. North Carolina 138 7. Maryland 219 8. Georgia Tech 239 9. Wake Forest 281 10. Boston College 287 11. Clemson 293	3. Notre Dame 105 4. Virginia 108 5. Virginia Tech 120 6. Duke 137 7. Florida State 145 8. NC State 154 9. Georgia Tech 256 10. Wake Forest 274 11. Clemson 341 12. Pitt 366 13. Miami 409 2014 - @Charlottesville, Va. 1. Syracuse 32 2. NC State 90 3. North Carolina 95 4. Virginia 121 5. Florida State 158 6. Virginia Tech 163 7. Notre Dame 189 8. Louisville 191 9. Clemson 245 10. Georgia Tech 277 11. Wake Forest 291 12. Duke 296 13. Pitt 353 14. Boston College 435	10. Pitt 285 11. North Carolina 315 12. Clemson 345 13. Miami 370 14. Boston College 378 15. Louisville 384 2018 - @Boston, Mass. 1. Notre Dame 57 2. Syracuse 61 3. NC State 85 4. Virginia 128 5. Wake Forest 154 6. Virginia Fech 183 7. Florida State 186 8. Duke 205 9. North Carolina 232 10. Louisville 245 11. Georgia Tech 250 12. Boston College 353 13. Pitt 358 14. Clemson 395 15. Miami 491
1. NC State 18 2. Wake Forest 67 3. North Carolina 121 4. Virginia 133 5. Duke 148 6. Clemson 152 7. Georgia Tech 161 8. Maryland 161 9. Florida State 230 1996 - @College Park, Md. 1. NC State 30 2. Wake Forest 40 3. North Carolina 82 4. Duke 114 5. Clemson 127 6. Virginia 143 7. Florida State 217 8. Georgia Tech 222 9. Maryland 231 1997 - @Tallahassee, Fla. 1. NC State 24 2. Wake Forest 73 3. Clemson 75 4. North Carolina 86 5. Duke 117 6. Virginia 184	1. NC State 17 2. Duke 69 3. Virginia 95 4. Clemson 103 5. Florida State 123 6. Wake Forest 148 7. North Carolina 187 8. Maryland 219 9. Georgia Tech 243 2003 - @Winston-Salem, 1. NC State 27 2. Florida State 66 3. Virginia 83 4. Clemson 130 5. Wake Forest 139 6. Georgia Tech 156 7. Maryland 161 8. North Carolina 183 9. Duke 206 2004 - @College Park, I 1. NC State 47 2. Florida State 48 3. Virginia 85 4. Clemson 87 5. Duke 99 6. Wake Forest 172	2008 - @Chapel Hill, N.C. 1. Virginia 40 2. NC State 56 3. Virginia Tech 75 4. Florida State 80 5. Duke 127 6. Maryland 199 7. Boston College 199 8. North Carolina 209 9. Clemson 212 10. Georgia Tech 239 11. Wake Forest 342 12. Miami 372 2009 - @Cary, N.C. 1. NC State 56 2. Virginia 71 3. Florida State 72 4. Duke 74 5. Virginia Tech 122 6. North Carolina 138 7. Maryland 219 8. Georgia Tech 239 9. Wake Forest 281 10. Boston College 287 11. Clemson 293	3. Notre Dame 105 4. Virginia 108 5. Virginia Tech 120 6. Duke 137 7. Florida State 145 8. NC State 154 9. Georgia Tech 256 10. Wake Forest 274 11. Clemson 341 12. Pitt 366 13. Miami 409 2014 - @Charlottesville, Va. 1. Syracuse 32 2. NC State 90 3. North Carolina 95 4. Virginia 121 5. Florida State 158 6. Virginia Tech 163 7. Notre Dame 189 8. Louisville 191 9. Clemson 245 10. Georgia Tech 277 11. Wake Forest 291 12. Duke 296 13. Pitt 353 14. Boston College 435	10. Pitt 285 11. North Carolina 315 12. Clemson 345 13. Miami 370 14. Boston College 378 15. Louisville 384 2018 - @Boston, Mass. 1. Notre Dame 57 2. Syracuse 61 3. NC State 85 4. Virginia 128 5. Wake Forest 154 6. Virginia Fech 183 7. Florida State 186 8. Duke 205 9. North Carolina 232 10. Louisville 245 11. Georgia Tech 250 12. Boston College 353 13. Pitt 358 14. Clemson 395 15. Miami 491
1. NC State 18 2. Wake Forest 67 3. North Carolina 121 4. Virginia 133 5. Duke 148 6. Clemson 152 7. Georgia Tech 161 8. Maryland 161 9. Florida State 230 1996 - @College Park, Md. 1. NC State 30 2. Wake Forest 40 3. North Carolina 82 4. Duke 114 5. Clemson 127 6. Virginia 143 7. Florida State 217 8. Georgia Tech 222 9. Maryland 231 1997 - @Tallahassee, Fla. 1. NC State 24 2. Wake Forest 73 3. Clemson 75 4. North Carolina 86 5. Duke 117 6. Virginia 184 7. Georgia Tech 188	1. NC State 17 2. Duke 69 3. Virginia 95 4. Clemson 103 5. Florida State 123 6. Wake Forest 148 7. North Carolina 187 8. Maryland 219 9. Georgia Tech 243 2003 - @Winston-Salem, 1. NC State 27 2. Florida State 66 3. Virginia 83 4. Clemson 130 5. Wake Forest 139 6. Georgia Tech 156 7. Maryland 161 8. North Carolina 183 9. Duke 206 2004 - @College Park, I 1. NC State 47 2. Florida State 48 3. Virginia 85 4. Clemson 87 5. Duke 99 6. Wake Forest 172 7. Maryland 198	2008 - @Chapel Hill, N.C. 1. Virginia 40 2. NC State 56 3. Virginia Tech 75 4. Florida State 80 5. Duke 127 6. Maryland 199 7. Boston College 199 8. North Carolina 209 9. Clemson 212 10. Georgia Tech 239 11. Wake Forest 342 12. Miami 372 2009 - @Cary, N.C. 1. NC State 56 2. Virginia 71 3. Florida State 72 4. Duke 74 5. Virginia Tech 122 6. North Carolina 138 7. Maryland 219 8. Georgia Tech 239 9. Wake Forest 281 10. Boston College 287 11. Clemson 293	3. Notre Dame 105 4. Virginia 108 5. Virginia Tech 120 6. Duke 137 7. Florida State 145 8. NC State 154 9. Georgia Tech 256 10. Wake Forest 274 11. Clemson 341 12. Pitt 366 13. Miami 409 2014 - @Charlottesville, Va. 1. Syracuse 32 2. NC State 90 3. North Carolina 95 4. Virginia 121 5. Florida State 158 6. Virginia Tech 163 7. Notre Dame 189 8. Louisville 191 9. Clemson 245 10. Georgia Tech 277 11. Wake Forest 291 12. Duke 296 13. Pitt 353 14. Boston College 435	10. Pitt 285 11. North Carolina 315 12. Clemson 345 13. Miami 370 14. Boston College 378 15. Louisville 384 2018 - @Boston, Mass. 1. Notre Dame 57 2. Syracuse 61 3. NC State 85 4. Virginia 128 5. Wake Forest 154 6. Virginia Fech 183 7. Florida State 186 8. Duke 205 9. North Carolina 232 10. Louisville 245 11. Georgia Tech 250 12. Boston College 353 13. Pitt 358 14. Clemson 395 15. Miami 491
1. NC State 18 2. Wake Forest 67 3. North Carolina 121 4. Virginia 133 5. Duke 148 6. Clemson 152 7. Georgia Tech 161 8. Maryland 161 9. Florida State 230 1996 - @College Park, Md. 1. NC State 30 2. Wake Forest 40 3. North Carolina 82 4. Duke 114 5. Clemson 127 6. Virginia 143 7. Florida State 217 8. Georgia Tech 222 9. Maryland 231 1997 - @Tallahassee, Fla. 1. NC State 24 2. Wake Forest 73 3. Clemson 75 4. North Carolina 86 5. Duke 117 6. Virginia 184 7. Georgia Tech 188 6. Maryland 220	1. NC State 17 2. Duke 69 3. Virginia 95 4. Clemson 103 5. Florida State 123 6. Wake Forest 148 7. North Carolina 187 8. Maryland 219 9. Georgia Tech 243 2003 - @Winston-Salem, 1. NC State 27 2. Florida State 66 3. Virginia 83 4. Clemson 130 5. Wake Forest 139 6. Georgia Tech 156 7. Maryland 161 8. North Carolina 183 9. Duke 206 2004 - @College Park, I 1. NC State 47 2. Florida State 48 3. Virginia 85 4. Clemson 87 5. Duke 99 6. Wake Forest 172 7. Maryland 198 8. Georgia Tech 227	2008 - @Chapel Hill, N.C. 1. Virginia 40 2. NC State 56 3. Virginia Tech 75 4. Florida State 80 5. Duke 127 6. Maryland 199 7. Boston College 199 8. North Carolina 209 9. Clemson 212 10. Georgia Tech 239 11. Wake Forest 342 12. Miami 372 2009 - @Cary, N.C. 1. NC State 56 2. Virginia 71 3. Florida State 72 4. Duke 74 5. Virginia Tech 122 6. North Carolina 138 7. Maryland 219 8. Georgia Tech 239 9. Wake Forest 281 10. Boston College 287 11. Clemson 293	3. Notre Dame 105 4. Virginia 108 5. Virginia Tech 120 6. Duke 137 7. Florida State 145 8. NC State 154 9. Georgia Tech 256 10. Wake Forest 274 11. Clemson 341 12. Pitt 366 13. Miami 409 2014 - @Charlottesville, Va. 1. Syracuse 32 2. NC State 90 3. North Carolina 95 4. Virginia 121 5. Florida State 158 6. Virginia Tech 163 7. Notre Dame 189 8. Louisville 191 9. Clemson 245 10. Georgia Tech 277 11. Wake Forest 291 12. Duke 296 13. Pitt 353 14. Boston College 435	10. Pitt 285 11. North Carolina 315 12. Clemson 345 13. Miami 370 14. Boston College 378 15. Louisville 384 2018 - @Boston, Mass. 1. Notre Dame 57 2. Syracuse 61 3. NC State 85 4. Virginia 128 5. Wake Forest 154 6. Virginia Tech 183 7. Florida State 186 8. Duke 205 9. North Carolina 232 10. Louisville 245 11. Georgia Tech 250 12. Boston College 353 13. Pitt 358 14. Clemson 395 15. Miami 491
1. NC State 18 2. Wake Forest 67 3. North Carolina 121 4. Virginia 133 5. Duke 148 6. Clemson 152 7. Georgia Tech 161 8. Maryland 161 9. Florida State 230 1996 - @College Park, Md. 1. NC State 30 2. Wake Forest 40 3. North Carolina 82 4. Duke 114 5. Clemson 127 6. Virginia 143 7. Florida State 217 8. Georgia Tech 222 9. Maryland 231 1997 - @Tallahassee, Fla. 1. NC State 24 2. Wake Forest 73 3. Clemson 75 4. North Carolina 86 5. Duke 117 6. Virginia 184 7. Georgia Tech 188	1. NC State 17 2. Duke 69 3. Virginia 95 4. Clemson 103 5. Florida State 123 6. Wake Forest 148 7. North Carolina 187 8. Maryland 219 9. Georgia Tech 243 2003 - @Winston-Salem, 1. NC State 27 2. Florida State 66 3. Virginia 83 4. Clemson 130 5. Wake Forest 139 6. Georgia Tech 156 7. Maryland 161 8. North Carolina 183 9. Duke 206 2004 - @College Park, I 1. NC State 47 2. Florida State 48 3. Virginia 85 4. Clemson 87 5. Duke 99 6. Wake Forest 172 7. Maryland 198	2008 - @Chapel Hill, N.C. 1. Virginia 40 2. NC State 56 3. Virginia Tech 75 4. Florida State 80 5. Duke 127 6. Maryland 199 7. Boston College 199 8. North Carolina 209 9. Clemson 212 10. Georgia Tech 239 11. Wake Forest 342 12. Miami 372 2009 - @Cary, N.C. 1. NC State 56 2. Virginia 71 3. Florida State 72 4. Duke 74 5. Virginia Tech 122 6. North Carolina 138 7. Maryland 219 8. Georgia Tech 239 9. Wake Forest 281 10. Boston College 287 11. Clemson 293	3. Notre Dame 105 4. Virginia 108 5. Virginia Tech 120 6. Duke 137 7. Florida State 145 8. NC State 154 9. Georgia Tech 256 10. Wake Forest 274 11. Clemson 341 12. Pitt 366 13. Miami 409 2014 - @Charlottesville, Va. 1. Syracuse 32 2. NC State 90 3. North Carolina 95 4. Virginia 121 5. Florida State 158 6. Virginia Tech 163 7. Notre Dame 189 8. Louisville 191 9. Clemson 245 10. Georgia Tech 277 11. Wake Forest 291 12. Duke 296 13. Pitt 353 14. Boston College 435	10. Pitt 285 11. North Carolina 315 12. Clemson 345 13. Miami 370 14. Boston College 378 15. Louisville 384 2018 - @Boston, Mass. 1. Notre Dame 57 2. Syracuse 61 3. NC State 85 4. Virginia 128 5. Wake Forest 154 6. Virginia Fech 183 7. Florida State 186 8. Duke 205 9. North Carolina 232 10. Louisville 245 11. Georgia Tech 250 12. Boston College 353 13. Pitt 358 14. Clemson 395 15. Miami 491

Men's ACC Championships & History

AII-ACC

Joep Tigchelaar Joep Tigchelaar 2002 Joep Tigchelaar 2003 Ian Hornabrook 2004 Andrew Lemoncello* Ian Hornabrook Tom Lancashire Eddie Rodriguez

2005 Andrew Lemoncello* Tom Lancashire

Sean Burris Phil Nicholls

2006 Tom Lancashire Andrew Lemoncello

2008 Steeve Gabart Matt Leeder

2009 Matt Leeder

Ciaran O'Lionaird **Daniel Roberts**

2010 David Forrester Matt Leeder Ciaran O'Lionaird Wes Rickman

Jakub Zivec

2011 Michael Fout

David Forrester Breandan O Neill Seth Proctor

2012 Breandan O Neill **David Forrester**

Jakub Zivec Matt Mizereck

2013 Bryant Blahnik

2014

Josh Gracia Tyler Udland

Jack Goodwin Zak Seddon

2015 Harry Mulenga Stanley Linton

2016 Harry Mulenga David Barney 2017 2018 Caleb Pottorff

* - ACC Individual Champion

ACC Coach of the Year

Bob Braman 2010 **Bob Braman**

ACC Freshman of the Year

Joep Tigchelaar Wes Rickman 2009 2010 Jakub Zivec 2011 AJ del Valle



Tigchelaar



Rickman







Zivec del Valle



2010 ACC Champions











Andrew Lemoncello (above) won back-to-back ACC Championship individual titles, including the 2005 crown at FSU's home Miccosukee Greenway course. He is the program's only ACC champion in cross country, but one of five Noles to earn All-ACC honors three times. From top to bottom, the other four are: Joep Tigchelaar, Tom Lancashire, Matthew Leeder and David Forrester.

Women's ACC Championships & History

19	391 - @Chapel	Hill. N.C.	1998 - @Charlott	esville. Va.	10. Georgia Tech	272	2010 - @Boston, M	ass.	2015 - @Tallahas	see. Fla.
	NC State	25	NC State	32	11. Miami	305	Florida State	52	1. Virginia	71
	Clemson	59	North Carolina	65			Virginia	75	2. NC State	75
					2005 - @Tallaha	ecoo Fla	•			
3.	Virginia	70	Wake Forest	75	I —	20	3. Duke	99	3. Notre Dame	96
4.	North Carolina	90	4. Clemson	99			Boston College	100	4. Syracuse	141
5.	Florida State	154	Virginia	114	2. NC State	91	North Carolina	123	North Carolina	150
6.	Duke	179	6. Duke	155	3. Wake Forest	104	NC State	137	Boston College	159
7.	Wake Forest	181	7. Georgia Tech	161	4. Boston College	106	7. Wake Forest	206	7. Florida State	172
8.	Maryland	205	8. Florida State	220	5. North Carolina	128	8. Virginia Tech	207	8. Virginia Tech	213
_		231		223	6. Virginia	177		208	9. Pitt	241
9.	Georgia Tech	231	9. Maryland	223	7. Florida State	196				
			1000 001			214	10. Maryland	311	10. Clemson	244
	392 - @Raleigh		1999 - @Chapel	HIII, N.C.	8. Maryland		11. Georgia Tech	315	11. Duke	275
1.	NC State	38	 North Carolina 	44	Virginia Tech	235	12. Miami	353	12. Wake Forest	290
2.	Wake Forest	41	NC State	56	10. Georgia Tech	281			13. Louisville	312
3.	Virginia	57	Virginia	77	11. Miami	323	2011 - @Clemso	n. S.C.	14. Georgia Tech	407
4.	North Carolina	57	Wake Forest	96	12. Clemson	327	Florida State	20	15. Miami	450
5.	Florida State	164	5. Duke	104			Boston College	79	13. Wildilli	400
					2006 - @Charlot	tesville Va			2016 - @Com/ N	C
6.	Clemson	165	6. Clemson	163	I -		3. Virginia	113	2016 - @Cary, N	
7.	Georgia Tech	176	7. Georgia Tech	167		59	4. NC State	113	NC State	53
8.	Duke	200	8. Florida State	214	2. Duke	88	North Carolina	118	Notre Dame	74
9.	Maryland	245	9. Maryland	259	3. Virginia	104	6. Clemson	159	Virginia Tech	153
	•				4. Florida State	118	7. Duke	161	4. Louisville	157
19	993 - @Clemso	n S.C.	2000 - @Raleig	h N.C.	Virginia Tech	123	8. Virginia Tech	180	5. Syracuse	184
	NC State	46	1. NC State	43	6. North Carolina	138	9. Maryland	258	6. Clemson	207
		64		52	7. Boston College	150	,	264	7. Pitt	
_	Virginia		2. North Carolina		8. Wake Forest	166	10. Wake Forest			207
3.	Clemson	72	Wake Forest	92			11. Georgia Tech	328	Wake Forest	207
4.	North Carolina	73	4. Duke	106	9. Georgia Tech	194	12. Miami	369	9. Florida State	213
5.	Wake Forest	118	Virginia	107	10. Maryland	217			10. Virginia	220
6.	Georgia Tech	178	6. Florida State	128	11. Clemson	343	2012 - @Blacksl	oura. Va.	11. Duke	245
7.	Florida State	195	7. Georgia Tech	143	12. Miami	384	1. Florida State	35	12. Boston College	247
8.	Duke	199	8. Clemson	253			2. Duke	67	13. North Carolina	299
				263	2007 - @Charlott	resville. Va		82		
9.	Maryland	224	9. Maryland	203	1. Florida State ~	64	3. Boston College		14. Georgia Tech	347
		_	0001 001				4. NC State	86	15. Miami	446
15	394 - @Atlanta	a, Ga.	2001 - @Clems		2. NC State	102	North Carolina	152		
1.	North Carolina	40	 NC State 	39	Boston College	106	Virginia	170	2017 - @Louisvi	lle, Ky.
2.	Wake Forest	48	North Carolina	55	4. North Carolina	118	7. Clemson	191	1. NC State	43
3.	Georgia Tech	68	3. Virginia	80	Virginia Tech	121	8. Wake Forest	222	2. Louisville	109
4.	Virginia	87	4. Georgia Tech	107	6. Duke	123	Georgia Tech	258	Virginia Tech	129
	•				7. Wake Forest	127	· ·	260		
5.	Clemson	97	5. Duke	136		160	10. Virginia Tech		4. Syracuse	134
6.	Duke	171	Wake Forest	149			11. Maryland	296	Wake Forest	166
7.	Maryland	194	7. Florida State	156	9. Maryland	236	12. Miami	350	Notre Dame	175
8.	Florida State	235	8. Maryland	263	10. Clemson	257			7. Duke	180
			9. Clemson	273	11. Georgia Tech	277	2013 - @Kerners	ville. N.C.	8. Virginia	182
19	9 95 - @Winston-9	Salem N.C.	0.0.0		12. Miami	390	Florida State	52	9. Florida State	210
	NC State	40	2002 - @Atlant	a Ca			2. Virginia	65	10. Pitt	210
					2008 - @Chape	I Hill N.C.				
2.		70	1. NC State	61		27	3. Syracuse	108	11. North Carolina	244
3.	North Carolina	108	Wake Forest	61	1. Florida State		Notre Dame	124	12. Georgia Tech	258
4.	Virginia	116	Virginia	78	2. Boston College	106	5. Duke	130	13. Boston College	348
5.	Georgia Tech	128	4. Duke	81	Wake Forest	112	Boston College	151	14. Clemson	378
6.	Clemson	135	North Carolina	88	4. Duke	124	NC State	183	15. Miami	461
7.	Duke	153	6. Florida State	134	5. Virginia	124	8. Virginia Tech	188		
8.	Maryland	212	7. Maryland	203	6. North Carolina	137	North Carolina	204	2018 - @Boston	Mass
	Florida State	220		214	7. Virginia Tech	150	10. Wake Forest	246	1. NC State	
J .	i ioriua state	220	8. Georgia Tech	284	8. Clemson	170		336	2. Notre Dame	67 68
10	OC 60-II	Daula Mal	9. Clemson	204		236	11. Clemson	330		
	996 - @College		0000 0111	0-1 ***	,		40.0 :	000	3. Syracuse	83
	NC State	38	2003 - @Winston-	Salem, N.C.	10. NC State	262	Georgia Tech	389	4. Florida State	128
2.	North Carolina	49	 North Carolina 	40	11. Georgia Tech	289	13. Pitt	399	Virginia Tech	161
3.	Virginia	98	NC State	44	12. Miami	392	14. Maryland	404	6. Duke	179
4.	•	101	Wake Forest	62			15. Miami	447	7. Georgia Tech	184
5.	Wake Forest	103	4. Duke	120	2009 - @Cary, l	N.C.	TO: WIGHT		8. Wake Forest	195
					1. Florida State	37	2014 - @Charlotte	cville Va		
6.	Georgia Tech	133	5. Florida State	135	2. Duke	71		-	9. Virginia	230
7.		199	6. Virginia	142			North Carolina	57	10. Boston College	291
8.	Maryland	218	7. Maryland	209	3. Virginia	84	2. Florida State	99	11. Clemson	294
9.	Florida State	247	Georgia Tech	229	4. NC State	109	Virginia	109	12. North Carolina	294
			9. Clemson	282	5. North Carolina	137	4. NC State	119	13. Pitt	320
19	997 - @Tallahas	see. Fla.			6. Boston College	144	5. Notre Dame	132	14. Louisville	324
	NC State	28	2004 - @College	Park Md	7. Maryland	192	6. Virginia Tech	161	15. Miami	497
					8. Wake Forest	204		162	I J. IVIIAIIII	731
2.		48	1. Duke	29	9. Clemson	221	7. Boston College		Par	0446
3.	North Carolina	70	North Carolina	56			8. Syracuse	162	~ - title vacated per N	CAA Com-
4.	Virginia	110	NC State	71	10. Virginia Tech	284	Wake Forest	233	mittee on Infractions	
5.	Duke	111	Wake Forest	94	11. Georgia Tech	312	10. Duke	276		
6.	Clemson	157	Virginia	163	12. Miami	380	11. Georgia Tech	289		
7.		161	6. Florida State	168			12. Louisville	290		
8.	Maryland	227	7. Virginia Tech	197			13. Clemson	369		
9.		247		205			14. Pitt	388		
9 .	rioriua State	241	,							
			9. Clemson	270			15. Miami	505		

Women's ACC Championships & History

AII-ACC

1995 Kirsten Birmelin 2000 Amy Pleckaitis 2001 Vicky Gill 2002 Vicky Gill 2003 Vicky Gill

2006 Susan Kuijken 2007 **Susan Kuijken*** Barbara Parker

2008 **Susan Kuijken***Pilar McShine
Linzi Snow
Lesley Van Miert
Lydia Willemse

2009 Susan Kuijken*
Pasca Cheruiyot
Jennifer Dunn
Pilar McShine
Jessica Parry

2010 Pasca Cheruiyot Pilar McShine Astrid Leutert

2011 Amanda Winslow Hannah Brooks Jessica Parry Violah Lagat Colleen Quigley Kayleigh Tyerman

2012 **Violah Lagat***Colleen Quigley
Kayleigh Tyerman
Amanda Winslow
Georgia Peel

2013 Colleen Quigley*
Hannah Walker
Linden Hall
Pippa Woolven
Carly Thomas

2014 **Colleen Quigley***Linden Hall
Pippa Woolven


2015 Carmela Cardama Baez2016 Carmela Cardama Baez

2017 Militsa Mircheva2018 Militsa MirchevaElizabeth Funderburk


* - ACC Individual Champion



2008 ACC Champions




2009 ACC Champions



2010 ACC Champions



2011 ACC Champions



2012 ACC Champions



2013 ACC Champions

ACC Awards

From left to right: Violah Lagat won the first ACC Women's Performer of the Year honor in 2012, and Colleen Quigley - the 2011 ACC Freshman of the Year - won Performer of the Year honors in 2013. Karen Harvey guided the Noles from 2007-2014 and won seven consecutive ACC Women's Coach of the Year honors (2007-13).







Metro Championships & History

Men's All-Metro

Ho	nors
1976	Donnie Cook
	Ron Montgomery
1977	Donnie Cook
1978	Herb Wills*
	Tom Herron
	John Hodge
	Doug Overfelt
1979	Doug Overfelt
	Marc Trigg
	John Hodge
	Herb Wills
	Tom Herron
1980	Larry Greene*
	Herb Wills
	Brett Hoffman
1981	Herb Wills*
	Larry Greene
	Marc Trigg
	Doug Overfelt
	Ron Treadway
	Phillip Rolle
	Scott Taylor
1982	Phillip Rolle*
	Ron Treadway
	Paul Waldron
	Richard Lewis
	Robert Shackleford
1983	Gregg Doss
	Paul Waldron
1984	Greg Doss
1985	Matt Farnen
1986	David Hosely
1987	David Greene
1988	David Keen
1989	David Keen
	Allen Williams
1000	Jason Frank
1990	Jason Frank

Men's Metro Championship Results

IV	ICII 3 IVIC	
1. 2. 3. 4. 5. 6. 19 1. 2. 3. 4. 5.	177 - @Cincin Saint Louis	43 65 73 78 79 173
10	70 GT-U-L	FI-
1. 2. 3. 4. 5. 6.	Virginia Tech Cincinnati Memphis State	43 55 58
19	179 - @Memp	ohis. Tenn.
1. 2.	Florida State Virginia Tech Memphis State Cincinnati Saint Louis Louisville	39 51
19	180 - @St. Lo	uis Mo
1. 2. 3. 4. 5. 6. 7.	Virginia Tech Florida State Memphis State Cincinnati Louisville Tulane Saint Louis	30 38 86 101 154 185 NTS
19	181 - @New C	Orleans, La.
	Virginia Tech Florida State Cincinnati	24 31 97

1982 - @Blacks	
Florida State Virginia Tech	37 41
3. Cincinnati 4. Memphis State 5. Louisville 6. Tulane	75
4. Memphis State	91
5. LOUISVIIIE 6. Tulane	124 155
7. Southern Miss	170
1983 - @Cincinr	nati, Ohio
Virginia Tech	42 93
South Carolina	93
Cincinnati Florida State	97 105
5. Memphis State 6. Southern Miss 7. Louisville	111
6. Southern Miss	135
7. Louisville	153
8. Tulane	164
1984 - @Tallaha	ıssee, Fla
1. Virginia iech 2. Florida State	25 9. /
Virginia Tech Florida State Louisville	112
Memphis State	116
5. South Carolina	118
6. Tulane	130
3. Louisville 4. Memphis State 5. South Carolina 6. Tulane 7. Cincinnati 8. Southern Miss	156
1985 - @Louisvi	ille. Kv.
 Virginia Tech 	38
Cincinnati Memphis State	71
Memphis State South Carolina	98 99
4. South Carolina 5. Louisville	101
 Louisville Florida State 	110
7. Southern Miss	165
1986 - @Mempl	his, Tenn.
Virginia Tech	39 55
South Carolina Cincippati	55 72
Cincinnati Florida State	102
5. Louisville	115
5. Louisville6. Memphis State7. Southern Miss	120
7. Southern Miss	127

1987 - @Columbia, S.C.			
	Virginia Tech	31	
	Louisville	74	
3.	Cincinnati	87	
4.	Florida State	92	
5	South Carolina	93	
6.	Southern Miss	155	
7.	Southern Miss Memphis State	170	
	188 - @Hatti		
1	Virginia Toch	33	
2	South Carolina	83	
3	Florida State	85	
4	Cincinnati	115	
5	Southern Miss	117	
6	Louisville	123	
7	South Carolina Florida State Cincinnati Southern Miss Louisville Memphis	139	
10	Moniphio	I V-	
15	189 - <u>@</u> Black	(spurg, va.	
1.	Virginia Tech	22	
2.	Florida State South Carolina Cincinnati Memphis	55	
3.	South Carolina	98	
4.	Cincinnati	101	
5.	Memphis	128	
0.	ruiane	133	
7.	Louisville	162	
8.	Southern Miss	226	
19	190 - @Cinci	nnati, Ohio	
1.	Virginia Tech	24	
2.	Florida State	64	
3.	South Carolina	79	
4.	Louisville	123	
5.	Cincinnati	139	
6.	Memphis	145	
7.	Tulane	182	
8.	Southern Miss	205	

1007 - @Columbia C.C




Matthew Dobson

* - Metro Individual Champion







Women's Metro Championship Results

	Louisville Southern Miss Memphis State	108 119 172
19 1. 2. 3. 4.	186 - @Mem Virginia Tech Florida State Cincinnati Louisville Memphis State	• • •
1. 2. 3. 4. 5.	187 - @Colun Virginia Tech Florida State Cincinnati South Carolina Louisville Memphis State Southern Miss	nbia, S.C. 25 72 75 84 112 126 178

1985 - @Louisville, Ky.

Memphis State

Louisville

Virginia Tech

2. Florida State

3. Cincinnati

Tulane

119

124

39

81

-		٦		
	19	188 - @Hattie	esburg, Miss.	
	1.	South Carolina	41	
	2.	Florida State	46	
	3.	Virginia Tech	72	
	4.	Cincinnati	112	
	5.	Memphis State	112	
	6.	Louisville	118	
	7.	Southern Miss	184	
	19	189 - @Black	sbura. Va.	
		South Carolina	3 9	
	2.	Florida State	54	
	3.	Virginia Tech	62	
	4.	Louisville	81	
		Cincinnati	136	
	6.	Tulane	158	
	7.	Memphis State	199	
		Southern Miss	225	
	19	190 - @Cincir	nati, Ohio	
		South Carolina	26	
	2.	Louisville	52	
	3.	Virginia Tech	75	

145

184

188

Florida State

Southern Miss

Cincinnati

6. Tulane Memphis State

Women's All-Metro Brenda Moore* Barbara Matthews Colleen O'Reilly Sue Pockell Carrie Boyd Barbara Matthews Adrienne Politiowitz Sharon Farrall Colleen O'Reilly Carrie Boyd Michelle Farrall Carrie Boyd Michelle Farrall Colleen O'Reilly Angela Harris Carrie Boyd' 1989 Michelle Farrall Angela Harris Tracy Howze * - Metro Individual Champion





Men's Region History & Honors

NCAA South Region

1. Alabama (47)...9. Florida State (253) 2001 1. Alabama (55)... 3. Florida State (85)

2002 1. Tennessee (51)... 4. Florida State (104)

2003 1. Georgia (37)... 2. Florida State (64) 2004

1. Florida State (59)... 2. Florida (71) 2005

1. Alabama (40)... 2. Florida State (47) 2006

1. Florida State (67)... 2. Alabama (88) 1. Alabama (28)... 2. Florida State (52) 2007

2008 1. Alabama (49)... 3. Florida State (66)

2009 1. Alabama (45)... 2. Florida State (80)

1. Alabama (30)... 2. Florida State (55) 2010

2011 1. Florida State (40)... 2. Florida (68)

2012 1. Florida State (27)... 2. Georgia (48)

2013 1. Georgia (72)... 3. Florida State (101)

1. Mississippi (52)...2. Florida State (94) 2014

2015

1. Florida State (58)...2. Mississippi (62) 2016 1. Mississippi (46)...3. Florida State (127)

2017 1. Middle Tennessee (71)...4. Florida State (128)

2018 1. Mississippi (45)...2. Florida State (92)

All-South Region

2000 Dave Guerra 2001 Kim Beradahl Dave Guera Joep Tigchelaar 2002 Nathan Adams Joep Tigchelaar Maarten van de Heuvel 2003 Luke Beevor Kevin Cook Ian Hornabrook Eddie Rodriguez Joep Tigchelaar 2004 Andrew Lemoncello* Ian Hornabrook Tom Lancashire Eddie Rodriguez 2005 Andrew Lemoncello* Sean Burris Kevin Cook Tom Lancashire Phil Nicholls 2006 Mark Buckingham Luke Gunn Tom Lancashire Andrew Lemoncello 2007 Mark Buckingham Luke Gunn Steeve Gabart Matt Leeder **Daniel Roberts** 2008 Steeve Gabart Jason Lakritz Matt Leeder **Daniel Roberts** Nick Sunseri 2009 Matt Leeder

> Ciaran O'Lionaird Wes Rickman **Daniel Roberts**

Ciaran O'Lionaird* 2010

Michael Fout Matt Leeder Seth Proctor Wes Rickman Alex Smyth

2011 David Forrester* Michael Fout Breandan O Neill Seth Proctor

2012

2013

2014

2015

2016

2018

Jakub Zivec Jakub Zivec* Breandan O Neill Wes Rickman

Seth Proctor David Forrester Zak Seddon Paul Lagno Bryant Blahnik

> Josh Gracia Zak Seddon Kevin Johnson

Tyler Udland Jack Goodwin Zak Seddon

Harry Mulenga Zak Seddon Jack Goodwin Stanley Linton Grant Nykaza Harry Mulenga

2017 Michael Hall **David Barney** Stanley Linton

> Caleb Pottorff Steven Cross Toby Hardwick Paul Stafford

* - NCAA South Region champion







Photos from top to bottom: Breandan O Neill (left) and Jakub Zivec (right) finished side-by-side at the 2012 NCAA South Region Championships, the first contested at FSU's Apalachee Regional Park course. Zivec was credited with the victory. In the middle photo, from left to right, Mike Fout, Breandan O Neill and David Forrester led the Noles to the 2011 South Region team title with Forrester and Fout finishing 1-2 and O Neill placing fourth in Tuscaloosa, Ala. Ciaran O'Lionaird won the 2010 NCAA South Region title in Hoover, Ala. and a week later led the Seminoles to the best NCAA Championships finish in program history as FSU was second in Terre Haute, Ind.

Women's Region History & Honors

NCAA South Region

2000 1. South Florida (71)...**5. Florida State (134)**

2001 1. Georgia Tech (54)... **3. Florida State (113)**

2002 1. Tennessee (72)... 2. Florida State (74)

2003 1. Tennessee (71)... 2. Florida State (93)

2004 1. Tennessee (78)... 4. Florida State (176)

2005 1. Tennessee (76)... 3. Florida State (118)

2006 1. Georgia (35)... 4. Florida State (84)

2007 1. Florida State (40)... 2. Georgia (75)*

2008 1. Florida State (41)... 2. Florida (64)

2009 1. Florida (33)... 2. Florida State (54)

2010 1. Florida State (24)... 2. Florida (67)

2011 1. Florida State (34)... 2. Vanderbilt (54)

2012 1. Florida State (27)... 2. Vanderbilt (54)

2013 1. Florida State (35)... 2. Vanderbilt (116)

2014 1. Vanderbilt (52)...**2. Florida State (53)**

2015 1. Vanderbilt (65)...4. Florida State (139)

2016 1. Mississippi State (66)...**7. Florida State (208)**

Jennifer Dunn

Hannah Brooks

2017 1. Mississippi (59)...4. Florida State (129)

2018 1. Florida State (60)...2. Florida (64)

All-South Region

Amanda Winslow Astrid Leutert 2000 Brooke Bastien 2011 Amanda Winslow* Hannah Brooks Katie Jeffrey Violah Lagat 2001 Vicky Gill Collen Quigley Natalie Hughes Kayleigh Tyerman Katie Jeffrey Aubree Worden 2002 Vicky Gill* Jessica Parry Natalie Hughes 2012 Violah Lagat* Misty Harper Allison Lind Colleen Quigley Amanda Winslow 2003 Vicky Gill Kayleigh Tyerman Natalie Hughes Georgia Peel Anne Clinton Jessica Parry Helen Hofstede Jennifer Dunn 2004 Laura Bowerman 2013 Colleen Quigley* Natalie Hughes Hannah Walker 2005 Laura Bowerman Abi Wilshire Linden Hall Pippa Woolven 2006 Susan Kuijken* Jessica Crate Carly Thomas 2014 Colleen Quigley* Amy Huss Pippa Woolven Abi Wilshire Linden Hall 2007 Susan Kuijken* Bridget Blake Hannah England Chelsi Woodruff Kirsten Hagen 2015 Carmela Cardama Baez Audrey Hand Bridget Blake Pilar McShine Christine Griggs Barbara Parker 2016 Carmela Cardama Baez Lydia Willemse 2017 Jodie Judd 2008 Kacey Gibson **Emily Edwards** Susan Kuiiken 2018 Militsa Mircheva* Pilar McShine Elizabeth Funderburk Linzi Snow Lydia Willemse Maudie Skyring Megan Mooney Christina Woytalewicz 2009 Jodie Judd Pasca Cheruiyot Jennifer Dunn

Pilar McShine

Jessica Parry Amanda Winslow

Pasca Cheruiyot


Pilar McShine Jessica Parry

2010

* - South Region champion











Clockwise from top left: Violah Lagat, Colleen Quigley and Amanda Winslow, seen here at the 2012 South Region Championship, combined for four South Region individual titles and 10 All-Region honors over the course of their careers. Vicky Gill delivered the Florida State women their first NCAA South Region individual title in 2002 and went on to earn two All-American honors. The 2013 team won in Tuscaloosa, Ala. Militsa Mircheva was the 2018 South Region champ, while Susan Kuijken won back-to-back titles (2006-07).

NCAA Championships History



2010 NCAA Championships Men's & Women's Runner-Ups

Men's NCAA Championships

1981 1. UTEP (17)... 8. Florida State (257)

2003 1. Stanford (24)... 29. Florida State (733)

2004 1. Colorado (90)... 17. Florida State (438)

2005 1. Wisconsin (37)... 18. Florida State (471)

2006 1. Colorado (94)... **30. Florida State (602)**

2007 1. Oregon (85)... 20. Florida State (454)

2008 1. Oregon (93)... 26. Florida State (576)

2009 1. Oklahoma St. (127)... 30. Florida State (612)

2010 1. Oklahoma St. (73)... 2. Florida State (193)

2011 1. Wisconsin (97)... 12. Florida State (348)

2012 1. Oklahoma St. (72)... 5. Florida State (238)

2014 1. Colorado (65)...31. Florida State (822)

2015 1. Syracuse (82)...29. Florida State (598)

2018 1. Northern Arizona (83)...**31. Florida State (845)**

Individual Qualifiers

1968 Ken Misner (55th)

1969 Ken Misner (13th); Del Ramers (142nd)

1970 Ken Misner (42nd); Del Ramers (192nd)

1971 Del Ramers (128th); Robert Brooks (256th)

1980 Larry Greene (151st)

2001 Joep Tigchelaar (71st); Kim Bergdahl (208th)

2002 Joep Tigchelaar (107th)

2013 Bryant Blahnik (220th)

2016 Harry Mulenga (82nd)

2017 Michael Hall (132nd)

Women's NCAA Championships

2002 1. BYU (85)...28. Florida State (657)

2003 1. Stanford (120)...18. Florida State (455)

2006 1. Stanford (195)...21. Florida State (436)

2007 1. Stanford (145)...3. Florida State (236)*

2008 1. Washington (79)...3. Florida State (163)

2009 1. Villanova (86)...2. Florida State (133)

2010 1. Villanova (120)...2. Florida State (154)

2011 1. Georgetown (162)...4. Florida State (189)

2012 1. Oregon (114)...4. Florida State (202)

2013 1. Providence (141)...8. Florida State (278)

2014 1. Michigan State (83)...12. Florida State (393)

2018 1. Colorado (65)...26. Florida State (584)

Individual Qualifiers

2001 Vicky Gill (122nd)

2005 Laura Bowerman (127th)

2016 Carmela Cardama Baez (73rd)

AIAW Championships

The Association for Intercollegiate Athleteics for Women (AIAW) was founded in 1971 and governed women's athletics through the 1981-82 academic year:

1977 1. Iowa State... 15. Florida State

1978 1. lowa State... 15. Florida State

1979 1. NC State... 22. Florida State^

1980 1. NC State... 21. Florida State

1981 1. Iowa State... 11. Florida State

[^] - meet hosted by FSU at the Seminole Golf Course

Men's All-Time All-Americans



Ken Misner 1969



Herb Wills 1981



Andrew Lemoncello 2005



Ciaran O'Lionaird 2010



Mike Fout 2010, 2011

Location



David Forrester 2011



Jakub Zivec 2012

28th/30:20.9 Michael Fout 2011 **David Forrester** 16th/29:40.6 Michael Fout 32nd/29:59.2 2012 Jakub Zivec 21st/29:47.7 Breandan O Neill 28th/29:52.7


Ciaran O'Lionaird

1969

1981

2005

2010



18th/30:14.0

FSU All-American Performances

LaVern Gibson Course, Terre Haute, Ind. E.P "Tom" Sawyer Park, Louisville, Ky.

E.P. "Tom" Sawyer Park, Louisville, Ky.



Breandan O Neill 2012





Above, Mike Fout pushes his way to finish line at the 2010 NCAA Championships, where the Seminoles posted a program-best runner-up finish. A one-time Foot Locker national champion, Fout finished 28th that season to earn All-American honors. A year later he placed 32nd for the Noles, becoming the first two-time All-American in program history. At the left, then FSU coach John Brogle coaxes a congratulatory smile from Herb Wills, who became the second cross country All-American for the Seminoles in 1981 with 16th-place finish. A member of the first FSU team to advance to the championships, Wills and his teammates placed eighth, which is the third-best finish all-time for the Noles. In 2012 the Noles men (below) put together the second-best finish in program history, placing fifth in Louisville, Ky.



Women's All-Time All-Americans



Darien Andreu 1981



Vicky Gill 2002, 2003



Natalie Hughes 2003



Susan Kuijken 2006-2009



Barbara Parker 2007



Pilar McShine 2008. 2010



Lesley Van Meirt 2008



Pasca Cheruiyot 2009, 2010

- AIAW All-American



Amanda Winslow 2009, 2011, 2012



Jessica Parry 2010



Hannah Brooks 2011






Militsa Mircheva 2018

FSU All-American Performances

·	J All Allic	,, icuii i
Year	Athlete	Place/Time
1981	Darien Andreu	20th / 18:28
2002	Vicky Gill	15th / 20:07.4
2003	Vicky Gill	11th / 20:08.5
2003	Natalie Hughes	43rd / 20:50.1
2006	Susan Kuijken	27th / 21:17.1
2007	Susan Kuijken	3rd / 19:57.2
2007	Barbara Parker	7th / 20:17.0
2008	Susan Kuijken	2nd / 19:34.9
2008	Pilar McShine	29th / 20:34.5
2008	Lesley Van Meirt	38th / 20:41.7
2009	Susan Kuijken	3rd / 19:57.7
2009	Pasca Cheruiyot	16th / 20:22.2
2009	Amanda Winslow	39th / 20:43.7
2010	Pilar McShine	29th / 20:24.4
2010	Pasca Cheruiyot	17th / 20:30.7
2010	Jessica Parry	22nd / 20:38.3
2011	Hannah Brooks	28th / 20:18.1
2011	Amanda Winslow	34th / 20:24.3
2012	Violah Lagat	11th / 19:52.7
2012	Colleen Quigley	12th / 19:53.2
2012	Amanda Winslow	17th / 20:02.4
2013	Colleen Quigley	6th / 20:11.3
2014	Colleen Quigley	23rd / 20:29.9
2018	Militsa Mircheva	25th / 20:32.9

Location Highland Golf Course, Pocatello, Idaho# LaVern Gibson Course. Terre Haute. Ind. Irv Warren Golf Course, Waterloo, Iowa Irv Warren Golf Course, Waterloo, Iowa LaVern Gibson Course, Terre Haute, Ind. LaVern Gibson Course. Terre Haute. Ind. LaVern Gibson Course. Terre Haute. Ind. LaVern Gibson Course, Terre Haute, Ind. E.P. "Tom" Sawyer Park, Louisville, Ky. E.P. "Tom" Sawyer Park, Louisville, Ky. E.P. "Tom" Sawyer Park, Louisville, Ky. LaVern Gibson Course, Terre Haute, Ind. LaVern Gibson Course, Terre Haute, Ind. Zimmer Course, Madison, Wisc.



Colleen Quigley 2012, 2013, 2014

Academic Honors

CoSIDA Academic All-Americans

2004-05	Tom Lancashire (2nd team)
2005-06	Tom Lancashire (1st team)
2006-07	Tom Lancashire (2nd team)
2008-09	Susan Kuijken (1st team)
2010-11	Ciaran O'Lionaird (3rd team)
2011-12	Hannah Brooks (1st team)
2012-13	Amanda Winslow (3rd team)
2013-14	Colleen Quigley (2nd team)
2014-15	Colleen Quigley (2nd team)



Tom Lancashire is FSU cross country's lone three-time CoSIDA Academic All-American.

CoSIDA Academic All-District

Tom Lancashire
Tom Lancashire
Tom Lancashire
Andrew Lemoncello
Lydia Willemse
Susan Kuijken
Ciaran O'Lionaird
Jessica Parry
Amanda Winslow
Michael Fout
Hannah Brooks
Amanda Winslow
Michael Fout
Amanda Winslow
Colleen Quigley
Jakub Zivec
Colleen Quigley
Linden Hall
Hannah Walker
Colleen Quigley
Linden Hall
Chelsea Jarvis
Shaqunia Dorsett



2013 ACC Scholar-Athlete of the Year: Collen Quigley

ACC Cross Country Scholar-Athletes Of The Year

	WOMEN		MEN
2009	Susan Kuijken	2009	Matt Leeder
2010	Jennifer Dunn	2011	Michael Fout
2011	Hannah Brooks	2012	Jakub Zivec
2013	Colleen Quigley		



Kuijken

Leeder

Dunn









Zivec

'	LGGUGI I	DUL	LIVEC		
USTFCCCA All-Academic Teams					
	WOMEN		MEN		
1996	Florida State (3.29)	1996	Florida State (3.09)		
1999	Florida State (3.25)	2010	Florida State (3.11)		
2000	Florida State (3.27)	2011	Florida State (3.13)		
2002	Florida State (3.13)	2012	Florida State (3.21)		
2006	Florida State (na)	2013	Florida State (3.14)		
2007	Florida State (3.29)	2014	Florida State (3.00)		
2010	Florida State (3.06)	2017	Florida State (3.17)		
2011	Florida State (3.33)				
2012	Florida State (3.34)	1	team grade-point		
2013	Florida State (3.37)	averag	es in parentheses.		
2014	Florida State (3.36)				
2015	Florida State (3.28)				
2016	Florida State (3.36)				
2017	Florida State (3.48)				
2018	Florida State (3.59)	I			

All-ACC Academic

	WOMEN		Catherine Blaney
2005	Laura Bowerman	2017	Emily Edwards
	Abi Wilshire		Jodie Judd
2006	Amy Huss		Militsa Mircheva
	Abi Wilshire	2018	Elizabeth Funderbui
2007	Hannah England		Jodie Judd
	Kirsten Hagen		Militsa Mircheva
	Susan Kuijken		Megan Mooney
	Lydia Willemse		Maudie Skyring
2008	Lydia Willemse		MEN
	Lesley Van Miert	2005	Tom Lancashire
2009	Susan Kuijken	2000	Andrew Lemoncello
	Pasca Cheruiyot		Phil Nicholls
	Jennifer Dunn	2006	Tom Lancashire
	Jessica Parry		Andrew Lemoncello
	Amanda Winslow	2007	Mark Buckingham
2010	Jennifer Dunn		Matt Leeder
	Pasca Cheruiyot		Daniel Roberts
	Pilar McShine	2008	Matt Leeder
	Jessica Parry		Jason Lakritz
	Hannah Brooks	2009	Matt Leeder
	Amanda Winslow		Michael Fout
2011	Hannah Brooks	2010	Michael Fout
	Amanda Winslow		David Forrester
	Jessica Parry		Jakub Zivec
	Colleen Quigley	2011	Michael Fout
	Kayleigh Tyerman		Seth Proctor
	Aubree Worden	2012	Seth Proctor
2012	Jennifer Dunn		Paul Lagno
	Jessica Parry		Jakub Zivec
	Colleen Quigley	2013	Kevin Johnson
	Kayleigh Tyerman		Jakub Zivec
	Amanda Winslow	2014	Antony Taylor
2013	Colleen Quigley		Otniel Teixeira
	Linden Hall		Tyler Udland
	Hannah Walker	2015	Bryce Kelley
	Pippa Woolven		Stanley Linton
2014	Colleen Quigley	2016	Bryce Kelley
	Linden Hall		Steven Cross
	Pippa Woolven	2017	David Barney
0045	Georgia Peel		Stanley Linton
2015	Carmela Cardama Baez		Istvan Szogi
	Christine Griggs	2018	Steven Cross
0040	Georgia Peel		Caleb Pottorff
2016	Carmela Cardama Baez		Istvan Szogi

USTFCCCA All-Academic

	WOMEN		Linden Hall
2000	Brooke Bastien		Pippa Woolven
2005	Abi Wilshire	2015	Carmela Cardama Baez
2006	Debbie Huss		Bridget Blake
	Abi Wilshire		Christine Griggs
2007	Audrey Hand	2016	Carmela Cardama Baez
	Kirsten Hagen	2017	Emily Edwards
	Lydia Willemse		Jodie Judd
2008	Lydia Willemse	2018	Elizabeth Funderburk
2009	Jennifer Dunn		Jodie Judd
	Jessica Parry		Militsa Mircheva
	Amanda Winslow		Megan Mooney
2010	Hannah Brooks		Maudie Skyring
	Jennifer Dunn		MEN
	Jessica Parry	2005	Tom Lancashire
	Amanda Winslow	2000	Andrew Lemoncello
2011	Hannah Brooks		Phil Nicholls
	Amanda Winslow	2006	Tom Lancashire
	Jessica Parry		Andrew Lemoncello
	Collen Quigley	2009	Matt Leeder
	Kayleigh Tyerman	2010	Ciaran O'Lionaird
	Aubree Worden		Michael Fout
2012	Jennifer Dunn	2011	Michael Fout
	Jessica Parry		Seth Proctor
	Colleen Quigley	2012	Jakub Zivec
	Kayleigh Tyerman		Seth Proctor
	Amanda Winslow	2014	Tyler Udland
2013	Colleen Quigley	2015	Stanley Linton
	Linden Hall	2017	David Barney
	Hannah Walker		Stanley Linton
	Pippa Woolven	2018	Steven Cross
2014	Colleen Quigley		Caleb Pottorff
	'		

University & Athletic Administration



JOHN THRASHERUniversity President



DAVID COBURNDirector of Athletics



CINDY HARTMANNDeputy Athletics Director for Administration



JIM CURRY Senior Associate Athletics Director



ROSS COBB Senior Associate Athletics Director/CFO



VANESSA FUCHS Senior Associate Athletics Director/SWA



MICHELE OSBORNE
Senior Associate Athletics Director
for Governance & Compliance



DR. PAMELA L. PERREWE'Faculty Athletics
Representative

2019-20 Florida State Board of Trustees



Edward E. "Ed" Burr
Chair



Maximo Alvarez



Kathryn Ballard



William "Billy" Buzzett



Emily Fleming "June" Duda



Jorge Gonzalez



Kris Harper



Jim W. Henderson



Mark Hillis Vice Chair



Craig Mateer



Bob Sasser



Brent W. Sembler



Evan Steinberg

