THE RECORD BOOK

RYNE MALONE Sophomore, INF

TEAM & INDIVIDUAL RECORDS • CAREER & SEASON TOP TEN
YEAR-BY-YEAR RECORDS • YEAR-BY-YEAR STATISTICS • THE LAST TIME
IT HAPPENED • FINAL CONFERENCE STANDINGS • ALL-TIME RESULTS

Team & Individual RECORDS




Team Records GAMES

 Games Played
 84, 1984

 Most in Season
 17, 1948

Victories

Winning Percentage



Edwin Alicea

Winning Streak	
Longest	. 25, 2002 (4/17-6/7)

Attendance

Single Home Game	6,524 vs. Texas, 2003
	17,811 vs. Miami, 1991
	12,662 vs. Texas, 2003
Single Season	131,223, 2003 (404 dates)
Single Season, all games	276,550, 1999
(7	2 dates, World Series included

Shutouts

Fewest Times in Season	0,1985
(82 games) and other y	ears with fewer games;
last	time 2003 (68 games)
Most Times in Season5,	1974, 1992 and 1994
Longest Streak Without	336, 1984-1988
Most Recorded in Season	15, 1970 (59 games)
	and 1975 (59 games)
Most Consecutive in Season	4, 1970 and 1973
Most Consecutive Scoreless Innings	40, 1973

Extra Inning Games

Most in Season	 7, 1	995
Longest Game		

BATTING At Bats

/it buts
Most in Game 61 vs. Georgia State, 1992;
vs. Miami, 2000 (4/7)
Both Teams 125 vs. Miami, 2000 (4/7) (FS 61, UM 64)
Most in Season
Fewest in Season 752, 1951 (18 games)
Most Plate Appearances in Inning 21 vs. Georgia State,
1992

Runs

1101113	
Most in Inning 16, vs	c. Cleveland State, 1982;
	vs. Georgia State, 1992
Most in Game 36,	vs. Georgia State, 1992
Most Allowed in Game	24, Clemson, 1959

Most Combined 43, vs. Georgia	a State, 1992 (FS 36, GS 7)
Largest Winning Margin 34, vs.	Marshall, 1996 (34-0) 2/4
Largest Losing Margin 22, vs. C	Clemson, 1959 (C 24, FS 2)
Most in Season	752, 1982
Most Allowed in Season	464, 1984
Fewest in Season	101, 1948 (17 games)
Fewest Allowed in Season	72, 1952 (21 games)

Hits

Most in Inning	15, vs. Georgia State, 1992
Most Allowed in Inning	8, South Florida, 1974;
J	Cincinnati, 1991
Most Consecutive Hits8	3, vs. Marshall, 2/4/96, 34-0
Most in Game36, vs.	
Most Allowed in Game	23, Nevada-Las Vegas, 1978
Most in Season	947, 1985 (82 games)
Most Allowed in Season	756, 1984 (84 games)
Fewest in Season	
Fewest Allowed in Season	130, 1952 (21 games)

Doubles

Most in Game	
	6, several times
Most Combined1	1 vs. FAMU 2002 (FS 7, FAMU 4)
Most in Season	182, 1990 (72 games)
Most Allowed in Season	133, 1984 (84 games)
Fewest in Season	24, 1951 (18 games)
Fewest Allowed in Season	19, 1951 (18 games)

Triples

Most in Game	5 vs. Western Kentucky, 1968;
	vs. Georgia State, 1982
Most Allowed in Game	3, several times
Most Combined	5, vs. Western Kentucky, 1968
(FS 5, WK 0); vs. (Georgia State, 1982 (FS 5, GS 0)
Most in Season 35, 1969 (52 games) and 1972`(68 games)

Home Runs

Most in Game 9, vs. Maryland	d, 1999 (5/9, FS 26, MD 2);
vs. Marýlano	l, 1997 (4/27, FS 27, MD 2)
Most Allowed in Game	6, Southern Miss, 1986
Most Combined 9, vs. Cincinn	
Most in Season	146,1985 (82 games)
Most Allowed in Season	82, 1984 (84 games)
Fewest in Season	
Fewest Allowed in Season	
Most Grandslams	8, 1996 (69 games)
Most Grandslams in a Game*	3, at Maryland,
	April 27, 1997

*NCAA Record

Total Bases

Most in Game	54, vs. Georgia State, 1992
	Georgia State, 1982 (FS 51, GS 24)
Fewest in Season	

Slugging Percentage

Runs Batted In

Most in Game	34, vs. Georgia State, 1992
	eorgia State, 1992 (FS 34, GS 6)
	698. 1985 (82 games)

Base on Balls

Most in Game Most Allowed	20, vs. Cleveland State, 1982 18, Stetson, 1976
Most Combined 26, vs. Va	ldosta State, 1980 (FS 10, VS 16) 555, 1984
Most Allowed in Season Fewest in Season	

Hit By Pitch

Most in Season	97,	2001	(66 games)	,
----------------	-----	------	------------	---

Strikeouts

Most in Game	
Most Combined 33, vs. Mian	ni, 2000 (4/7) (FS 11, UM 22)
Most in SeasonFewest in Season	520, 1984 (84 games)
Fewest in Season	93, 1955 (22 games)

Batting Average

Highest in Season	
Highest Allowed in Seasor	1281, 1980 (63 games)
Lowest in Season	
Lowest Allowed in Season	186, 1970 (59 games)

Stolen Bases

Most in Game
vs. Richmond, 1986; vs. Virginia, 1994
Most Allowed in Game
Most Combined
Most in Season
Most Allowed in Season
Fewest in Season
Fewest Allowed in Season
and 1968 (41 games)





	manufacture from the control of the
DEFENSE Putouts Most in Season	2,212, 1984 (84 games)
Assists Most in Season Fewest in Season	
Errors Most in Game Most in Game by C	
Most in Season	12, vs. Georgia State, 1984 (FS 4, GS 8); vs. Valdosta State, 1988 (FS 9, VS 3); Virginia Tech, 1990 (5/10, FS 4, VT 8)
Fielding Avera Highest in Season	
Double Plays Most in Game	
Most in Season PITCHING Pitching Appe	95, 1984 (84 games)
Most in Cama	

Most in Game	8, vs. Miami, 2000 (4/7)
	260, 2000 (72 games)



Blair Varnes

Complete Games Most in Season
Innings Pitched Most in Season 738, 1984 (84 games) Most by Opponent 717, 1984 (84 games)
Saves Most in Season
No-Hitters Most in Season
One-Hitters Most in Season
Two-Hitters Most in Season . 6, 1970 (59 games) and 1976 (56 games)
Earned Runs Most Allowed in Season 367, 1984 (84 games)
Earned Run Average

Individual Records GAMES Games Played

Most in Season	84, Paul Sorrento, 1984;
	Frank Fazzini, 1984
Most in Career 279, 1	Mike Yastrzemski, 1980-83;
	Barry Blackwell, 1985-88
Consecutively in Season	
Consecutively in Career	. 235, Link Jarrett, 1991-94

BATTING Batting Average

Strikeouts

Highest in Season ... (0-125 at bats) .436, Bob Clem, 1959; (126-199 at bats) .436, John-Ford Griffin, 1999; (200-250 at bats) .455, J.D. Drew, 1997; (250+ at bats) .450 John-Ford Griffin, 2001; .419, Marshall McDougall, 1999 Highest in Career ... (100-600 at bats) .410, Bob Clem, 1959-60; (600+ at bats) .391, J.D. Drew, 1995-97; .427 John-Ford Griffin, 1999-01

Slugging Percentage


Highest in Season...961, J.D. Drew, 1997 (224 TB/233 AB) Highest in Career .789, J.D. Drew, 1995-97 (539 TB/683 AB)

At Bats

Most in Game 9	, Karl Jernigan vs. Miami, 2000 (4/7)
	989 Link larrett 1991-94

Runs Scored





Marshall McDougall vs. Maryland (5/9/99 Most in Season	7
Most in Inning) 5 2

Most Consecutive

Times on Base	13, Paul Sorrento, 1985
Hitting Streak	34, J.D. Drew, 1997

Doubles

Most in Game . 4, Marshall	McDougall vs. NC State, 2000 (4/30)
	Joe Licata vs. Georgia State, 1981
Most in Season	
	78, Jeremy Morris, 1994-97;
	John-Ford Griffin (1999-2001)

Triples

Most in Game 2, b	y 11 players, latest Jeremy Morris
•	vs. Wake Forest, 1997
Most in Season 9, D	ick Gold, 1969; Luis Alicea, 1985
Most in Career	

Home Runs

99
32
98
32
on
79
97
97
97

Runs Batted In

Most in Game	16, Marshall McDougall
	vs. Maryland (5/9/99)
Most in Season	124, Jeff Lédbetter, 1982
Most in Career	346, Jeff Ledbetter, 1979-82

Total Bases

Most in Game	25, Marshall McDougall
	vs. Maryland (5/9/99)
Most in Season	273, Jeff Lédbetter, 1982
Most in Career	704, Jeff Ledbetter, 1979-82

Stolen Bases


Most in Game 6,	Chip Bifano vs. Kearney State, 1977 51, Edwin Alicea, 1988
Most in Career	

Hit by Pitches

Most in	Game	3, Mark Barineau, 1982;
	C 0	Karl Jernigan vs. St. Joseph's (3/6/01)
Most in	Season	24, Jose Zabala, 1997

Base on Balls

Most in Game	5, five players,
most recently by	5, five players, y Stephen Drew vs. Siena, 2003
Most in Season	
Most in Career	195, Paul Sorrento, 1984-86



Marshall McDougall

Stri	ked	outs
Most	in (iame

Game 5, Dick Nichols vs. Georgia Southern, 1970; Dick Nichols vs. Southern Cal, 1970; Ed Fulton vs. South Florida, 1986; Nick Rogers vs. Miami, 2002 Most in Season .. 74, Frank Fazzini, 1984; Kenny Felder, 1991 Toughest to Strikeout in a

DEFENSE Putouts

Assists

PITCHING Pitching Appearances

Most in Season41, Bruce Tanner, 1983

Starts

Most in Season24, Mike Loynd, 1986



Doug Mientkiewicz

Anna Anna
Relief Appearances Most in Season
Complete Games Most in Season
Innings Pitched Most in Season
Saves Most in Season
VictoriesMost in Season20, Mike Loynd, 1986Most in Career49, Doug Little, 1983-86Consecutive in Season17, Mike Loynd, 1986Consecutive in Career18, Larry Jones, 1974-75
Losses Fewest in Season
Home Runs Allowed Most in Season
Strikeouts Recorded Most in Game
Base On Balls Most in Season
Farmed Day Assessed

Earned Run Average

Lowest in Season (30+ innings)....... 0.66, Gene Ammann, 1970 (10 ER/137 IP) Lowest in Career (100+ innings) 1.45, Wayne Vincent, 1966-68 (58 ER/292 IP) Highest in Season (30+ innings) 8.62, Al Ashmont, 1985 (30 ER/31 IP)

Runs Allowed

Earned Runs Allowed

Fewest in Season (30+ innings) 4, Mike DiBlasi, 1998 (31.2 TP); Eric Roman, 2001 (40.1 IP) Most in Season (30+ innings)........... 79, Doug Little, 1984 (161.1 IP)Most in Career (100+ innings) .. 211, Doug Little, 1983-86 (549 IP)

Hits Allowed

Most in Career 533, Doug Little, 1983-86 (549 IP)