# 2002-03 SEASON

# **FSU VS. TEAMS IN THE POSTSEASON**

During the regular season, FSU did not face any of the other 31 teams in the 2003 WNIT. However, FSU did play seven of the 64 NCAA Tournament teams in 2002-03.


# WE PLAYED THEM BOTH

The Seminoles played two national champions. FSU faced NCAA Tournament champion UConn in December and it was eventual WNIT champion Auburn that the Seminoles fell to in postseason play.

# FSU IN POSTSEASON PLAY

While the Seminoles competed in their second postseason tournament in the last three years, the program's progress can be looked at in an even greater light. Prior to FSU's participation in the 2001 NCAA Tournament, FSU hadn't played in a postseason tournament since 1990-91 a 10-year absence. So, this season will

2003-2004 FLORIDA STATE UNIVERSITY



Trinetta Moore and Genesis Choice



Tasheika (Morris) Allen and Ganiyat Adeduntan

actually be FSU's second postseason appearance in the last 13 years! In all, FSU has now played in four NCAA Tournaments and two NITs.

# **FSU IN THE NIT**

This season marked the second time that FSU has participated in the women's NIT. Back in the 1982 season, the Seminoles finished as the runner-up in the National Women's Invitational Tournament the program's first national tournament appearance. FSU defeated Pepperdine, 76-63, and BYU, 75-71, before falling 76-60 to champion Oregon. Back then, the tournament was called the NWIT and included just eight teams. The NWIT later went to 16 teams. The 1996 season was the last NWIT tournament and there was no tournament in 1997. In 1998, the tournament was brought back under the new name WNIT and in 1999, the field expanded to its current 32 teams.

# THE WIN TOTAL

Florida State's 17 wins marked just the third time since joining the ACC in 1991-92 that the Seminoles have earned 17 or more victories. In fact, since records were kept in 1973-74, FSU has had 17 or more wins just eight times — two of which have been in the last three years. FSU has eclipsed the 20-win mark four times with its most wins being 28 back in the 1981-82 season.

FSU's 8-8 ACC record this year was the same league record the Seminoles had in 1991-92, its first season in the league.

That year however, the Tribe was the No. 5 seed. FSU has finished .500 or better in the ACC three times now, including twice in the last three years. FSU has finished a program-best fourth in the ACC twice in the past three years.

### **FSU SINCE JOINING THE ACC**

YEAR	ACC (seed)	OVERALL	COACH
1991-92	8-8 (5th)	1 <i>7</i> -11	Meadors
1992-93	6-10 (7th)	13-14	Meadors
1993-94	3-13 (9th)	6-21	Meadors
1994-95	3-13 (8th)	8-22	Meadors
1995-96	2-14 (9th)	8-20	Meadors
1996-97	0-16 (9th)	5-22	Gobrecht
1997-98	5-11 (7th)	9-18	Semrau
1998-99	2-14 (9th)	7-20	Semrau
1999-00	4-12 (8th)	12-1 <i>7</i>	Semrau
2000-01	9-7 (4th)	19-12	Semrau
2001-02	4-12 (9th)	13-15	Semrau
2002-03	8-8 (4 <del>t</del> h)	1 <i>7</i> -13	Semrau

### CONFERENCE STRENGTH

Season in and season out, the ACC proves to be one of the nation's strongest conferences. The 2002-03 season was no different as the ACC ranked second among 32 conferences in the RPI rankings. The Seminoles were predicted to finish in a tie for 8th place and finished fourth in the ACC. Take a look:

### Preseason Final standings Duke Duke North Carolina North Carolina 3. Virginia4. NC State Virginia Florida State 5. Clemson Georgia Tech Georgia Tech NC State Clemson 7. Maryland Maryland T8. Florida State T8. Wake Forest Wake Forest

# GOOD QUESTION

Some people just get it. After FSU's game at UNC, a local Carolina writer asked Coach Sue..

'After you've had a game when you don't win, I imagine it's hard to sound real excited, but if you look back at where your program was when you arrived in Tallahassee and here you are now, fighting in the middle of the ACC and contending and playing top teams and doing well. Can you talk about the progress you've made to go from no where to being a legitimate contender?

Her answer...
"We've got a lot of really great people
and players who have had the courage to say 1'm going to come to Florida State and make a difference.' We've had some suc-



2002 Seminole Classic Champions

cess in recruiting and those players come in with an attitude. It's a tough situation to be in because it's not about walking into a lot of tradition, it's about developing and creating tradition and I think that's even harder. I just credit these players for their courage, enthusiasm and the fortitude that they have."

# IT WAS LATE BUT NOT THE LATEST

FSU's game vs. Auburn on March22nd marked the second latest date the Seminoles have played in a season. Back in 1982, FSU's last NIT appearance, FSU fell to Oregon in the championship game on March27th. The FIU game on March20th marked the latest time for a



Tasheika (Morris) Allen

home game. The last time FSU played a home game in the month of March was in the 1990-91 season when the Tribe hosted first and second round NCAA Tournament games.

# TASHEIKA TAKES CONTROL

Tasheika Morris exploded for a career-high 26 points in the WNIT win over FIU. Morris was in double digits within the first six minutes of the game as she scored 11 of FSU's first 17 points. She made a career-high 11 field goals in the game and was the only Seminole to tally double figures. She also committed just one foul in 32 minutes of play. Morris scored more than 20 points in two of the last four games of the season and in six games overall.

# MORE ABOUT THAT FIU WIN

In addition to Tasheika Morris' outstanding performance in the FIU game, LaQuinta Neely led all players, and tied her career-high with 10 rebounds. Katelyn Vujas led all players with five assists. She has been among the team leaders in assists in nine games, including two games in which she solely led the squad. As a team, FSU made a season-high 32 field goals in the game. The 26-point margin was one of four games this season that FSU has won by 26 or more points.

# **TEAM EFFORT**

FSU's last win of the season was indeed a team-effort. All 11 players who were healthy saw action and all 11 scored. Eight players had five or more points and six players had four or more rebounds. Three players also had three or more assists.

# TAKING CARE OF BUSINESS

FSU took care of the ball while taking care of business in its 26-point win vs. FIU.

The Seminoles committed a season-low nine turnovers — the program's lowest output since having nine vs. UVA on Feb. 25, 2001. FSU also tied its season-low with 10 fouls and sent FIU to the free throw line just six times.

# **ALL-ACC HONORS**

The Atlantic Coast Sports Writers Association announced the 2003 All-ACC Women's Basketball teams on March 4th and for the second straight season, Florida State's Tasheika Morris was recognized. Morris, a 6-0 junior guard from Huntsville, Ala., earned second team honors while freshman Ganiyat Adeduntan garnered honorable mention All-Freshman Team honors.

# DOUBLE MEANT DOUBLE FOR VUJAS

Katelyn Vujas, who averaged 7.9 field goal attempts per game this season, should really have shot more because of the eight games in which she has attempted 10 or more shots, she scored in double digits in seven of them.


# AND SPEAKING OF DOUBLES...

Katelyn Vujas recorded her third double-double of the season and sixth of her career with 11 points and 11 rebounds in the Georgia Tech game. Here's a look at individual double-double performances:

# CAREER DOUBLES

Katelyn Vujas:

12 pts, 14 rbs vs. St. Francis - Dec. 17, 2000



Katelyn Vujas

15 pts, 10 rbs vs. UNC - Jan. 18, 2001 16 pts, 14 rbs vs. Clemson - Jan. 21, 2001 16 pts, 14 rbs vs. Florida - Nov. 26, 2002 12 pts, 10 rbs vs. Wake Forest - February

11 pts, 11 rbs vs. Georgia Tech - March 8, 2003

**Genesis Choice:** 

19 pts, 11 rbs vs. Alabama State - Nov. 22, 2002

Trinetta Moore:

20 pts, 12 rbs at USF - Dec. 7, 2002 10 pts, 10 rbs vs. Virginia - Jan. 23, 2003 Tasheika Morris:

24 pts, 11 rbs vs. Florida - Nov. 29, 2001 19 pts, 14 rbs at Wake Forest - Jan. 10,

12 pts, 10 rbs vs. Maryland - Feb. 7, 2002


# WHAT THE OPPOSITION SAYS ABOUT COACH SUE

"Sue has brought a lot of enthusiasm to the women's basketball program at Florida State. She is very well respected around the country. She and her staff have been successful through hard work and solid recruiting. Florida State is a program on the rise.

Clemson Head Coach Jim Davis.

# JOHNSON IS VERSATILE

**WOMEN'S** While Holly Johnson's position is point guard, the rookie contributed in a variety of ways. Since reassuming the point guard duties in the final six games, she averaged 35.3 minutes per game, including all 40 minutes in the final two regular-season games. She also averaged 6.0 points and 4.3 rebounds per game in that stretch. Johnson had a knack for getting to the free throw line this year where she shot 73 percent for the season. Overall, Johnson attempted five or more free throws in six games. She also had five or more rebounds in eight games.



Holly Johnson

### SWEEP 'EM UP

Heading into the 2002-03 season, Clemson was the only ACC team that FSU hadn't begten in the Sue Semrau era. So this year, the Seminoles swept the Tigers. FSU also swept Wake Forest this season.

Since Semrau's arrival, FSU has recorded sweeps over Georgia Tech, Wake Forest, NCState, Maryland and Clemson.

# **BRADLEY EARNS HONOR**

Lauren Bradley was named to the 2003 Verizon Academic All-District 3 University Division Women's Basketball First Team. Bradley, a native of Lake Mary, Fla., holds a 3.83 grade point average in crimi-nology. The 6-4 center played in 28 games for the Seminoles and averaged 4.9 points per game.

# ON THE ROAD IN THE ACC

FSU went 3-5 on the road in ACC play this season. Since joining the league in 1991-92, FSU has recorded three or more ACC road wins four times. Only Duke (8-0) and Carolina (6-2) had better ACC road records than the Seminoles this season.

# **AGAINST TOP 10 TEAMS**

Tasheika Morris had some outstanding performances in five games against Top 10 teams this season. She averaged 17.2 ppg and 3.8 rebounds per game against those foes.

# ON GUARD!

Tasheika Morris, who played the post position last season, moved to wing this year and it seemed to suit her just fine! She led the team in scoring 17 times this season and scored in double figures in 26 games, including a career-high 26 vs. FIU. Morris wasn't afraid to shoot the ball either In fact, she attempted a career-high 24 field goals at UNC and averaged a team-high 15.6 shots per game.

# 11 OR MORE

Ten of FSU's 17 wins were by 11 or more points. The Seminoles also proved that they could win the close games as they went 7-4 in games decided by nine or less points.

# **BLOCK IT TO 'EM**

FSU recorded seven blocks in two games this year. In fact, FSU had four or more blocks in 15 games this season and had 105 on the year for an average of 3.5 per game. The Tribe had 62 in 28 games last year. The most blocks FSU has had in a season is 129 in 1997-98.

# **EIGHT WAS GREAT**

LaQuinta Neely recorded a careerhigh eight assists in the Maryland win. The eight assists was the most in a single game for a Seminole this season. FSU had double-digit assists in 19 games.

### NEW HIGH FOR NETTA

Trinetta Moore's 21 points in the win at Maryland was the senior's career-high. Her previous high was 20 in the South Florida win earlier in the season. She shot an impressive 82 percent from the field in the game. Moore also played a careerhigh 33 minutes in the Maryland game.

# **GOOD AND TWENTY**

The Maryland win marked the only time this season that two Seminoles récorded 20 or more points in the same game. Tasheika Morris had a game-high 24 points while Trinetta Moore scored a career-high 21 points and led all players with nine rebounds. And speaking of 20 - the Seminoles also recorded a seasonhigh 23 assists in the win at Maryland the team's most since December 2, 2001 vs. Austin Peay.

# FIRST TIME FOR **EVERYTHING!**

FSU's win AT Clemson was the first for the Seminoles in school history. Clemson had won 23 of 24 meetings between the two schools. FSU's only previous win was in the Seminoles' first season in the ACC (1991-92) on February 1, 1992. Clemson had won 21 straight over the Tribe, includ-ing 10 straight in Clemson. Sue Semrau has now won at least one game vs. all eight ACC opponents.

### UNBELIEVABLE!

Linnea Liljestrand scored a game-high 19 points in just 13 minutes of play, including 17 straight in the second half, to lead the Seminoles from a nine-point deficit to a 59-57 victory over Clemson, marking the program's first win at Clemson. After trailing 33-30 at halftime, Genesis Choice scored eight of FSU's first 10 points in the second half, but the Seminoles found themselves down by nine at 49-40 with themselves down by nine at 49-40 with 11:46 remaining in the game. Enter Liljestrand. The sophomore guard, who had just two points in the first half, scored 15 unanswered points, including 4-for-5 from three-point range, before the Tigers even knew what hit them!

# GENESIS WAS A FACTOR

Genesis Choice was a major contributor in FSU's win at Clemson. The sophomore scored 13 points and shared team-high honors with seven rebounds while adding two blocks in 24 minutes of play off of the bench. Choice scored in double figures six times this season. She has also led the team in rebounding in six games.

### ACC ROAD WIN

FSU's 15-point win at Maryland was the program's biggest ACC road win, by margin, since the Seminoles defeated Georgia Tech in Atlanta by 35 points, 88-53, on January 18, 1998.

# REBOUND THAT **BASKETBALL**

Florida State recorded a season-high 64 rebounds in the triple overtime win vs. Wake Forest. In fact, the total is the most rebounds FSU has had since joining the ACC and most since February 15, 1990 when the Tribe had 67 in an 87-60 win vs. FAMU. The 64 ranks seventh on the all-time single game rebounds list.

# **GEE WAS G GOOD**

Ganiyat Adeduntan led all scorers with 17 points in the win at Wake Forest. She also grabbed three rebounds and had two assists, two blocks and a steal and NO turnovers in 25 minutes of play.

# HANNAH HELPED A LOT

Hannah Linquist, a native of North Carolina, had her own fan club at the Wake Forest game and she didn't disappoint! Linquist hit a jumper, almost immediately after entering the game, which began a 9-0 for the Seminoles. She also had two key rebounds in five minutes of play.

played in 18 games overall and scored a career-high seven points vs. Alabama and a grabbed a career-high six rebounds vs.

Maryland.

# TWO IN THE BOOKS

Trinetta Moore recorded her second career double-double, and second of the season, with a 10-point, 10-rebound performance in the win over Virginia. Overall, Moore notched double digit points in eight games and double digit rebounds in two games this season.

# MORE GOOD AND TWENTY

Four players reached the 20-point mark this season in a game: Ganiyat Adeduntan - 23 vs. Alabama

State

Genesis Choice - 20 vs. Georgia State Trinetta Moore - 20 at South Florida, 21 at Maryland

Tasheika Morris - 21 at NAU, 24 at Maryland, 20 vs. Georgia Tech, 20 at UNC, 23 vs. Clemson, 26 vs. FIU.

### GANIYAT HONORED

After helping to lead Florida State to two wins, Ganiyat Adeduntan was named the ACC Rookie of the Week on January 6th. Adeduntan averaged 13.3 points and 2.7 rebounds off of the bench in FSU's three games last week. She rallied for 17 points in the win at Wake Forest, helping the Seminoles to their first win in Winston-Salem since the 1997-98 season, and led the team again with 16 points vs. UCF. The rookie guard shot 44 percent from the field, including 45 percent from three-point range, and had no turnovers in a total of 65 minutes played in the three games. It was the second ACC Rookie of the Week honor for Adeduntan and the third for FSU this season.

### **BIG GAME BRADLEY**

Lauren Bradley tied her career-high with 15 points in 15 minutes of play vs.

UCF. She also notched a career-high seven free throws on a career-high eight attempts. The junior came off the bench to also tie her season-high with six rebounds.

# BIGGEST WIN OF THE SEASON

FSU's 30-point win vs. UCF was the Seminoles' biggest win, by margin, this season. The Tribe opened the season with a 28-point win over Alabama State and had a 29-point win at Akron

had a 29-point win at Akron.
In the Sue Semrau era, FSU has won 20 games by 25 points or more, and 13 by 30 or more points, with its biggest win by a margin of 46 points occurring last year against Jacksonville. Of the 20 victories by 25 points or more, just four have been on the road. The 2000-01 season saw the most victories by 25 or more points with six of them.

# GOOD GOLLY MISS HOLLY!

Holly Johnson was named the ACC's Rookie of the Week on Dec. 16th after helping guide the Seminoles to a 75-46 win at Akron. The Phoenix, Ariz., native scored a career-high 15 points to accompany her five rebounds and three assists in 34 minutes of action in the Seminoles' 75-46 victory against Akron. The 5-8 guard went 5-for-8 from the field (63%), 2-for-4 (50%) from beyond the arc and 3-for-3 (100%) from the free throw line.

# HOUSTON WAS "WRIGHT" ON

Francine Houston played in 10 games and scored in four of them. She had a season-high five points in the Wright State win and played a season-high 13 minutes in that contest.

# IT WAS GOOD TO BE HOME

In front of her hometown fans (Wadsworth is just 13 miles from Akron), Katelyn Vujas scored a career-high 19 points to lead all scorers and grabbed a game-high eight rebounds, including five offensive boards, to lead FSU to a 75-46 win at Akron. Vujas went 6-for-14 (43%) from the field and 7-for-9 (78%) from the free throw line and had two assists, one steal, one turnover and one block in 31 minutes of play.

# ACC ROOKIE OF THE WEEK

Ganiyat Adeduntan was named the season's first ACC Rookie of the Week on November 25th after her all-tournament team performance in the Seminole Classic. Adeduntan averaged 16.5 points and 5.5 rebounds in FSU's victories over Alabama State and Georgia State. She scored a game-high 23 points in the season-opener which ties the best season-opening point perfor-mance for a rookie in the Sue Semrau era. Former Seminole April

Traylor also scored 23 points in her debut in a 76-67 win at Tulsa in 1998.

# DOUBLE-DOUBLE FOR GENESIS

Genesis Choice recorded her first career double-double with a career-high 19 points and a career-high 11 rebounds in the season-opener vs. Alabama State and followed that up with a 20-point (new career-high), eight-rebound performance against Georgia State on her way to earning Seminole Classic MVP honors.

# **ALL-TOURNAMENT TEAM**

Tasheika Morris and Ganiyat Adeduntan earned Seminole Classic All-Tournament Team honors after helping lead FSU to the Classic title. After playing just 16 minutes and scoring nine points in the opener because of foul trouble, Morris, rallied for 19 points and five rebounds in the Georgia State game. Adeduntan was solid in both games, scoring a game-high 23 in the Alabama State game and 10 in the Georgia State win. She also averaged 5.5 rebounds in the two contests.

# **NON-CONFERENCE**

The Auburn game was FSU's 13th non-conference game of the season. Here's a look at FSU's record in non-conference play under Sue Semrau's reian:

olay uliael obe bellilau's leigh.	
1997-984-a	5
1998-99 5-3	5
1999-007-3	3
2000-01 9-2	4
2001-02 9-2	2
2002-03 9-4	

# **AYE, AYE CAPTAIN**

Katelyn Vujas and Trinetta Moore served as team captains for the 2002-03 season.

# **COME ON IN**

A record 3,011 fans decked out in their garnet and gold attended the Seminoles game vs. Connecticut. Overall, FSU averaged 1,014 fans per game this season



Ganiyat Adeduntan



			9			PS.	BIFE.	100	3 6	MS.			100	947	,		-							
		ORD		OVER							OME						<b>AWAY</b>							NEUTRAL
				17										•••••										0-1
		NFERENCE N-CONFERENCE	•••••		8-8 9-5									•••••										0-0 0-1
	110	INTOONI ENEINCE	•••••		⁄-J	• • • • • • • • • • • • • • • • • • • •	•••••	•••••		•••••	. 0-1 .	•••••	•••••	•••••	•••••	•••••	ა-ა	'	•••••	•••••	•••••	•••••	•••••	0-1
					_	-TOTA	L	<u>—</u> ;	3-PTS					—_R	EBOL	JNDS-	_							
	##	PLAYER	GP-GS	MIN-AVG	FG	FGA	PCT	3FG	FGA	PCT	FT	FTA	PCT	OFF	DEF	TOT	AVG	PF	FO	Α	ТО	BLK	STL	PTS-AVG
	33	Morris, Tasheika	30-30	924-30.8	166	467	.355	42	155	.271	79	106	.745	59	68	127	4.2	54	1	36	62	4	52	453-15.1
		Conference-Only	16-16	505-31.6	83	258	.322	25	87	.287	49	69	.710	30	34	64	4.0	27	1	20	33	0	24	240-15.0
Ļ	20	Vujas, Katelyn	30-29	851-28.4	93	237	.392	0	2	.000	46	62	.742	49	144	193	6.4	68	3	55	80	19	19	232-7.7
BASKETBALL		Conference-Only	16-15	470-29.4	48	118	.407	0	1	.000	24	29	.828	28	72	100	6.3	37	2	28	47	11	12	120- 7.5
	5	Moore, Trinetta	30-29	632-21.1	92	170	.541	0	0	.000	31	71	.437	62	96	158	5.3	92	2	13	57	13	18	215-7.2
ξX		Conference-Only	16-16	347-21.7	51	95	.537	0	0	.000	18	35	.514	35	53	88	5.5	51	1	6	34	7	11	120-7.5
	42	Choice, Genesis	28-2		73	155	.471	0	0	.000	43	70	.614	58	76	134	4.8	53	0	12	43	23	19	189- 6.8
ž		Conference-Only	14-1	242-17.3	25	61	.410	0	0	.000	24	38	.632	29	32	61	4.4	26	0	5	21	14	7	74- 5.3
ΜE	2	Neely, LaQuinta			70	144	.486	0	1	.000	35	51	.686	47	85	132	4.7	49	0	83	79		47	175- 6.3
Ş		Conference-Only	14-14	405-28.9	27	61	.443	0	1	.000	18	28	.643	23	43	66	4.7	29	0	49	46	1	15	72- 5.1
STATE UNIVERSITY WOMEN'S	31	Adeduntan, Ganiyat	28-3	487-17.4	56	173	.324	17	62	.274	32	49	.653	32	31	63	2.3	21	0	17	28		16	161- 5.8
<u>SS</u>		Conference-Only	16-0	280-17.5	30	95	.316	6	35	.171	20	31	.645	16	17	33	2.1	7	0	7	15	3	8	86- 5.4
$\mathbb{Z}$	44	Bradley, Lauren	28-0	345-12.3	46	92	.500	0	0	.000	44	56	.786	42	38	80	2.9	38	0	6		22	12	136- 4.9
$\leq$	10	Conference-Only	14-0	198-14.1	18	44	.409	0	0	.000	15	25	.600	22	23	45	3.2	27	0	3	18	12	7	51-3.6
世	12	Johnson, Holly	30-15	760-25.3	36	110	.327	10	42	.238	61	84	.726	9	90	99	3.3	41	0	60	92	5	22	143- 4.8
ST		Conference-Only	16-3	355-22.2	16	51	.314	4	19	.211	28	40	.700	7	45	52	3.3	22	0	22	48		8	64- 4.0
	11	Sutton, Angela	28-18	474-16.9	50	133	.376	0	3	.000	27	57	.474	16	47	63	2.3	74	1	49	48		53	127- 4.5
FLORIDA		Conference-Only	16-15	288-18.0	28	80	.350	0	15	.000	16	35	.457	8	29	37	2.3	47	0	30	32		29	72- 4.5
근	ı	Liljestrand, Linnea	27-0	229-8.5	30	82	.366	15	45	.333	15		.625	8	15	23	0.9	20	0	5	20	2	8	90- 3.3
8	24	Conference-Only	14-0	131-9.4	20	44	.455	9	24		4	10	.400	4	10	14	1.0	11	0	1	10	9	3	53- 3.8
-5	34	Linquist, Hannah	18-0	88-4.9	7	17	–	0	0	.000	6	8	.750	8	15	23	1.3	14	0	3	I I		2	20- 1.1 5- 0.5
2003-2004	1.4	Conference-Only Houston, Francine	11-0	51-4.6 41-4.1	3	9 7	.222	0	0	.000	5		.500	5	9	14	0.5	8	0	3	5 4	0	1	11- 1.1
7	14	Conference-Only	2-0	3-1.5	0	0	.000	0		.000	0		.000	0	0	0	0.0	0	0	0	1	0	0	0- 0.0
		Conference-Only	2-0	3-1.5	U	U	.000	U	U	.000	U	U	.000	U	U	U	0.0	'	U	U	'	U	U	0-0.0
		TEAM												42	71	116	3 0	1			5			
		Conference-Only												22	39		3.8	1			4			
		Total	30		722	1787	.404	84	310	.271	121	647	655						7	342		052	K9 1	952-65.1
		Conference-Only	16				.380			.262														957-59.8
		Opponents	30			1775				.312														890- 3.0
		Conference-Only	16			957	.381																	015-63.4
								_											. •		•			
	SCC	ORE BY PERIODS:		1st 2	nd	C	T	OT:	2	ОТЗ	3	Total												
	Flor	rida State	9	00 10	37		6		5	4	1	1952												
	Ор	ponents	9	19 9	58		6		5	2	2	1890												
	DE/	ADBALL REBOUNDS:	C	)FF [	DEF	TOTA	AL																	
	Flor	rida State	1	05	19	12	24																	
	Ор	ponents		79	23	10	)2																	
Щ										100														

# I 2003-2004 FLORIDA STATE UNIVERSITY WOMEN'S BASKETBALL 🗀

# GAME-BY-GAME RESULTS

<b>DATE</b> 11/22/02#	OPPONENT ALABAMA STATE	W	<b>SCORE</b> 89-61		<b>ATTEND</b> 886	<b>HIGH POINTS</b> (23) Adeduntan, Ganiyat	HIGH REBOUNDS (11) Choice, Genesis
						( ),,	( , , , , , , , , , , , , , , , , , , ,
11/23/02#	GEORGIA STATE	W	73-60		675	(20) Choice, Genesis	(8) Choice, Genesis
11/26/02	at Florida		69-80	L	1542	(16) Vujas, Katelyn	(14) Vujas, Katelyn
11/29/02	WRIGHT STATE	W	84-69		851	(17) Neely, LaQuinta	(9) Choice, Genesis
12/03/02	INDIANA	W	58-47		828	(15) Morris, Tasheika	(8) Vujas, Katelyn
12/07/02	at South Florida	W	82-78		1264	(20) Moore, Trinetta	(13) Vujas, Katelyn
12/15/02	at Akron	W	75-46		619	(19) Vujas, Katelyn	(8) Vujas, Katelyn
12/18/02	at Jacksonville	W	71-51		457	(15) Choice, Genesis	(6) Choice, Genesis
12/21/02	at Northern Arizona		69-79	L	523	(21) Morris, Tasheika	(8) Choice, Genesis
12/30/02	CONNECTICUT		55-74	L	3011	(18) Morris, Tasheika	(7) Moore, Trinetta
01/02/03*	at Wake Forest	W	63-61		584	(17) Adeduntan, Ganiyat	(9) Vujas, Katelyn
01/05/03	UCF	W	77-47		856	(16) Adeduntan, Ganiyat	(6) Bradley, Lauren
01/08/03*	NC STATE	W	64-55		840	(15) Morris, Tasheika	(7) Moore, Trinetta
01/12/03*	NORTH CAROLINA		53-74	L	1218	(14) Morris, Tasheika	(4) Vujas, Katelyn
							(4) Morris, Tasheika
							(4) Bradley, Lauren
01/16/03*	at Maryland	W	76-61		1041	(24) Morris, Tasheika	(9) Moore, Trinetta
01/20/03*	GEORGIA TECH	W	66-47		1154	(20) Morris, Tasheika	(8) Vujas, Katelyn
01/23/03*	VIRGINIA	W	55-46		807	(10) Moore, Trinetta	(10) Moore, Trinetta
						(10) Morris, Tasheika	
						(10) Bradley, Lauren	
01/26/03*	at Duke		63-81	L	7534	(16) Morris, Tasheika	(5) Vujas, Katelyn
01/30/03*	at Clemson	W	59-57		3472	(19) Liljestrand, Linnea	(7) Morris, Tasheika
							(7) Choice, Genesis
02/02/03*	WAKE FOREST	WOT	62-60		1003	(16) Morris, Tasheika	(10) Vujas, Katelyn
02/09/03*	at NC State		52-57	L	2177	(14) Morris, Tasheika	(9) Vujas, Katelyn
02/13/03*	at North Carolina		56-72	L	1427	(20) Morris, Tasheika	(10) Vujas, Katelyn
02/16/03*	MARYLAND		61-66	L	1055	(13) Vujas, Katelyn	(6) Vujas, Katelyn
							(6) Linquist, Hannah
02/19/03*	at Georgia Tech		56-86	L	1488	(13) Adeduntan, Ganiyat	(6) Neely, LaQuinta
							(6) Bradley,Lauren
02/23/03*	at Virginia		54-63	L	3650	(14) Neely, LaQuinta	(8) Moore, Trinetta
02/27/03*	DUKE		49-70	L	1447	(18) Morris, Tasheika	(7) Moore, Trinetta
03/02/03*	CLEMSON	W	68-59		974	(23) Morris, Tasheika	(8) Vujas, Katelyn
							(8) Johnson,Holly
03/08/03\$	Georgia Tech		59-64	L	8696	(15) Morris, Tasheika	(11) Vujas, Katelyn
							(11) Sutton,Angela
03/20/03^	FLORIDA INT'L	W	<i>77-</i> 51		626	(26) Morris, Tasheika	(10) Neely, LaQuinta
03/23/03^	at Auburn		57-68	L	506	(14) Morris, Tasheika	(7) Moore, Trinetta
	lassic, * ACC game, \$	ACC Tour			000	1 J Monto, Idonoma	(. / ///oc/o/ // ///////
	, , ga, w		, **				

# **ATTENDANCE SUMMARY**

	GAMES	TOTALS	AVG/GAME
HOME	15	16,231	1,082
AWAY	14	26,284	1,877
NEUTRAL	1	8,696	8,696
TOTAL	30	51,211	1,707

# FLORIDA STATE & OPPONENTS

# **FLORIDA STATE GAME HIGHS**

۱	POINTS	. 89 vs Alabama State (11/22/02)
П	FIELD GOALS MADE 32 v	s Florida International (03/20/03)
П	FIELD GOAL ATTEMPTS	75 vs Wake Forest (02/02/03)
П	FIELD GOAL PERCENTAGE .554	4 (31-56) at Maryland (01/16/03)
П	3 PT FIELD GOALS MADE	6 vs UCF (01/05/03), at Akron
П		02), vs Alabama State (11/22/02)
П		20 at North Carolina (2/13/03)
П	5 PT FG PERCENTAGE343 (6)	-11) vs Alabama State (11/22/02)
	☐ FREE THROW ATTEMPTS	29 at South Florida (12/07/02) 38 at South Florida (12/07/02),
	vs Wright State (11/29/	02), vs Alabama State (11/22/02)
í	FREE THROW PERCENTAGE	
	<del>7</del>	(12/18/02)
3	REBOUNDS	64 vs Wake Forest (02/02/03)
ď	ASSISTS	
3	Z DICCKED SHOTS	22 vs Wright State (11/29/02) 7 at Wake Forest (01/02/03),
	■ BLOCKED SHOTS	vs Connecticut (12/30/02)
(	Q TURNOVERS	27 at Georgia Tech (2/19/03),
3	>	vs North Carolina (01/12/03)
Ì	È FOULS	27 at North Carolina (2/13/03),
8	&	vs Wright State (11/29/02)
١	EL ODID	A CTATE
	<u> </u>	A STATE
į	I GAME	LOWS
1	± <b>GAME</b> ≤ POINTS	
Ċ	? FIELD GOALS MADE	
i	FIELD GOAL ATTEMPTS	
3	₹ FIELD GOAL PERCENTAGE	
ì		(02/02/03)
	Z 3 PT FIG ATTEMPTS	
6	S 3 PT FG PERCENTAGE	3 vs Wrigin Sidle (11/2//02) 000 (0-9) at Virginia (2/23/03)
	5 FREE THROWS MADE	5 vs Georgia Tech (03/08/03)
9	⊋ free throw attempts	10 vs Georgia Tech (03/08/03)
Č	FREE THROW PERCENTAGE	500 (5-10) vs Georgia Tech

# **FLORIDA STATE GAME LOWS**

POINTS	
FIELD GOALS MADE	16 at Georgia Tech (2/19/03)
FIELD GOAL ATTEMPTS	
FIFID GOAL PERCENTAGE	240 (18-75) vs Wake Forest
	(02/02/03)
3 PT FIELD COALS MADE	
3 DT FC ATTENADTS	3 vs Wright State (11/20/02)
FREE THROW ATTEMPTS	10 vs Georgia Tech (03/08/03)
FREE THROW PERCENTAGE	500 (5-10) vs Georgia Tech
	(03/08/03)
REBOLINDS	
KEDOOI 1DO	North Carolina (01/12/03)
A CCICTC	
A551515	
	Connecticut (12/30/02)
STEALS	3 at Florida (11/26/02)
BLOCKED SHOTS	0 (three times)
TURNOVERS 9 vs	Florida International (03/20/03)
FOLIS	10 at Akron (12/15/02)
1 OOLO	
	Florida International (03/20/03)
	POINTS FIELD GOALS MADE FIELD GOAL ATTEMPTS FIELD GOAL PERCENTAGE  3 PT FIELD GOALS MADE 3 PT FG ATTEMPTS 3 PT FG PERCENTAGE FREE THROWS MADE FREE THROW ATTEMPTS FREE THROW PERCENTAGE REBOUNDS  ASSISTS  STEALS BLOCKED SHOTS TURNOVERS  9 vs FOULS

# **OPPONENT GAME HIGHS**

POINTS	86 at Georaia Tech (2/19/03)
FIELD GOALS MADE	32, Duke (1/26/03)
FIELD GOAL ATTEMPTS	
FIELD GOAL PERCENTAGE	
3 PT FIELD GOALS MADE	9, Georgia Tech (2/19/03),
Northern Arizona (12/2	21/02), Wright State (11/29/02)
3 PT FG ATTEMPTS	30,Wake Forest (02/02/03)

3 PT FG PERCENTAGE	643. Georaia Tech (2/19/03)
FREE THROWS MADE	20, Georgia Tech (03/08/03),
	Wright State (11/29/02)
FREE THROW ATTEMPTS	37, North Carolina (2/13/03)
FREE THROW PERCENTAGE	842 (16-19), Northern Arizona
	(12/21/02)
REBOUNDS	59, Wake Forest (02/02/03)
ASSISTS	21, Duke (1/26/03)
STEALS	
BLOCKED SHOTS	11, Florida (11/26/02)
TURNOVERS	
FOULS	33, Alabama State (11/22/02)

# **OPPONENT GAME LOWS**

POINTS 46, Akron (	12/15/02), Virginia (01/23/03)
FIELD GOAL ATTEMPTS	41, Virginia (01/23/03)
FIELD GOAL PERCENTAGE	274 (23-84), Wake Forest
	(02/02/03)
3 PT FIELD GOALS MADE	
3 PT FG ATTEMPTS	7, NC State (2/9/03)
3 PT FG PERCENTAGE	000 (0-7), NC State (2/9/03)
	3, NC State (01/08/03)
FREE THROW ATTEMPTS	
FREE THROW PERCENTAGE	455 (5-11), UCF (01/05/03)
REBOUNDS24, Akron (	12/15/02), Virginia (01/23/03)
ASSISTS	5, Indiana (12/03/02)
BLOCKED SHOTS	0, Maryland (02/16/03)
TURNOVERS	10, Georgia Tech (03/08/03)
FOULS	10, Auburn Tigers (3/23/03)



Linnea Liljestrand

# GAME-BY-GAME STATISTICS

•	ъ.	•	<b>147/</b> 1	TO		ο.	3-P		ъ.		FT.4	Α.		BOÚN	-		<b>DF</b>		TO 1		^.I I	٠.	
Opponent ALABAMA ST	11/22/02	<b>Score</b> 89-61	W/L W	28 20	53 58	.528 .345	3FG 6	11 24	.545 .292	27 14	38 23	.711 .609	Off 13 11	30 16	<b>Tot</b> 43 27	<b>Avg</b> 43.0 27.0	21 33	16 9	25 29	2 1	4	<b>Pts</b> 89 61	<b>Avg</b> 89.0 61.0
GEORGIA ST	11/23/02	73-60	W		64	.453	4	10	.400	11	18 11	.611	13	24	37	40.0 33.0	16	13 12	15 26	4	3	73	81.0
at Florida	11/26/02	69-80	L	26	62 71 66	.366	3	13	.231	14	22	.727 .636 .720	16	29 35	39 47	42.3	20	14	20	4 6 11	3	60 69	60.5 77.0
WRIGHT STATE	11/29/02	84-69	W	30	63	.439	1 9	15	.333	18 23	25 38	.605	14	29	49	38.3	27	15	18 22 32	0 2	22	80 84	67.0 78.8
INDIANA	12/03/02	58-47	W	20	46 56	.435	1	22 8	.409	20 11	31 16 9	.645 .688	5 9	26 30 25	39	36.5 41.8	26 12	13 7 5	18	3 6 1	1 :	69 58	67.5 74.6
at South Florida	12/07/02	82-78	W	19 26 27	65 61 56	.292 .426 .482	1 8	15 7 22	.133 .143 .364	29 16	38 29	.778 .763 .552	17 17	35 24	42 52 29	37.6 43.5 36.2	16 25 32	14	20 26 21	1 6 1	9	47 82 78	63.4 75.8 65.8 —
at Akron	12/15/02	75-46	W	28 19	61 56	.459	6	18	.333	13	18	.722 .667	5 18 8	28	46 24	43.9 34.4	10	15	19 18	5	7	75 46	75.7 63.0 75.1
at Jacksonville	12/18/02	71-51	W	27 20	52 46	.519	1 5	6	.167	16	18 11	.889 .545	5 11	19	24	41.4 34.1	14	5	12 28		8	40 71 51	
at N Arizona	12/21/02	69-79	L	27 27	68	.397	1 9	14 8 17	.125	14 16	17	.824 .842	20	25 23	45 37	41.8	16	6	22 18	6	7	51 69 79	61.5 74.4 63.4
CONNECTICUT	12/30/02	55-74	L	21 29	64 61 67	.422	2	11 11 21	.182	11	21	.524	12	24 32	36 49	41.2 35.9	18	5 18	14 17	7	8 .	55 74	72.5 -
at Wake Forest	01/02/03	63-61	W		52	.481	2	11 22	.182	11 18	19	.579	12 23	37 21	49 49 44	41.9	21 20	16	24	4 7 2 1	6	63 61	71.6 €
UCF	01/05/03	77-47	W	27 18	76 66 46	.409	6	15 11	.400	17	22 11	.720 .773 .455	18 11	21 21 21	39 32	36.6 41.7 36.2	14 19	20	10 28	5	8	77 47	72.1 U
NC STATE	01/08/03	64-55	W	24	59 55	.407	3 6	8	.375	13	23	.435 .565 1.000	13	26 28		41.5	14 22	10	17 24		3 (	64	62.8 D
N CAROLINA	01/12/03	53-74	L	19 26	48 57	.396	2	8 15	.250	13 16	18 21	.722 .762	9	15 22	24 38	40.2 36.2	20 22	6	27 25	4	9 .	53 74	62.2 70.1 63.0 70.5
at Maryland	01/16/03	76-61	W	31	56 69	.554	3	8	.375	11	16	.688	10	32	42 28	40.3 35.7	12	23	24 15	4	6	76 61	70.5 62.9
GEORGIA TECH	01/20/03	66-47	W	26 18	62	.419	2	7	.286	12	19	.632 .714	11	29 26	40 41	40.3 36.0	17	12	13 17	4	5	66 47	70.2
VIRGINIA	01/23/03	55-46	W		58 41	.345	1 5	12	.083	14	22	.636	22	21 20	43	40.5 35.3	17 24	8	20 23	-	1 :	55 46	61.9 69.4 60.9 69.0
at Duke	1-26-03	63-81	L	23 32	59 58	.390	5	13	.385	12	21	.571 .800	11	16 29	27 39	39.7 35.5	15	13 21	12 15	3	6	63 81	69.0 E
at Clemson	1/30/03	59-57	W		61	.344	5 2	11	.455	12	21	.571 .833	19	28 25	47 40		15	12	14 11	5	7 :	59 57	68.5 61.8
WAKE FOREST	02/02/03	62-60	Wot		75 84	.240	3 7	16	.188	23	33	.697 .538	25 23	39 36	64 59	41.3 36.9	15 27	9	26 26	6	9 (	62 60	68.2 61.7
at NC State	2/9/03	52-57	L	18 19	52 51	.346	2	5 7	.400	14	19	.737 .731	16	25 21	41 31	41.3 36.6	23 17	6	21	1	8	52 57	67.4 E
at N Carolina	2/13/03	56-72	L	23 24	65 52	.354	3	20 18	.150	7 18	13 37	.538	13	25 31	38	41.1 36.9	27 17	14	18 18	2	8 .	56 72	61.5 E
MARYLAND	02/16/03	61-66	L	24 23	65 57	.369	3	16	.188	10	19	.526	16	22	38 45	41.0 37.2	22	11	17 21	6	8	61 66	66.6 62.1
at Georgia Tech	2/19/03	56-86	L	16 29	51 65	.314	3	9	.333	21	33 29	.636 .655	14	22 25	36 44	40.8 37.5	22 27	6 17	27 21	4	0 .	56 86	66.2 63.1
at Virginia	2/23/03	54-63	L	20 19	56 52	.357	0 7	9	.000	14	20 29	.700 .621	19	22 18	41	40.8 37.4	20 20	11	15 13	2	6	54	65.7 63.1
DUKE	02/27/03	49-70	L	17 23	45 50	.378 .460	3 5	6	.500 .417	12	19 23	.632 .826	7	19 24	26	40.2 37.3	21 19	6	24 21	0	7 .	49 70	65.0 63.4
CLEMSON	03/02/03	68-59	W	23 24	52 66	.442	4	9	.444	18	27 8	.667		28 20	40	40.2	11 22	11 15	15 13	1	6	68	65.1 63.2
Georgia Tech	03/08/03	59-64	L		65 60	.400	2	11	.182	5 20	10	.500 .667	14	29 28	43 43	40.3 37.4	21	8 9	15 10	3	6	59	64.9 63.2
FLA INT'L	03/20/03	77-51	W	32 21	69 67	.464	3 4	10 20	.300	10	18	.556	17	30 20	47 36		10	17 11	9		0 .	77 51	65.3 62.8
at Auburn	3/23/03	57-68	L	24 25	61 59	.393	3	11 24	.273	6	11	.633 .545 .714	17	23 24		40.5 37.4		13	13 12	1	8	57	65.1 63.0
Florida State Opponents FLORIDA STATE:	- 1	1952 1890		684 1	775		148		.271	374	559	.669	395	7261	121	37.4	594	389		34 26	5718	90	63.0

**FLORIDA STATE:** Games played: 30; Points/game: 65.1; FG Pct: 40.4; 3FG Pct: 27.1; FT Pct: 65.5; Rebounds/game: 40.5; Assists/game: 11.4; Turnovers/game: 18.5; Assist/turnover ratio: 0.6; Steals/game: 9.0; Blocks/game: 3.5 **OPPONENTS:** Games played: 30; Points/game: 63.0; FG Pct: 38.5; 3FG Pct: 31.2; FT Pct: 66.9; Rebounds/game: 37.4; Assists/game: 13.0; Turnovers/game: 19.4; Assist/turnover ratio: 0.7; Steals/game: 8.9; Blocks/game: 2.8



### Alabama State vs Florida State 11/22/02 8:00 pm at the Tallahassee-Leon County Civic Center

VIS	ITOR	S: Ala	bam	a State							
## Player	fg-	a 3fg-a	ft-a	o-d-tot	pf	tp	α	to	blk	s	min
32 Jackson, Shameka	f 6-1	5 Ö-0	7-8	1-1-2	5	19	0	2	0	1	18
34 Pouncey, Vicki	f 0-	0 0-0	0-0	0-1-1	3	0	0	1	0	0	12
34 Pouncey, Vicki 52 Browning, Stephanie	c 3-	5 0-0	3-6	2-2-4	3	9	0	2	0	1	24
05 West Jawanda	g 2-	5 0-0	2-2	0-3-3	3	6	2	6	0	1	27
15 Lewis, Chrishutta	g 2-	6 2-5	0-1	1-0-1	5	6	0	4	0	2	21
04 Brown,Rhonda	ິ 2-	9 2-7	0-0	2-2-4	1	6	1	0	0	0	1.5
14 Thomas LaTasha	0-	4 0-4	1-2	1-0-1	2	ĩ	i	3	Õ	Õ	12
20 Jones,Shani	Ō-	3 0-3	0-0	0-2-2	ī	Ó	2	ĩ	Õ	Õ	10
21 Davis, Brandy	į.	2 0-0	0-1	2-3-5	3	2	3	2	Õ	3	22
25 Coleman, Frantina	4-	6 3-5	1-3	0-0-0	4	12	Õ	4	Ĭ	2	19
33 Harris Tawana	0-	2 0-0	0-0	0-0-0	1	0	Õ	2	2	ō	6
35 Hinton, Sophia	Ō-	1 0-0	0-0	1-1-2	i	Ō	Ō	ō	ō	Õ	12
54 Norris,Tamara	Ō-	0 0-0	0-0	0-0-0	i	Õ	Õ	2	Õ	Õ	2
TEAM	٠	- 00	- •	1-1-2	•	·	•	-	•	•	-
Totals	20-5	8 7-24	14-23	11-16-2	73	361	9	29	3	10	200

TOTAL FG% 1st Half: 7-24 29.2% 2nd Half: 13-34 38.2% Game: 34.5% DEADBLI 23-Pt. FG% 1st Half: 24-9 22.2% 2nd Half: 5-15 33.3% Game: 29.2% REBNDS 1st Half: 4-8 50.0% 2nd Half: 10-15 66.7% Game: 60.9% 3,1

	HOME IEAM: Florida State 1-0												
##	Player .	fg-a	3fg-a	ft-a	o-d-tot		tp	α	to	blk	s	min	
20	Vujas,Katelyn	f 2-4	Ŏ-0	0-0	0-6-6		4	0	3	0	2	26	
31	Adeduntan, Ganiyat	f 7-12	5-6	4-4	3-3-6	3	23	1	2	0	2	28	
05	Moore,Trinetta '	c 0-0	0-0	2-2	1-2-3	3	2	0	0	0	2	9	
12	Johnson, Holly	g 0-3	0-2	5-6	0-2-2	0	5	2	5	0	2	28	
	Morris, Tasheika	g 3-8	1-3	2-3	2-2-4	4	9	1	0	0	0	16	
01	Liljestrand, Linnea	1-3	0-0	1-2	0-1-1	1	3	1	4	1	0	15	
02	Neely,LaQuinta	2-3	0-0	0-0	0-2-2	3	4	6	6	0	1	25	
11	Sutton, Angela	3-3	0-0	0-0	0-0-0	0	6	1	0	0	0	3 7	
14	Houston, Francine	1-2	0-0	1-3	0-1-1	2	3	2	0	0	0	7	
	Linguist, Hannah	1-2	0-0	5-6	1-1-2	1	7	0	2	1	0	9	
42	Choice Genesis	7-12		5-10	4-7-11	2	19	1	3	0	3	24	
44	Bradley,Lauren	1-1	0-0	2-2	1-0-1	0	4	1	0	0	2	10	
	TEAM				1-3-4								
	Totals	28-53	6-112	27-38	13-30-4	32	189	16	25	2	14	200	

TOTAL FG% 1st Holf: 9-21 42.9% 2nd Holf: 19-32 59.4% Game: 52.8% DEADBLL 3-Pt. FG% 1st Holf: 3-8 37.5% 2nd Holf: 3-3 100% Game: 54.5% REBNDS F Throw% 1st Holf: 13-15 86.7% 2nd Holf: 14-23 60.9% Game: 71.1% 6,3

Alabama State 20 41 61 Florida State 34 55 89

2003-2004 FLORIDA STATE UNIVERSITY WOMEN'S BASKETBALL

# Georgia State vs Florida State 11/23/02 8:00 pm at the Tallahassee-Leon County Civic Center VISITORS: Georgia State 1-1

	Visitoks, Georgia state 1-1											
##	Player	fa-a	3fg-a	ft-a	o-d-tot	pf	tp	α	to	Ыk	s	min
01	Edwards,Kara	f 5-14	Ĭ-3	0-0	4-3-7	'2	11	1	3	2	1	32
43	Coates, Holly	f 6-11	0-0	0-0	3-7-10	2	12	1	5	1	1	36
51	Rogers, Evita	c 4-6	2-2	2-4	4-3-7	4	12	0	2	0	4	22
00	Miller, Ángelina	g5-19	1-4	6-7	1-2-3	2	17	1	4	0	0	40
03	Hartman, Patechia	g 1-5	0-0	0-0	0-4-4	4	2	6	9	0	2	28
10	Tisdale, Yvette	2-3	0-0	0-0	1-3-4	2	4	1	0	1	1	21
23	Strickland, Ashley	0-0	0-0	0-0	0-0-0	0	0	0	0	0	0	4
35	Neely,Andrea '	0-0	0-0	0-0	0-0-0	0	0	0	0	0	0	1
	Thomas, Monica	1-4	0-2	0-0	1-0-1	3	2	2	2	0	0	14
45	Merriweather, Dee De	ee	0-0	0-0	0-00	)-0-	-01	0	0	1	0	0
2												
	TEAM				2-1-3							

Total FG% 1st Half: 13-32 40.6% 2nd Half: 11-30 36.7% Game: 38.7% DFADBIL

TOTAL FG% 1st Half: 13-32 40.6% 2nd Half: 11-30 36.7% Game: 38.7% DEADBL 3-Pt. FG% 1st Half: 2-6 33.3% 2nd Half: 2-5 40.0% Game: 36.4% REBNDS F Throw 1st Half: 3-4 75.0% 2nd Half: 5-7 71.4% Game: 72.7% 0,2

	HOME TEAM: Florida State 2-0												
##	Player	fg-a	3fq-a	ft-a	o-d-tot	pf	tp 6	α	to	blk	S	min	
20	Vujas,Katelyn	f 3-5	Ŏ-0	0-0	1-4-5	'2	6	0	3	0	0	27	
31	Adeduntan, Ganiyat	f 4-12	2-5	0-1	1-4-5	3	10	1	0	1	1	27	
	Morris, Tasheika	f 7-17	1-4	4-4	1-4-5	2	19	3	2	2	4	34	
	Moore, Trinetta	c 0-1	0-0	0-3	0-2-2	3	0	1	2	1	0	20	
	Johnson, Holly	g 1-5	0-0	5-8	0-2-2	1	7	4	3	0	2	34	
01	Liljestrand, Linnea	1-2	1-1	0-0	0-0-0	0	3	0	0	0	0	7	
02	Neely,LaQuinta	2-4	0-0	0-0	2-3-5	0	4	3	3	0	4	19	
34	Neely,LaQuinta Linquist,Hannah	0-0	0-0	0-0	0-0-0	1	0	0	0	0	0	1	
42	Choice.Genesis	9-16	0-0	2-2	4-4-8	4	20	1	2	0	1	27	
44	Bradley,Lauren	2-2	0-0	0-0	1-0-1	0	4	0	0	0	1	4	
	TEAM "				3-1-4								
	Totals	29-64	4-101	1-18	13-24-3	71	573	13	15	4	13	200	

TOTAL FG% 1st Holf: 13-36 36.1% 2nd Holf: 16-28 57.1% Gome: 45.3% DEADBLL 3-Pt. FG% 1st Holf: 2-6 33.3% 2nd Holf: 2-4 50.0% Gome: 40.0% REBNDS F Throw% 1st Holf: 4-10 40.0% 2nd Holf: 7-8 87.5% Gome: 61.1% 4,1

 Georgia State
 31
 29
 60

 Florida State
 32
 41
 73

# Florida State vs Florida 11/26/02 7:00 pm at Gainesville, FL - O'Connell Center

		VISITOR	S: Flo	rida	State	2-	1					
05	Player Moore,Trinetta Morris,Tasheika	fg-a f 3-6	3fg-a 0-0	ft-a 2-4	o-d-tot 3-0-3 2-5-7	pf 3	tp 8	a 1 3	to 2 2	Ыk 0 0	s 0 0	min 14 37
	,											

	20 Vujas,Katelyn 12 Johnson,Holly 31 Adeduntan,Ganiyat 01 Liljestrand,Linnea 02 Neely,LaQuinta 42 Choice,Genesis 44 Bradley,Lauren TEAM Totals	8-16 2-9 0-8 0-0 3-5 3-5 2-6	0-0 1-3 0-1 0-0 0-0 0-0 0-0	0-0 2-5 0-0 0-0 4-4 0-1 5-6	5-9-14 0-4-4 2-1-3 0-0-0 0-0-0 1-6-7 4-2-6 1-2-3	3 16 2 7 2 0 0 0 4 10 2 6 2 9	4 4 0 0 1 1 0	4 2 5 0 2 2 0 1	1 0 0 0 0 4 1		
-	lotals	26-/ I	3-131	4-22	18-29-4	/2269	14	20	6	3	200
	TOTAL FG% 1st Half: 0-0 0. 3-Pt. FG% 1st Half: 0-0 0. F Throw % 1st Half: 0-0 0.	0%	2nd H	alf: 3-	6-71 36.6 13 23.1% 4-22 63.6	Gam	e: 23	3.1%		REE	DBLL SNDS 0
-	ш	ME 1	EAM	. Ela	orida 3	۰					
	## Player 12 Tara Taylor 33 Bernice Mosby 55 Vanessa Hayden 05 Kelly Stevenson 11 Sarah Lowe 13 Trish Patterson 21 Danielle Santos 23 Tamia Williams 32 Brittany Davis 34 Daila Eshe TEAM	fg-a 0-3 9-15 8-12 9 0-1 3-11 0-0 7-13 0-5 1-3	3fg-a 0-2 1-1 0-0 0-1 1-5 0-0 2-4 0-2 0-0 0-0	ft-a 4-4 0-4 2-2 0-0 4-4 0-0 3-4 2-2 2-3 1-2	o-d-tot 0-3-3 6-7-13 3-7-10 0-0-0 1-4-5 0-0-0 1-2-3 0-2-2	pf tp 3 4 1 19 4 18 1 0 3 11 0 0 1 19 2 2 4 4 3 3					
	TOTAL FG% 1st Half: 0-0 0. 3-Pt. FG% 1st Half: 0-0 0. F Throw % 1st Half: 0-0 0.	0%	2nd H	alf: 4-	9-66 43.9 15 26.7% 3-25 72.0	Gam	e: 2	5.7%			DBLL SNDS 2
	Florida State Florida FSU - Technical Foul at	2: 3: 4:12 c	2 3 of seco	47 47 ond h	80						

# Wright State vs Florida State 11/29/02 7:00 pm at the Tallahassee Leon County Civic Center

		S: Wright						
## Player	fa-a	3fg-a Ff-a	o-d-tot pf	tp (	a to	blk	s	min
13 Bussan, Katie	f 7-11	3-6 6-7	2-3-5 1	23	2 3	1	0	33
50 Ott, Angie	f 1-4	1-2 2-2	0-3-3 5	5	1 3	0	1	23
10 Webb, Tiffany	q6-13	2-46-10	2-1-3 4	20	0 7	0	5	35
11 Agee,Kendrá	ğ 1-1	0-0 0-0	0-1-1 2	2	3 6	0	0	17
11 Agee,Kendrá 22 Ransdell,Jill	g 1-6	1-4 2-2	0-4-4 3	5	3 4	0	0	30
25 Mays,Rhea	2-6	2-5 0-0	0-0-0 4	6	0 4	0	1	16
41 Krueger, Kristin	2-3	0-0 0-0	1-2-3 2	4	12	0	0	18
42 Glance, Dori	0-0	0-0 0-0	0-1-1 1	0 (	0 0	0	0	2
53 Gray,lesha	0-2	0-1 4-10	0-7-7 4	4	3 3	2	1	26
TEAM			0-4-4					
Totals	20-46	9-2220-31	5-26-3126	69 1	3 32	3	8	200

TOTAL FG% 1st Half: 12-27 44.4% 2nd Half: 8-19 42.1% Game: 43.5% DEADB. 3-Pt. FG% 1st Half: 5-13 38.5% 2nd Half: 4-9 44.4% Game: 40.9% REBND. 1st Half: 6-8 75.0% 2nd Half: 14-23 60.9% Game: 64.5%

HOME TEAM: Florida State 3-1												
##	Player	fg-a	3fg-a	ft-a	o-d-tot		tp	α	to	Ыk	S	min
20	Vujas,Katelyn	f 2-4	Ŏ-0	0-0	0-1-1	'5	4	1	1	0	0	13
33	Morris, Tasheika	f 6-10	0-0	0-0	2-1-3	0	12	1	5	0	5	30
05	Moore,Trinetta	c 2-6	0-0	0-3	3-4-7	5	4	2	0	0	1	18
02	Neely,LaQuinta	g6-11	0-0	5-7	3-4-7	3	17	2	3	0	5	28
12	Johnson, Holly	g 0-2		2-4	1-5-6	4	2	5	3	0	2	22
01	Liljestrand, Linnea	3-9	1-2	6-8	2-0-2	1	13	0	1	0	4	19
- 11	Sutton, Angela	0-0	0-0	1-2	0-11	3	1	0	1	0	1	3
14	Houston, Francine	1-2	0-0	3-4	0-1-1	1	5	1	2	0	1	13
31	Adeduntan, Ganiyat	3-6	0-1	0-0		2	6	2	1	0	2	15
34	Linguist, Hannah	0-0	0-0	0-0	0-1-1	1	0	0	3	0	0	7
42	Choice, Genesis	6-11	0-0	1-5	2-7-9	1	13	1	2	0	1	24
44	Bradley,Lauren	1-2	0-0	5-5	0-2-2	1	7	0	0	0	0	8
	TEAM "				1-2-3							
	Totals	30-63	1-32	23-38	14-29-4	32	784	15	22	0	22	200

TOTAL FG% 1st Holf: 14-31 45.2% 2nd Holf: 16-32 50.0% Game: 47.6% DEADBU 3-Pt. FG% 1st Holf: 0-2 0.0% 2nd Holf: 1-1 100% Game: 33.3% F Throw% 1st Holf: 15-25 60.0% 2nd Holf: 8-13 61.5% Game: 60.5%

Wright State 35 34 69 Florida State 43 41 84

# Indiana vs Florida State 12/03/02 7:00 pm at the Tallahassee-Leon County Civic Center

	VISITORS: Indiana 3-2											
ŧ	Player	fg-a	3fg-a	ft-a	o-d-tot	pf	tp	α	to	blk	S	min
1	Hartman, Jill	f Ö-6	Ŏ-4	0-0	1-2-3	1	tp 0	0	1	0	0	19
3	Eckart, Lisa	f 2-7	0-2	0-0	2-3-5	0	4	0	1	0	0	18
)	Hawkins, Angela	c 3-10	0-0	2-2	3-6-9	4	8	1	5	0	1	18
1	DeMuth, Jenny	g 1-4	0-1	0-0	2-1-3	1	2	0	2	1	0	10
3	Bodine, Kristen	q 0-3	0-1	0-0	0-3-3	1	0	1	4	0	0	22
3	Valentin, Cyndi	3-9	0-1	1-1	2-2-4	5	7	0	4	0	3	26
)	Kullberg,Kali	2-4	0-0	0-0	1-0-1	0	4	2	0	0	0	18
)	Salters,Mesha	1-3	0-0	0-0	11-2	2	2	0	1	0	1	9
2	Williams.April	2-7	1-3	3-4	0-0-0	0	8	1	1	0	2	20
2	Skapin, Állison	3-5	0-0	0-0		0	6	0	0	0	0	12
1	Asubuhi Khisha	1-2	0-0	0-0	0-0-0	0	2	0	0	0	0	7
5	Branson,Brigett	1-5	1-3	1-2	2-4-6	2	4	0	0	0	1	17
1	Gathing, Jamie	0-0	0-0	0-0	1-0-1	0	0	0	1	0	0	4
	TEAM				1-2-3							
	Totals	19-65	2-15	7-91	7-25-42	16	47	5	20	1	8	200

TOTAL FG% 1st Half: 7-33 21.2% 2nd Half: 12-32 37.5% Game: 29.2% DEADBLL 3-Pt. FG% 1st Half: 0-9 0.0% 2nd Half: 2-6 33.3% Game: 13.3% REBNDS FThrow% 1st Half: 3-3 100% 2nd Half: 4-6 66.7% Game: 77.8% 1,1	
HOME TEAM: Florida State 4-1	
## Player	
1   1   2   2   2   2   2   2   2   2	
3  Adeduntan Ganivat	
42 Choice,Genesis 1-3 0-0 0-0 1-3-4 1 2 0 1 1 1 16 44 Bradley,Lauren 2-5 0-0 2-2 0-1-1 2 6 0 0 2 0 14 TEAM	
Totals	
TOTAL FG% 1st Half: 14-33 42.4% 2nd Half: 9-23 39.1% Game: 41.1% DEADBLL 3-Pt. FG% 1st Half: 1-5 20.0% 2nd Half: 0-3 0.0% Game: 12.5% REBNDS F Throw% 1st Half: 3-4 75.0% 2nd Half: 8-12 66.7% Game: 68.8% 3	
Indiana 17 30 47 Florida State 32 26 58	

# Florida State vs South Florida 12/07/02 7:00 PM at USF Sun Dome - Tampa, Florida

	SITORS								1.11		
## Player		Stg-a	tt-a	o-d-tot		tp 9	a	to	blk	S	min
20 Vujas,Katelyn	f 2-8			-12-13	`2					1	34
05 Moore,Trinetta	c 8-11	0-0	4-5	5-7-12	2	20	0	1	0	0	23
02 Neely,LaQuinta	g 5-8	0-0	2-3	0-4-4	2	12	1	3	0	1	31
12 Johnson, Holly	q 1-4	1-3	4-4	0-1-1	2	7	4	4	- 1	1	29
33 Morris, Tasheika	g2-11	0-4	5-5	3-6-9	4	9	2	4	0	3	32
01 Liljestrand, Linnea	0-0	0-0	0-0	0-0-0	0	0	0	1	0	0	- 1
11 Sutton, Angela	1-5	0-0	2-3		3	4	2	4	Õ	2	14
14 Houston, Francine	0-0	0-0	0-0	0-0-0	2	0	ō	0	Õ	ō	- 1
31 Adeduntan, Ganiyat	1-5	0-0	3-4	3-0-3	2	5	i	ī	Õ	Õ	13
42 Choice, Genesis	3-5		0-0	2-0-2	ã	6		ż		ŏ	. 9
44 Bradley,Lauren	3-4	0-0	4-4	1-3-4		10	ò	3	ň	ĭ	13
TEAM	5 4	0 0		2-2-4	_	10	٠	J	·	•	10
Totals	26-61	1 7	00 00	17-35-5	20	-00	1 4	٠,	,	9	200

TOTAL FG% 1st Half: 15-33 45.5% 2nd Half: 11-28 39.3% Game: 42.6% DEADBU 3-Pt. FG% 1st Half: 0-2 0.0% 2nd Half: 1-5 20.0% Game: 14.3% REBNDS F Throw % 1st Half: 9-12 75.0% 2nd Half: 20-26 76.9% Game: 76.3%

 Totals
 27-56
 8-2216-295-24-2932
 78 20 21
 6 17
 200

 TOTAL FG%
 1st Half: 15-30 50.0%
 2nd Half: 12-26 46.2%
 Game: 48.2%
 DEADBLE 3-PF FG%
 1st Half: 6-13 46.2%
 2nd Half: 5-12 41.7%
 Game: 36.4%
 REBNDS

 F Throw%
 1st Half: 6-13 46.2%
 2nd Half: 10-16 62.5%
 Game: 55.2%
 2

Florida State 39 43 82 South Florida 39 39 78

### Florida State vs Akron 12/15/02 2 p.m. at JAR Arena- Akron, Ohio

TOTAL FG% 1st Half: 13-28 46.4% 2nd Half: 15-33 45.5% Game: 45.9% DEADBLE 3-Pt. FG% 1st Half: 3-10 30.0% 2nd Half: 3-8 37.5% Game: 33.3% REBNDS F Throw % 1st Half: 2-4 50.0% 2nd Half: 11-14 78.6% Game: 72.2% 1,2

## Player | Flam: Altron 1-6 | F

	2002-03 review
01 CARTER, Katrina 0-0 0-0 0-0 0-0 0 0 0 0 0 0 0 1 1 0 HEMMEIGARN, L 6-13 4-6 2-2 0-1-1 4 18 0 2 0 0 27 20 CARANFA, Erica 0-1 0-0 0-0 0-0-0 0 0 0 0 0 0 0 3 23 MARCO, Krissy 1-3 0-0 0-0 1-0-1 0 2 1 0 0 0 5 25 JOHNSON, Kaegan 2-5 0-0 0-0 0-1-1 5 4 1 1 0 2 10 34 BIACK, Jessica 0-0 0-0 0-0 0-1-1 5 4 1 1 0 2 10 34 BIACK, Jessica 0-0 0-0 0-0 0-0 0-0 0 0 0 0 0 0 2 2 42 BOOMS, Kristy 0-1 0-0 0-0 1-0-1 0 0 0 4 0 0 13 52 CREWS, Marry 0-1 0-0 0-0 1-0-1 0 0 0 4 0 0 13 52 CREWS, Marry 0-1 0-0 0-0 1-0-1 0 0 0 0 0 0 0 1 1 TEAM 1 1 10 200 TOTAL FG% 1st Half: 10-25 40.0% 2nd Half: 9-31 29.0% Game: 33.9% REBNDS F Throw % 1st Half: 4-4 100% 2nd Half: 9-31 29.0% Game: 66.7% REBNDS F Throw % 1st Half: 4-4 100% 2nd Half: 0-2 0.0% Game: 66.7% REBNDS F Throw % 1st Half: 4-4 100% 2nd Half: 0-2 0.0% Game: 66.7%	Connecticut vs Florida State  12/30/02 7:00 pm at the Tallahassee-Leon County Civic Center  VISITORS: #2 Connecticut 11-0  ## Player
Florida State vs Jacksonville 12/18/02 7:05 p.m. at Jacksonville, Fla.; Swisher Gymnasium	TOTAL FG% 1st Holf: 1-5-32 46.9% 2nd Holf: 14-35 40.0% Game: 43.3% DEADBLI 3-Pt. FG% 1st Holf: 2-6 33.3% 2nd Holf: 2-15 13.3% Game: 19.0% REBNDS F Throw % 1st Holf: 7-977.8% 2nd Holf: 5-9 55.6% Game: 66.7% 2.1
## Player	## Player fg-0 3fg-0 ff-0 o-d-lot pf tp 0 to blk s min fg-0 3fg-0 ff-0 o-d-lot pf tp 0 to blk s min fg-0 3fg-0 ff-0 o-d-lot pf tp 0 to blk s min fg-0 3fg-0 ff-0 o-d-lot pf tp 0 to blk s min fg-0 3fg-0 ff-0 o-d-lot pf tp 0 to blk s min fg-0 strength fg-0 ff-0 ff-0 ff-0 ff-0 ff-0 ff-0 ff-0
HOME TEAM: Jacksonville 2-5 ## Player	Connecticut 39 35 74 Florida State 26 29 55
11 WOODMAN, Laurenf Y-4 & 0-0 0-0 0-0 '1 2 0 5 0 1 28 45 SUNGY, Kat f 6-11 0-0 2-2 1-5-6 3 14 1 3 0 1 37 4 DONNELL, Kara c 2-6 0-0 3-4 6-5-11 1 7 3 1 1 2 28 22 RICHARDS, Lexie g 5-10 3-8 0-0 0-2-2 2 13 0 4 0 0 40 24 MCDONALD, Katie g 0-4 0-2 1-4 1-3-4 2 1 5 7 1 1 33 12 BRAZZELL, Jenny 0-0 0-0 0-0 0-1 1 1 0 2 1 0 0 10 23 EDDY, Tara 2-4 2-3 0-0 0-1-1 1 6 1 1 0 0 8 34 McMILLIAN, Veronique 4-7 0-1 0-1 1-3-4 2 8 1 4 0 1 16 TEAM	Florida State vs Wake Forest 01/02/03 7:00 pm at Winston-Salem, NC (Joel Coliseum)  VISITORS: Florida State 8-3, 1-0 ACC ## Pleyer fg-a 3fg-a ft-a o-d-tot pf tp a to blk s min 33 Morris, Tasheika f 4.9 1-6 2.2 1-2-3 1 11 1 1 0 0 24
Totals	33 Morris, Iasheika f
12/21/02 5:05 pm MST at Flagstaff, Ariz. (Rolle Activity Center)	Totals
## Player   fg-a 3fg-a fr-a o-d-tot pf   fp a to blk s min   20 Vujas,Katelyn   f1-9 0-0 0-0 0-6 3 2 0 6 0 0 21   33 Morris,Tasheika   f8-20 1-4 4-6 4-1-5 4 21 0 5 1 3 28   05 Moore, Irinetta   c 4-6 0-0 0-2 -2-4 3 8 0 2 0 0 14   02 Neely,LaQuinta   g6-6 0-0 0-0 1-3-4 2 12 1 2 0 1 29   12 Johnson, Holly   g1-3 0-1 2-2 1-1-2 3 0 4 2 2 1 0 29   10 Lilestrand,Linnea   11 Sutton,Angela   2-6 0-0 0-2 3 2-1-3 2 6 2 2 0 3 19   31 Adeduntan,Ganiyat   2-6 0-0 2-3 2-1-3 2 6 2 2 0 3 19   31 Adeduntan,Ganiyat   2-6 0-0 2-3 2-1-3 2 6 2 2 0 3 19   31 Adeduntan,Ganiyat   2-7 0-8 1-8 14-1720-25-451669   62 2 6 7 200   10 1 1	Fibrow %   1st Half: 2-3 66.7%   2nd Half: 9-16 56.3%   Game: 57.9%   2
## Player fg-a 3fg-a fr-a o-d-tot pf fp a to blk s min 11 Rhodes, Alexis f 3-6 1-2 2-2 1-4-5 5 9 4 1 3 1 27 33 Delfoog, Mica c 1-8 0-1 0-0 2-0-2 5 2 0 1 0 1 14 12 Foster, Lindsey g8-12 5-7 6-6 1-2-3 0 27 6 4 0 0 39 32 Tolbert, Lacey g7-12 1-2 1-3 0-3-3 1 16 1 1 0 4 23	Florida State 28 35 63 Wake Forest 24 37 61
42 Snitker, Jen g 4-8 1-1 3-4 1-3-4 1 12 0 1 0 2 17 03 Robinson, Heather 1-5 0-1 2-2 1-1-2 0 4 0 3 1 0 10 10 Diaz, Teresa 0-0 0-0 0-0 0-0 0 0 0 0 0 0 0 +	UCF vs Florida State 01/05/03 3:00 pm at the Tallahassee-Leon County Civic Center
13 Winkfield, Kim 0-1 0-0 2-2 0-3-3 1 2 1 3 0 1 13 20 Dixon, Joy 2-10 1-3 0-0 1-0-1 2-5 5 1 0 0 28 44 Biswanger, Kim 0-0 0-0 0-0 0-0 0 0 0 0 0 0 0 5 5 1 Jackson, Courtney 1-2 0-0 0-0 3-3-6 1 2 2 2 0 0 24 TEAM Totals	## Player fg-a 3fg-a ft-a o-d-tot pf tp a to blk s min on O Paige,Erin f 4-10 0-0 1-1 2-4-6 4 9 1 4 0 0 27 21 Allen, Takira f 3-9 0-0 3-6 3-5-8 4 9 1 8 0 1 27 0.4 Roberts, Ali c 1-2 0-0 1-1 1-1-1-2 0 3 0 3 0 0 0 22 0 1 Scala, Desirica g 2-4 1-2 0-2 1-2-3 0 5 2 3 0 0 0 2 25 24 Smith, Shayla g 1-5 1-2 0-0 0-1-1 1 3 2 4 1 1 29 2 2 2 5 3 3 1 2 3 2 4 1 2 2 2 5 2 2 5 3 3 3 2 3 2 2 5 5 2 3 2 3

	HOME TRAM. Florida Como O O
te Civic Center	HOME TEAM: Florida State 9-3 ## Player fp-3 fp-3 fr-1 fa - ad-4tot fp fp a to blk s min 20 Vujas,Katelyn f 1-7 0-0 2-2 1-4-5 1 4 7 2 1 1 26 33 Morris,Jasheika f 5-10 3-6 0-0 2-3 2-3-5 1 1 3 1 0 0 1 25 50 Moore,Frinetta c 5-8 0-0 2-3 2-1-3 3 12 0 0 2 0 20
to blk s min 6 1 2 34 2 0 2 32 2 1 0 27 2 1 0 36 2 1 0 36 1 0 0 4 0 0 0 1 0 0 0 5 0 0 0 7 1 1 2 18	O2 Neely,LoQuinta g 0.5 0.0 0.0 2.3.5 0 0 5 2 1 0 26 11 Sulton,Angela g 3.5 0.0 2.3 1.0-1 1 8 0 1 0 1 21 01 Liljestrand,Linnea 0.3 0.3 0.0 0.0-0 3 0.0 0 0 0 4 12 Johnson,Holly 1.4 0.2 0.0 0.0-0 1 2 4 0 1 1 1 8 14 Houston,Francine 0.0 0.0 0.0 0.1 2.4 0 1 1 1 8 14 Houston,Francine 0.0 0.0 0.0 0.1 0.0 1 0 0 0 0 4 31 Adeduntan,Ganiyat 6-12 3.4 1.2 2.1-3 0 16 1 0 0 0 1 23 34 Linquist,Hannah 0.0 0.0 0.0 0.0 1 0.0 1 1 0 0 1 23 34 Enquist,Genesis 2.7 0.0 3.4 2.3.5 2 7 1 2 0 2 17 44 Bradley,Lauren 4.5 0.0 7.8 4.2.6 0 1.5 1 1 0 1 15 TEAM TEAM 2.7-66 6-1517-2218-21-391477 20 10 5 8 200
1 7 4 8 200 .3% DEADBLL .0% REBNDS	TOTAL FG% 1st Half: 10-31 32.3% 2nd Half: 17-35 48.6% Game: 40.9% DEADBLL 3-Pt. FG% 1st Half: 3-8 37.5% 2nd Half: 3-7 42.9% Game: 40.0% REBNDS F Throw% 1st Half: 7-10 70.0% 2nd Half: 10-12 83.3% Game: 77.3% 2
.7% 2,1	Florida State 30 47 77
to blk s min 0 1 0 32 2 0 2 33 2 0 0 8 1 0 4 24	NC State vs Florida State 01/08/03 7:00 pm at the Tallahassee-Leon County Civic Center
2 1 2 23	VISITORS: NC State 6-8, 1-2 ACC ## Player fg-a 3fg-a ft-a o-d-tot pf tp-a to blk s min
0 0 1 1 2 0 26 5 0 0 20 0 0 0 2 0 1 0 17 1 2 0 14 4 7 8 200 4% DEADBLL 2% REBNDS 5,1	## Player   50 - 3fra - 14 - 0-4 tot pf   10 a to blk s min   50 Chones, Kagyla   14 O-10 0-0 0-1-1 2 2 0 5 0 0 11   50 Chones, Kagyla   14 O-10 0-0 0-1-1 2 2 0 5 0 0 37   14 Rivers, Nanna   9 0-1 0-0 0-1-1 0 0 1 2 0 0 20   31 Labador, Amelia   9 4-8 3-3 0-0 0-0-0 3 11 1 4 0 0 33   15 Labador, Amelia   9 4-8 3-3 0-0 0-0 0-0 1 6 0 1 0 0 10   12 0 0 20   13 Labador, Amelia   15 Labador,
	TOTAL FG% 1st Holf: 14-30 46.7% 2nd Holf: 9-25 36.0% Game: 41.8% DEADBLL 3-7h. FG% 1st Holf: 3-6 50.0% 2nd Holf: 3-7 42.9% Game: 46.2% REBNDS F Throw% 1st Holf: 1-1 100% 2nd Holf: 2-2 100% Game: 100% 0,1
est	HOME TEAM: Florida State 10-3, 2-0 ACC
oliseum)  lo blk s min 1 0 0 24 1 0 0 17 4 1 1 25 4 0 1 13 3 0 1 20 0 0 2 1 25 2 2 0 23 2 4 0 0 1 0 5 2 2 2 0 23 8 1 4 7 6 200	## Player
.1% DEADBLL .2% REBNDS .9% 2	Q
<b>C</b> to blk s min	North Carolina vs Florida State 01/12/03 2:00 pm at the Tallahassee-Leon County Civic Center
1 1 1 16 0 0 35 0 1 2 9 1 0 0 15 2 0 1 18 2 0 0 13 0 0 1 25 1 2 17 200 6% DEADBLL REBNDS 0%	## Player
	TOTAL FG% 1st Half: 11-28 39.3% 2nd Half: 15-29 51.7% Game: 45.6% DEADBLL 3-Pt. FG% 1st Half: 3-7 42.9% 2nd Half: 3-8 37.5% Game: 40.0% REBNDS F Throw% 1st Half: 8-11 72.7% 2nd Half: 8-10 80.0% Game: 76.2% 4
Civic Center	HOME TEAM: Florida State 10-4, 2-1 ACC           ## Player         fg-a 3fg-a         fr-a         o-d-tot pf         tp         a         to         blk         s         min           20         Vujas,Katelyn         f         2-5         0-0         0-0         0-0-4         4         4         2         6         1         1         28
to blk s min 4 0 0 27 3 0 0 22 5 4 1 1 29 2 0 1 21 0 20 0 1 1 1 2 0 0 0 0 1 1 1 2 0 0 0 0	33 Morris, Iosheika 14-14 2-5 4-4 3-1-4 0 14 2 4 0 3 37 0 Moore, Frinetta c 3-4 0-0 3-3 2-1-3 4 9 0 3 0 0 18 02 Neely, LoQuinta g 4-7 0-0 0-0 1-2-3 2 8 0 4 0 0 28 11 Sutton, Angela g 2-5 0-0 1-2 0-1-1 4 5 2 2 0 5 22 01 Liljestrand, Linnea 12 Johnson, Holly 1-2 0-0 0-0 0-0 0-0 1 0 0 0 0 0 1 1 4 Houston, Francine 0-0 0-0 0-0 0-0 1 0 0 0 0 0 1 0 13 14 Houston, Francine 0-0 0-0 0-0 0-0 0-0 0 0 1 0 13 14 Houston, Francine 0-0 0-0 0-0 0-0 0 0 0 1 0 0 2 0 17 3 14 Inquist, Hannah 0-0 0-0 0-0 0-0 0-0 0 0 0 0 0 0 0 2 1 1 1 1 2 1 1 1 1 1 1
8 3 7 200 .1% DEADBLL	3-Pt. FG% 1st Half: 2-4 50.0% 2nd Half: 0-4 0.0% Game: 25.0% REBNDS F Throw % 1st Half: 3-5 60.0% 2nd Half: 10-13 76.9% Game: 72.2% 3,1

2nd Half: 9-24 37.5% Game: 39.1% 2nd Half: 3-6 50.0% Game: 54.5% 2nd Half: 5-7 71.4% Game: 45.5%

TOTAL FG% 1st Half: 9-22 40.9% 3-Pt. FG% 1st Half: 3-5 60.0% F Throw % 1st Half: 0-4 0.0%

North Carolina Florida State

Florida State vs Maryland 01/16/03 7:00 p.m. at Comcast Center, College Park, Md.	11 Sutton,Angela g 2-4 0-0 2-6 2-2-4 4 6 1 2 0 2 19 01 Liljestrand,Linnea 1-2 0-1 0-0 0-0-0 1 2 0 0 0 0 8 12 Johnson,Holly 0-2 0-2 2-2 0-4-4 1 2 0 4 0 1 15 31 Adeduntan,Ganiyat 1-6 0-3 0-0 0-0-0 0 2 0 0 0 0 18 42 Choice,Genesis 1-5 0-0 2-2 3-2-5 1 4 0 1 0 1 16	30 Brown, Tonia g3-14 2-8 3-4 1-5-6 2 11 2 4 0 0 48 03 Brown, Bianca 0-2 0-2 0-0 0-1-1 3 0 1 4 0 0 19 04 Strunk, Liz 3-7 2-5 1-2 4-1-5 5 9 0 2 0 1 29 12 Bjorklund, Johanna 0-3 0-0 0-0 1-0-1 0 0 0 0 0 0 5 23 Evans, Keila 2-5 0-0 0-1 1-2-3 3 4 0 3 1 1 23
VISITORS: Florida State 11-4, 3-1 ACC           ## Player         fg-a 3fg-a ft-a o-d-tot of tp a to blk s min           11 Sutton, Angela         f1-6 0-0 0-0 1-3-4 1 2 4 3 0 3 26           33 Morris, Tasheika         f10-16 2-5 2-3 0-4-4 3 24 2 5 0 0 24	44 Bradley, Louren 4-4 0-0 2-3 3-0-3 2 10 0 4 0 0 15 TEAM 2-1-3 Totals	32 Johnson, Jennifer 2-6 0-1 0-0 0-2-2 4 4 1 3 0 3 17 TEAM 5-2-7 Totals
33 Morris, Tasheika f10-16 2-5 2-3 0-4-4 3 24 2 5 0 0 24 42 Choice, Genesis f 2-3 0-0 3-3 2-3-5 0 7 1 2 2 1 16 05 Moore, Trinetta c9-11 0-0 3-6 2-7-9 2 21 1 1 0 0 33 02 Neely, LaQuinta g 3-4 0-0 2-2 0-4-4 2 8 8 4 0 1 2-6 01 Liljestrand, Linnea 0-1 0-1 0-0 0-0-0 0 0 1 0 0 6	TOTAL FG% 1st Half: 9-25-36.0% 2nd Half: 11-33-33.3% Game: 34.5% DEADBLL 3-Pt. FG% 1st Half: 0-4.0.0% 2nd Half: 1-8 12.5% Game: 8.3% REBNDS F Throw 1st Half: 6-7 85.7% 2nd Half: 8-15-53.3% Game: 63.6% 4,1	TOTAL FG% 1st Half: 5-32 15.6% 2nd Half: 13-30 43.3% Game: 27.4% DEADBLL 3-Pt. FG% 1st Half: 2-12 16.7% 2nd Half: 4-8 50.0% Game: 23.3% REBNDS F Throw % 1st Half: 4-6 66.7% 2nd Half: 1-4 25.0% Game: 53.8% 4,2
12 Johnson, Holly 1-3 0-0 0-0 0-4-4 2 2 4 3 0 1 19 20 Vujas, Katelyn 3-6 0-0 0-0 2-5-7 2 6 3 3 0 0 21 31 Adeduntan, Ganiyat 1-4 1-2 0-0 0-0-0 0 3 0 1 0 0 10	Virginia 22 24 46 Florida State 24 31 55	HOME TEAM: Florida State 15-5, 7-2 ACC ### Player fg-a 3fg-a ff-a c-d-tot pf tp a to blk s min 20 Vujas,Katelyn f 4:12 0-0 4:40-10-10 3 12 1 2 0 1 43 33 Morris,Tasheika f 4:19 2:9 6:9 3-2-5 0 16 2 2 0 0 46
44 Bradley,lauren ' 1-2 0-0 1-2 1-1-2 0 3 0 1 2 0 19 TEAM Totals	Florida State vs #1/1 Duke University	05 Moore, Irinetta c 2-/ 0-0 0-0 6-1-/ 3 4 0 1 2 2 18 02 Neely, LaQuinta a 0-2 0-0 2-4 2-2-4 1 2 2 2 0 1 29
TOTAL FG% 1st Half: 14-28 50.0% 2nd Half: 17-28 60.7% Game: 55.4% DEADBLL 3-Pt. FG% 1st Half: 2-6 33.3% 2nd Half: 1-2 50.0% Game: 37.5% REBNDS F Throw% 1st Half: 3-4 75.0% 2nd Half: 8-12 66.7% Game: 68.8% 4	1-26-03 2:00 PM at Durham, N.C Cameron Indoor Stadium  VISITORS: Florida State 13-5 (5-2 ACC)	11 Sutton,Angela g 3-9 0-0 0-0 0-3-3 2 6 1 5 0 1 23 01 Liljestrand,Linnea 1-5 1-3 0-0 1-1-2 0 3 0 0 0 16 12 Johnson,Holly 1-4 0-1 3-5 1-7-8 0 5 2 6 0 0 36
HOME TEAM: Maryland 8-8, 2-3 ACC ## Player fa-a 3fa-a ft-a o-d-tot of to a to blk s min	## Player   fg-a 3fg-a ft-a o-d-tot pf tp a to blk s min 20 Vujas,Katelyn   f 3-7 0-0 2-4 2-3-5 0 8 2 2 0 0 30 05 Moore,Trinetta   c 3-5 0-0 0-2 3-0-3 0 6 0 2 0 1 15 02 Neely,LaQuinta   g 2-4 0-0 0-0 1-2-3 3 4 7 2 0 1 30	31 Adeduntan,Ganiyat   0.5 0.3 2.2 1-1-2 0 2 1 3 0 1 15   34 Linquist,Hannah   0.0 0.0 0.0 0.1-1 0 0 0 0 0 0 1   42 Choice,Genesis   2.7 0.0 2.3 4-4.8 2 6 0 3 4 1 23   44 Bradley,Lauren   1.5 0.0 4-6 6-1.7 4 6 0 2 0 2 25
54 Delvona Oliver c7-14 1-1 4-4 1-5-6 5 19 0 1 0 1 28 05 Terri Daniels g1-10 0-5 2-2 1-1-2 3 4 3 4 0 2 26 12 12 Visibility g1-10 0-0 0-0 0-0 0-0 1 4 5 2 0 5 34	11 Sutton,Angela g 1-4 0-0 4-6 0-1-1 2 6 2 0 0 1 17 33 Morris,Tasheika g6-21 3-8 1-2 0-1-1 2 16 1 2 0 2 35 01 Lilijestrand,Linnea 3-5 2-4 2-4 0-1-1 1 10 0 0 0 0 15	TEAM 1-6-7 Totals
21 Renneika Razor g6-14 2-2 1-1 4-1-5 2 15 2 3 2 8 36 25 Crystal Washington 1-2 0-0 0-0 0-1-1 1 2 0 0 0 0 0 5 32 Charmaine Carr 1-3 0-0 0-0 0-1-1 1 2 0 0 0 0 0 1 34 Anesia Smith 3-7 0-0 1-1 0-0-0 1 7 2 4 0 1 29	31 Adeduntan,Ganiyat 0-2 0-1 0-0 0-2-2 2 0 0 0 1 0 8 42 Choice,Genesis 1-2 0-0 0-0 1-1-2 0 2 0 1 1 0 14	TOTAL FG% 1st Half: 8-37 21.6% 2nd Half: 7-25 28.0% Game: 24.0% DEADBLL 3-P1. FG% 1st Half: 1-8 12.5% 2nd Half: 2-5 40.0% Game: 18.8% REBNDS F Throw % 1st Half: 9-10 90.0% 2nd Half: 5-6 83.3% Game: 69.7% 4,1
41 Chrissy Fisher 0-4 0-4 1-2 1-2-3 0 1 0 1 0 1 10 TEAM 2-3-5	44 Bradley,Lauren 2-5 0-0 1-1 2-2-4 3 5 0 2 1 0 20 TEAM 1-2-3 Totals	1ST 2ND OT OT2 OT3 TOT   Wake Forest
Totals	TOTAL FG% 1st Half: 12-29 41.4% 2nd Half: 11-30 36.7% Game: 39.0% DEADBLL 3-Pt. FG% 1st Half: 3-7 42.9% 2nd Half: 2-6 33.3% Game: 38.5% REBNDS F Throw % 1st Half: 5-9 55.6% 2nd Half: 7-12 58.3% Game: 57.1% 4,1	Florida State vs NC State
F Throw % 1st Half: 0-2 0.0% 2nd Half: 10-11 90.9% Game: 76.9% 2  Florida State 33 43 76	HOME TEAM: #1/1 Duke University 19-0 (7-0 ACC)  ## Player fg-a 3fg-a ft-a o-d-tot pf tp a to blk s min 33 leiss Tillis f12-21 1-4 5-5 2-6-8 2 30 3 5 1 1 36	2/9/03 2 p.m. at Reynolds Coliseum, Raleigh, N.C. VISITORS: Florida State 15-6, 7-3 ACC
Maryland 24 37 61	41 Michele Matyasovskyf 5-6 0-0 2-2 1-3-4 2 12 3 2 0 0 28 01 Mistie Bass c 2-2 0-0 2-2 0-3-3 2 6 0 0 0 1 15	## Player
Georgia Tech vs Florida State 2 01/20/03 4:30 pm at the Tallahassee-Leon County Civic Center	12 Vicki Krapohl g 3-4 2-3 0-0 0-4-4 2 8 4 2 0 3 31 20 Alana Beard g 3-9 0-3 1-2 0-5-5 4 7 4 3 0 1 26 0-3 Sheana Mosch 10 Lindsey Harding 1-2 0-0 2-4 2-0-2 3 4 2 0 0 0 16 24 Jessica Foley 3-5 1-3 0-0 1-1-2 2 7 4 0 0 0 13	11 Sutton, Angela
VISITORS: Georgia Tech 11-6, 0-5 ACC   ## Player   fg-a 3fg-a ft-a o-d-tot pf tp a to blk s min   f2-11   1-7 5-6 1-4-5 2 10 3 2 0 1 36   24 Slokes, Fallon   f2-12 0-0 0-0 1-1-2 1 4 0 1 0 2 25	31 Wynter Whitley 1-6 1-1 0-0 2-1-3 1 3 0 1 0 0 14 TEAM 1-3-4 Totals	12   Johnson, Holly
42 Guerrant Asniev T U-4 U-0 U-0 3-3-6 I U 4 U I U 2U	TOTAL FG% 1st Half: 13-29 44.8% 2nd Half: 19-29 65.5% Game: 55.2% DEADBLL 3-Pt. FG% 1st Half: 2-8 25.0% 2nd Half: 3-6 50.0% Game: 35.7% REBNDS	42 Choice, Genesis 1-3 0-0 0-3 1-2-3 1 2 0 1 0 0 17 44 Bradley, Lauren 0-2 0-0 0-0 0-1-1 3 0 0 1 0 1 13 TEAM 2-4-6 1
15 Harpring,Megan 0.5 0.1 0.0 1-1.2 2 0 0 1 0 0 24 32 Williams,Jessica 1-2 0-0 0-0 0-1-1 0 2 1 1 0 0 5 35 Terry,Kasha 4-8 0.0 1-2 1-3-4 2 9 0 2 3 1 20	F Throw % 1st Half: 9-11 81.8% 2nd Half: 3-4 75.0% Game: 80.0% 2,1  Florida State 32 31 63 #1/1 Duke 37 44 81	Totals
TEAM 1-3-4 Totals	Florida State vs Clemson	F Throw % 1st Half: 5-9 55.6% 2nd Half: 9-10 90.0% Game: 73.7% 2  HOME TEAM: NC State 10-12, 5-6 ACC
3-Pt. FG% 1st Half: 0-3 0.0% 2nd Half: 1-5 20.0% Game: 12.5% REBNDS F Throw% 1st Half: 5-8 62.5% 2nd Half: 5-6 83.3% Game: 71.4% 4,3	1/30/03 7:00 PM at Littlejohn Coliseum (Clemson, SC)	## Player fg-a 3fg-a ff-a o-d-tot pf tp a to blk s min 01 JAMES, Terah 2-10 0-4 2-3 3-2-5 3 6 3 0 0 4 35 14 RIVERS, Nanna 0-1 0-0 0-0 0-1 1 0 0 0 0 2 0 1 23 31 LABADOR, Amelia 0-2 0-1 0-2 1-0-1 0 0 1 0 0 0 19
## Player Fam: Florida State 12-4, 4-1 ACC  ## Player fg-a 3tg-a ft-a ord-tot pf tp a to blk s min  4 20 Vujas, Katelyn f 5-9 0-0 1-2 4-4-8 1 11 1 3 1 0 26  33 Morris, Tasheika f 8-22 2-4 2-5 2-3-5 2 20 2 2 0 2 36	## Player fg-a 3fg-a ft-a o-d-tot pf tp a to blk s min 20 Vujas,Katelyn f 2-5 0-0 0-0 2-2-4 3 4 0 3 2 1 31 05 Moore Tripetta c 1-8 0-0 0-2 2-3-5 3 2 0 1 1 0 17	34 MENDENG, Alvine * 2-6 0-0 0-2 1-3-4 2 4 1 1 1 0 0 16 50 CHONES, Kaayla * 1-5 0-0 6-6 0-9-9 3 8 2 6 1 0 29 10 BALLEY, Liz 0-1 0-1 0-0 0-0-0 0 0 0 1 0 0 3
05 Moore, Irinetta c 2-4 0-0 0-0 1-1-2 4 4 1 3 1 1 18 02 Neely, IaQuinta g 4-7 0-0 0-0 0-6-6 0 8 3 1 0 0 30 11 Sutton, Angela g 0-2 0-0 1-2 0-3-3 4 1 3 1 0 0 24	11 Sutton, Angela g 1-7 0-0 0-0 0-2-2 3 2 1 1 0 1 14 33 Morris, Tasheika g3-16 1-5 5-8 3-4-7 0 12 2 1 0 3 33 01 Liliestrand Linnea 7-8 4-5 1-2 0-0-0 1 19 0 1 0 0 13	13 McDOWELL, Billie   2-3 0-1 0-0 0-1-1 2 4 1 0 0 1 9   30 BELL, Kendra   3-5 0-0 7-9 2-2-4 1 13 3 1 0 3 20   42 SIMPSON, Amy   1-3 0-0 0-0 1-0-1 5 2 1 3 0 0 1 6   44 MOODY, Carisse   8-15 0-0 4-4 2-3-5 1 20 0 2 0 0 30
	12 Johnson, Holly 0-0 0-0 1-2 0-2-2 0 1 0 3 0 0 9 31 Adeduntan, Ganiyat 2-4 0-1 2-2 3-2-5 0 6 0 0 0 1 19 34 Linguist, Hannah 0-2 0-0 0-0 1-1-2 0 0 2 0 0 1 6	TEAM Totals
73 A Laceumin, Soffing 2-5 or 2-4	42 Choice,Genesis 44 Bradley,Louren TEAM Totals	TOTAL FG% 1st Holf: 12-28 42.9% 2nd Holf: 7-23 30.4% Game: 37.3% DEADBLL 3-Pt. FG% 1st Holf: 0-5 0.0% 2nd Holf: 0-2 0.0% Game: 0.0% REBNDS F Throw% 1st Holf: 6-8 75.0% 2nd Holf: 13-18 72.2% Game: 73.1% 4
TOTAL FG% 1st Half: 13-34 38.2% 2nd Half: 13-28 46.4% Game: 41.9% DEADBLE 3-9H; FG% 1st Half: 45-83.3% 2nd Half: 0-1 0.0% Game: 28.6% REBNDS 2nd Half: 8-14 57.1% Game: 63.2% 3,1	TOTAL FG% 1st Half: 10-25 40,0% 2nd Half: 11-36 30,6% Game: 34.4% DEADBLL 3-Pt. FG% 1st Half: 1-4 25,0% 2nd Half: 4-7 57,1% Game: 45,5% REBNDS F Throw % 1st Half: 9-14 64,3% 2nd Half: 3-7 42,9% Game: 57,1% 50 50 50 50 50 50 50 50 50 50 50 50 50	Florida State 21 31 52 NC State 30 27 57
Georgia Tech 23 24 47 Florida State 32 34 66	HOME TEAM: Clemson (11-8, 3-5)	Florida State vs North Carolina 2/13/03 7 p.m. at Chapel Hill, N.C.
Virginia vs Florida State 01/23/03 7:00 pm at the Tallahassee-Leon County Civic Center	## Player	METORS Florida Conta
VISITORS Virginia 7-10 2-5 ACC	32 Floyd, Chrissy g6-18 1-5 3-4 2-4-6 4 16 3 3 0 2 38 12 Talley, Julie 0-2 0-2 2-2 0-0-0 0 2 0 0 0 1 1 22 Stokes, Lakeia 4-10 0-2 4-4 4-1-5 2 12 4 3 0 1 15	1 11 0
32 Teamer,Brandi	23 Vasilas, Tabitha   25 Sanders, Khaii   1-2 0-0 0-0 0-0 0-0 0 0 0 0 0 0 0 2   2	
12 Blue,LaTonya g 1-6 1-1 0-0 1-2-3 5 3 2 3 0 1 35 21 Prillaman, Anna g 2-4 2-3 0-0 0-2-2 0 6 0 1 0 0 24 00 Graham, Cherrise 3-10 1-4 4-4 1-2-3 4 11 1 3 0 1 19 02 Chatman, Deidra 0-0 0-0 0-0 0-0 2 0 1 1 0 0 9	50 Andrew, Tia' 0-0 0-0 0-0 0-1-1 0 0 0 1 2 1 5 TEAM 3-5-8 1 Totals 20-61 2-1415-1815-25-401857 1311 3 8 200	31 Adeduntan, Ganiyat 2-7 0-3 0-0 0-2-2 1 4 0 0 0 0 14 34 Linquist, Hannah 1-2 0-0 1-2 1-0-1 0 3 0 0 0 0 4 44 Bradley, Lauren 2-3 0-0 2-2 2-0-2 4 6 1 3 0 0 14
05 Sahin,luz 0-1 0-1 0-0 0-0-0 0 0 0 3 1 0 6 14 Jaeger,Karen 0-0 0-0 0-0 0-0 0-1 0 1 2 1 0 6 2 0 Granifairley,Safiya 2-5 1-1 1-2 0-2-2 1 6 3 2 0 1 22	TOTAL FG% 1st Half: 12-33 36.4% 2nd Half: 8-28 28.6% Game: 32.8% DEADBLL 3-Pt. FG% 1st Half: 0-50.0% 2nd Half: 2-9 22.2% Game: 14.3% REBNDS F Throw% 1st Half: 9-10 90.0% 2nd Half: 6-8 75.0% Game: 83.3% 1	Totals
33 Sardin, Tiffany	Florida State 30 29 59 Clemson 33 24 57	3-Pt. FG% 1st Half: 3-20 15.0% 2nd Half: 1-13 7.7% Game: 15.0% REBNDS
TOTAL FG% 1st Half: 9-22 40.9% 2nd Half: 8-19 42.1% Game: 41.5% DEADBL 3-Pt. FG% 1st Half: 4-9 44.4% 2nd Half: 1-3 33.3% Game: 41.7% REBNDS F Throw% 1st Half: 0-0 0.0% 2nd Half: 7-11 63.6% Game: 63.6% 2	Wake Forest vs Florida State 02/02/03 2:00 pm at the Tallahassee-Leon County Civic Center	## Player   10 Jennifer Thomas   12 Caretta Brown   12 Jenham   12 Jenham   13 Jenham   14 Caretta Brown   15 Candace Sutton   15 Candace Sutton   15 Candace Sutton   15 Leah Metcalf   17 Jenham   17 Jenham   18 Jenham   1
HOME TEAM: Florida State 13-4, 5-1 ACC  ## Player fg-a 3fg-a ft-a o-d-tot pf tp a to blk s min 20 Vujas Katelyn f 3-7 0-0 0-1 0-2-2 1 6 1 1 0 0 27	VISITORS: Wake Forest 10-9, 1-8 ACC  ## Player fg-a 3fg-a ft-a a-d-tot pf to a to blk s min 14 Miller, Heather f 1-6 0-1 0-0 3-1-4 1 2 2 0 0 1 15	13 Jenni Laaksonen 0-1 0-1 0-0 0-0-0 0 0 1 0 0 3
20 Vujas, Katelyn f 3-7 0-0 0-1 0-2-2 1 6 1 1 0 0 27 33 Morris, Tasheika f 3-13 1-6 3-4 3-2-5 4 10 1 5 0 2 27 05 Moore, Trinetta c 4-9 0-0 2-2 4-6-10 2 10 1 2 0 2 23 02 Neely, LaQuinta g 1-6 0-0 1-2 5-2-7 1 3 4 1 0 3 32	24 Listenbee, Tilfoni f 3-7 0-0 2-4 3-8-11 5 8 1 4 1 1 27 43 Ferrell, Erin c5-14 1-2 0-0 3-6-9 1 11 0 3 0 0 48 13 Bond-Young, Cotelia g4-20 2-11 1-2 2-8-10 3 11 6 3 0 0 44	20 Courtney Chambers 1-2 1-2 0-0 0-0-0 0 3 0 0 0 0 6 6 22 La Tangela Atkinson 1-6 0-1 4-10 4-9-13 2 6 2 1 0 2 21 33 Kenya McBee 3-6 0-1 1-3 0-2-2 3 7 3 1 0 0 24

	2002 00 1011011	
44   Jessica Sell	00 Graham, Cherrise	TOTAL FG%   1st Half: 14-32 43.8%   2nd Half: 7-28 25.0%   Game: 35.0%   DEADBLL 3-Pi. FG%   1st Half: 2-6 33.3%   2nd Half: 0-6 0.0%   Game: 16.7%   REBNDS F Throw %   1st Half: 6-9 66.7%   2nd Half: 14-21 66.7%   Game: 66.7%   5
TEAM   15-64	01 Misne bass 2-2-0-0-0-0-2-2-4-4-1-4-1-0-1-1-0-0-0-0-0-0-0-0-0-0-0-0	Florida International vs Florida State 03/20/03 7:00 pm at the Tallahassee-Leon County Civic Center
## Player FEAM: Florida State 15-8, 7-5 ACC  ## Player a 3tra a fra o-d-tot pt to a to blk s min 20 Vujas, Katelyn f d-10 6-15-6 15-6 3 13 33 31 1 34 33 Morris, Igsheika 13-14 3-7 2-2 2-1-3 5 11 2 0 0 0 28 05 Moore, Irinetta c 1-3 0 0 0 0 2-3-5 4 2 0 3 1 1 22 02 Neely, IaQuinta g 0-3 0 1 2-2 1-1-2 1 2 1 5 1 0 18 11 Sytton Angela g 3-5 0 0 0 2 0 0-0 3 6 2 1 0 1 1 6 01 Lilijestrand, Innea g 3-5 0 0 0 2 0 0 0 0 0 0 0 0 0 0 0 0 0 1 0 1	Torials	WISITORS: Florida International 19-11   fg-a 3fg-a ft-a o-d-tot pt to a to blk s min fg-a 3fg-a ft-a o-d-tot pt to a to blk s min fg-a 3fg-a ft-a o-d-tot pt to a to blk s min fg-a 3fg-a ft-a o-d-tot pt to a to blk s min fg-a 3fg-a ft-a o-d-tot pt fg-a to blk s min fg-a 3fg-a ft-a o-d-tot pt fg-a to blk s min fg-a 3fg-a ft-a o-d-tot pt fg-a to blk s min fg-a 3fg-a ft-a o-d-tot pt fg-a to blk s min fg-a 3fg-a ft-a o-d-tot pt fg-a to blk s min fg-a 3fg-a ft-a o-d-tot pt fg-a to blk s min fg-a 3fg-a ft-a o-d-tot pt fg-a to blk s min fg-a 3fg-a ft-a o-d-tot pt fg-a to blk s min fg-a 3fg-a ft-a o-d-tot pt fg-a to blk s min fg-a 3fg-a ft-a o-d-tot pt fg-a to blk s min fg-a 3fg-a ft-a o-d-tot pt fg-a to blk s min fg-a 3fg-a ft-a o-d-tot pt fg-a to blk s min fg-a 3fg-a ft-a o-d-tot pt fg-a to blk s min fg-a 3fg-a ft-a o-d-tot pt fg-a to blk s min fg-a 3fg-a ft-a o-d-tot pt fg-a to blk s min fg-a 3fg-a ft-a o-d-tot pt fg-a to blk s min fg-a 3fg-a ft-a o-d-tot pt fg-a to blk s min fg-a 3fg-a ft-a o-d-tot pt fg-a to blk s min fg-a 3fg-a ft-a o-d-tot pt fg-a 15 5 2 1 1 26
Florida State vs Georgia Tech 2/19/03 7:05 p.m. at Alexander Memorial Coliseum		33 Morris, Tasheika f11-16 1-4 3-4 1-1-2 0 26 1 1 0 1 32 > 05 Moore, Trinetta c 2-7 0-0 2-6 2-4-6 2 6 0 2 0 0 23
VISITORS: Florida State 15-9, 7-6 ACC	Clemson vs Florida State	02 Neely,LoCulinta g 2-9 0-0 0-0 4-0-10 0 4 4 1 0 1 24 12 labnash, holly g 2-4 1-2 0-4-4 1 6 2 2 1 1 28 20 1 12 labnash, holly g 2-4 1-2 0-4-4 1 6 2 2 1 1 28 20 1 1 labnash, holly g 2-4 1-2 0-4-4 1 6 2 2 1 1 28 20 1 labnash, holly g 2-4 1-2 0-0-0 1 5 2 0 1 1 labnash, holly g 2-4 1-2 0-0-0 0 1 5 2 0 1 labnash, holly g 2-4 1-2 0-0-0 0 1 0 0 0 0 3 12 labnash, holly g 2-4 1-2 0-0-0 0 1 0 0 0 0 3 12 labnash, holly g 2-4 1-2 0-0-0 0 1 0 0 0 0 3 12 labnash, holly g 2-4 1-2 0-0-0 0 1 0 0 0 0 3 12 labnash, holly g 2-4 1-2 0-0-0 0 1 0 0 0 0 3 12 labnash, holly g 2-4 1-2 0-0-0 0 1 0 0 0 0 3 12 labnash, holly g 2-4 1-2 0 0 0 0 0 1 0 0 0 0 3 12 labnash, holly g 2-4 1-2 0 0 0 0 0 1 0 0 0 0 3 12 labnash, holly g 2-4 1-2 0 0 0 0 0 1 0 0 0 0 3 12 labnash, holly g 2-4 1-2 0 0 0 0 0 1 0 0 0 0 3 12 labnash, holly g 2-4 1-2 0 0 0 0 0 1 0 0 0 0 3 12 labnash, holly g 2-4 1-2 0 0 0 0 0 1 0 0 0 0 3 12 labnash, holly g 2-4 1-2 0 0 0 0 0 1 0 0 0 0 3 12 labnash, holly g 2-4 1-2 0 0 0 0 0 1 0 0 0 0 0 0 0 1 0 0 0 0 0
## Player for 3 fig. 1 ft. 2 f	Totals	State   Stat
Florida State vs Virginia 2/23/03 1:00 PM at University Hall, Charlottesville, VA	TOTAL FG% 1st Half: 13-27 48.1% 2nd Half: 10-25 40.0% Game: 44.2% DEADBLL 3-Pt. FG% 1st Half: 1-2 50.0% 2nd Half: 3-7 42.9% Game: 44.4% REBNDS	3-Pt. FG% 1st Half: 0-2 0.0% 2nd Half: 3-9 33.3% Game: 27.3% REBNDS FThrow% 1st Half: 4-7 57.1% 2nd Half: 2-4 50.0% Game: 54.5% 1  HOME TEAM: Auburn 20-11
VISITORS; Florida State (15-10, 7-7)	Filtrow %   1st Half: 5-9 55.6%   2nd Half: 13-18 72.2% Game: 66.7%   4,2	## Player fig 36g-a fit-a o-d-tot pf fp a to blk s min fig 36g-a fit-a o-d-tot pf fp a to blk s min fig 36g-a fit-a o-d-tot pf fp a to blk s min fig 36g-a fit-a o-d-tot pf fp a to blk s min fig 36g-a fit-a o-d-tot pf fp a to blk s min fig 36g-a fit-a o-d-tot pf fp a to blk s min fig 36g-a fit-a o-d-tot pf fp a to blk s min fig 36g-a fit-a o-d-tot pf fp a to blk s min fig 36g-a fit-a o-d-tot pf fp a to blk s min fig 36g-a fit-a o-d-tot pf fp a to blk s min fig 36g-a fit-a o-d-tot pf fp a to blk s min fig 36g-a fit-a o-d-tot pf fp a to blk s min fig 36g-a fit-a o-d-tot pf fp a to blk s min fig 36g-a fit-a o-d-tot pf fp a to blk s min fig 36g-a fit-a o-d-tot pf fp a to blk s min fig 36g-a fit-a o-d-tot pf fp a to blk s min fig 36g-a fit-a o-d-tot pf fit-a o-d-tot

# 2002-03 <u>/</u>1\(G(G

	ACC GAMES							ALL (	SAMES		
TEAM	W	L	PCT	HM	RD	W	L	PCT	HM	RD	NEU
Duke	16	0	1.000	8-0	8-0	35	2	.946	13-1	9- 0	13-1
North Carolina	13	3	.812	<i>7</i> -1	6-2	28	6	.824	15-1	<i>7</i> - 3	6-2
Virginia	9	7	.562	<i>7</i> -1	2-6	1 <i>7</i>	14	.548	11-2	3-11	3-1
FLÖRIDA STATE	8	8	.500	5-3	3-5	17	13	.567	11-4	6-8	0-1
Georgia Tech	8	8	.500	5-3	3-5	20	11	.645	14-3	4- 6	2-2
NC State	6	10	.375	5-3	1 <i>-7</i>	11	1 <i>7</i>	.393	7-7	3- 9	1-1
Clemson	5	11	.312	4-4	1-7	14	15	.483	7-5	3- 8	4-2
Maryland	4	12	.250	2-6	2-6	10	18	.357	6-8	3- 9	1-1
_ Wake Forest	3	13	.188	2-6	1 <i>-7</i>	13	15	.46	9-6	3- 8	1-1

# ACC TOURNAMENT

March 7-10 Greensboro Coliseum, Greensboro, NC

Game 1: #7 Clemson 63 vs. #8 Maryland 61 Game 2: #1 Duke 64 vs. #9 Wake Forest

Game 3: #4 Florida State 59 vs. #5 Georgia Tech 64 Game 4: #2 North Carolina 80 vs. #7 Clemson 71 Game 5: #3 Virginia 66 vs. #6 NC State 56 Game 6: #1 Duke 76 vs. #5 Georgia Tech 52 Game 7: #2 North Carolina vs. #3 Virginia Game 8: #1 Duke 77 vs. #2 North Carolina 59

# **NCAA TOURNAMENT**

First and Second Rounds, March 22 - 25 2003

East Region – West Lafayette, Ind. #7 Virginia Tech 61 vs. #10 Georgia Tech 59

Mideast Region – Knoxville, Tenn. #8 Virginia 72 vs. #9 Illinois 56 #8 Virginia 51 vs. #1 Tennessee 81

Midwest Region - Raleigh, N.C. #1 Duke 66 vs. #16 Georgia State 48 #1 Duke 65 vs. #8 Utah 54

Mideast Region – Boulder, Colo.

#3 North Carolina 72 vs. #14 Austin Peay 70

#3 North Carolina 67 vs. #6 Colorado 86

Regionals, March 29 - April 1, 2003

Midwest region – Albuquerque, N.M. #1 Duke 66 vs. #5 Georgia 63 #1 Duke 57 vs. Texas Tech 51

Final Four, April 6 and 8, 2003

Atlanta, GA #1 Duke 56 vs. #1 Tennessee 66

# **ALL ACC – TOURNAMENT TEAM**

First Team – Iciss Tillis (MVP), DU; Coretta Brown, UNC; Alana Beard, DU; Candace Sutton, UNC; Cherrise Graham, UVA. Second Team – Sheana Mosch, DU; La Tangela Atkinson, UNC; Lindsey Harding, DU; Fallon Stokes, GT; Chrissy Floyd, CU; Leah Metcalf, UNC.

# ACC ALL – ATLANTIC COAST CONFERENCE

First Team - Alana Beard, DU; Iciss Tillis, DU; Coretta Brown, UNC; Chrissy Floyd, CU; Sonja Mallory, GT.

Second Team-Renneika Razor, MD; Kaayla Chones, NCS; Nikita Bell, UNC; Brandi Teamer, UVA; Cherrise Graham, UVA; Tasheika Morris, FSU.

Third Team - Fallon Stokes, GT; Tiffany Listenbee, WF; Candace Sutton, UNC; Alex Stewart, GT; Vicki Krapohl, DU.

# ACC – ALL FRESHMAN TEAM

La'Tangela Atkinson, UNC; Cotelia Bond-Young, WF; Mistie Bass, DŬ; Chrissy Fisher, MD; Lindsey Harding, DÜ; Amanda White, CU.

# ACC - ALL DEFENSIVE TEAM

Alana Beard, DU; Nikita Bell, UNC; Tiffany Listenbee, WF; Sonja Mallory, GT; Renneika Razor, MD.

# ACC COACH OF THE YEAR

Gail Goestenkors, Duke

# ACC PLAYER OF THE YEAR

Alana Beard, Duke

# ACC ROOKIE OF THE YEAR

La'Tangela Atkinson, UNC

# ACC PLAYER OF THE WEEK

N25-Alana Beard, DU; D2- Alana Beard, DU; D9-Alana Beard, DU; D16-Chrissy Floyd, CU; D23-Alana Beard, DU; D30-Alana Beard, DU; J6-Coretta Brown, UNC; J13-Alana Beard, DU; J20-lciss Tillis, DU; J26-lciss Tillis, DU; F3-Nikita Bell, UNC; F10-Brandi Teamer, UVA; F17-Coretta Brown, UNC, Renneika Razor, MD; F24-lciss Tillis, DU; M3-La Tonya Blue, UVA; M10-lciss Tillis, DU.

# ACC ROOKIE OF THE YEAR

N25-Ganiyat Adeduntan, FSU; D2-La'Tangela Atkinson, UNC; D9-Mistie Bass, DU; D16-Holly Johnson, FSU; D23-La'Tangela Atkinson, UNC; D30-Khaili Sanders, CU; J6-Ganiyat Adeduntan, FSU; J13-La'Tangela Atkinson, UNC; J20-La'Tangela Atkinson, UNC; Deidra Chatman, UVA; J26-La'Tangela Atkinson, UNC; Jessica Foley, DU, F3-La'Tangela Atkinson, UNC; Christy Fisher, AD: F10-Amanda White, CU: F17-Mistia Bass, DU: F3-4 Maganda White, CU: F17-Mistia Bass, DU: F17-MD; F10-Amanda White, CÜ; F17-Mistie Bass, DU; F24-Megan Harpring, GT; M3-Lindsey Harding, DU.

# 2002-03 AGC STATISTICS

TEAM STATISTICS (All games)						#	FREE TEAM	THRO	W PERC	ENTAC FTM	GES FT/	Δ	PCT	
		SCORING				1. 2.	Duke Clemson	37 29	•	580 380	78 54	8	.736 .704	
# 1.	<b>TEAM</b> Duke	<b>G</b> 37	<b>W-L</b> 35- 2	<b>PTS</b> 2922	<b>AVG/G</b> 79.0	3.	NC State	28	}	381	57	4	.664	
2.	North Carolina	34	28- 6	2580	<i>7</i> 5.9	4.	Georgia Tech	31		450	68.		.657	
3.	Georgia Tech	31	20-11	2117	68.3	<b>5.</b> 6.	<b>FLORĬDA STATE</b> Virginia	<b>30</b> 31		<b>424</b> 434	<b>64</b> 3		<b>.655</b> .650	
4. 5.	Maryland Wake Forest	28 28	10-18 13-1 <i>5</i>	1886 1838	67.4 65.6	7.	Wake Forest	28		316	49		.637	
6.	Clemson	29	14-15	1893	65.3	8.	Maryland	28		360	58		.616	
7.	FLORIDA STATE	30	17-13	1952	65.1	9.	North Carolina	34		506	83	3	.607 -	
8. 9.	Virginia NC State	31 28	1 <i>7</i> -14 11-1 <i>7</i>	1954 1760	63.0 62.9		3-POINT FIEL	D GO	AL PERC	ENTAC	SE DEFI	ENSE		8
						#	TEAM	G		FG	FG		PCT	2003-2004
#	TEAM	SCORING G	DEFENSE P	ΓS	AVG/G	1. 2.	North Carolina Clemson	34 29		164 125	60. 42.		.272	ğ
1.	Duke	37	199	98	54.0	3.	Virginia	31		119	39	0		
2.	Virginia	31	192		62.1	4.	Duke	37		153	49		.311	FLORID
3. 4.	Georgia tech North Carolina	31 34	194 213		62.7 62.8	<b>5.</b> 6.	FLORIDA STATE Wake Forest	<b>30</b> 28		<b>148</b> 118	<b>47</b> .		<b>.312</b> 3.325	$\overline{\mathbb{Q}}$
<del>5</del> .	FLORIDA STATE	30	189	90	63.0	7.	NC State	28		129	37		.346	
<u>6</u> .	Clemson	29	185		63.8	8.	Maryland	28	}	144	41	1	.350	STATE
7. 8.	Wake Forest NC State	28 28	1 <i>7</i> 9 187		64.1 67.0	9.	Georgia Tech	31		153	41	6	.368	
9.	Maryland	28	203		72.5		3-PC	INT FIE	LD GO	ALS M	ADE			$\stackrel{>}{=}$
		SCORING	MARGIN			#	TEAM	G	;	3	FG	A\	VG/G	VERS
#	TEAM	G	OFF	DEF	MAR	1. 2.	Wake Forest Duke	28 37			58 90		5.4 5.14	YTIS
1.	Duke	37	79.0	54.0	+ 25.0	3.	North Carolina	37 34			70 74			⋛
2. 3.	North Carolina Georgia Tech	34 31	75.9 68.3	62.8 62.7	+ 13.1 + 5.6	4.	Virginia	31		1	42		4.58	O ME
4.	FLORIDA STATE	30	65.1	63.0	+ 2.1	5.	Maryland	28			12		4.00 i	賣
5.	Wake Forest	28	65.5	64.1	+ 1.6	6. 7.	Clemson NC State	29 28			09 95		3.76 3.39 S	Z S
6. 7.	Clemson Virginia	29 31	65.3 63.0	63.8 62.1	+ 1.4 + 0.9	8.	Georgia Tech	31			03		3.32	₽
8.	NC State	28	62.9	67.0	- 4.1	9.	FLORIDA STATE	30			84		2.80	SKE
9.	Maryland	28	67.4	72.5	- 5.2		RE	ROUN	DING A	AARGII	N.		į	귬
	FIELI		ERCENTAGI	ES		#	TEAM	G	<b>TEAM</b>	<b>AVG</b>	OPP			₽
# 1.	<b>TEAM</b> Duke	<b>G</b> 37	<b>FG</b> 79.0	<b>FGA</b> 54.0	<b>MAR</b> + 25.0	1. 2.	North Carolina	34 31	1 <i>5</i> 72 1329	46.2 42.9	1266	37.2 35.3	+9.0 · +7.6	
2.	North Carolina	34	75.9	62.8	+ 13.1	3.	Georgia Tech Duke	37	1494		1094 1255	33.9	+6.5	
3.	Georgia Tech	31	68.3	62.7	+ 5.6	4.	FLORIDA STATE	30	1216	40.5	1121	37.4	+3.2	
<b>4.</b> 5.	FLORIDA STATE Wake Forest	<b>30</b> 28	<b>65.1</b> 65.6	<b>63.0</b> 64.1	<b>+ 2.1</b> + 1.6	5.	Maryland	28	1091		1074	38.4	+0.6	
5. 6.	Clemson	29 29	65.3	63.8	+ 1.6	6. 7.	Virginia Wake Forest	31 28	1205 1130	38.9 40.4	1206	38.9 40.6	+0.0 -0.2	
7.	Virginia	31	63.0	62.1	+ 0.9	8.	Clemson	26 29	1096		1163	40.0	-0.2	
8. 9.	NC State Maryland	28 28	62.9 67.4	67.0 72.5	- 4.1 - 5.2	9.	NC State	28	1021	36.5		40.8	-4.3	
/.	•				3.2			BLOC	KED SH	OTS				
3-POINT FIELD GOAL PERCENTAGES # TEAM G FG FGA PCT						#	TEAM	G	;	BLOC		A	/G/G	
1.	North Carolina	34	1 <i>7</i> 4	505	.345	1. 2.	Duke Clamson	37 29			69 31		4.57 4.52	
2.	Duke	37	190	574	.331	3.	Clemson Georgia Tech	31			23		4.52 3.97	
3. 4.	Virginia Maryland	31 28	142 112	442 354	.321 .316	4.	Virginia	31		1	16		3.74	
5.	Georgia Tech	31	103	326	.316	5.	FLORIDA STATE	30	)	1	05		3.50	
<u>6</u> .	Clemson	29	109	345	.316	6. 7.	Wake Forest North Carolina	28 34			85 03		3.04 3.03	
7. 8.	Wake Forest NC State	28 28	1 <i>5</i> 8 95	531 342	.298 .278	8.	Maryland	28			03 75		2.68	
9.	FLORIDA STATE	30	84	310	.271	9.		28			67		2.39	

					702 0	o review	
		ASS				STEALS	
# 1.	<b>TEAM</b> Duke	<b>G</b> 37	ASSIST		AVG/G	## PLAYER-TEAM CL G STEALS AVG/ 1. Renneika Razor-MD SR 27 87 3.2	
2.	North Carolina	37 34	62 56		16.92 16.47	1. Renneika Razor-MD SR 27 87 3.2 2. Alana Beard-DU JR 37 104 28	
3.	Maryland	28	44	2	15.79	3. Nikita Bell-NC SO 33 84 2.5	55
4.	Wake Forest	28	44		15.71	4. Iciss Tillis-DU JR 37 80 2.1	
5. 6.	NC State Clemson	28 29	42 41		15.14 14.21	5. Megan Isom-GT JR 31 65 2.1 <b>7. Angela Sutton-FS JR 28 53 1.8</b>	<b>0</b>
7.	Georgia Tech	31	39		12.74	13. Tasheika Morris-FS JR 30 52 1.7	
8.	Virginia	31	36	6	11.81	15. LaQuinta Neely-FS SO 28 47 1.6	8
9.	FLORIDA STATE	30	34	2	11.40	BLOCKED SHOTS	
		STE				## PLAYER-TEAM CL G BLOCKS AVG/	G
#	TEAM	G	STEAL		AVG/G	1. Iciss Tillis-DU JR 16 25 1.5	
1.	Duke North Carolina	37 34	46 35		12.49 10.56	Candace Sutton-NC JR 16 25 1.5 Sonja Mallory-GT SR 16 25 1.5	
3.	Maryland	28	28		10.14	4. Kasha Terry-GT FR 16 22 1.3	
4.	Wake Forest	28	26		9.29	Alana Beard-DU JR 16 22 1.3	88
<b>5.</b> 6.	FLORIDA STATE Clemson	<b>30</b> 29	<b>26</b> 25		<b>8.97</b> 8.76	9. Genesis Choice-FS SO 14 14 1.0 12. Lauren Bradley-FS JR 14 12 0.8	
7.	Georgia Tech	31	23 24		8.00	12. Lauren Bradley-FS       JR       14       12       0.8         15. Katelyn Vujas-FS       SR       16       11       0.6	
L 8.	NC State	28	21	2	7.57	, ,	•
BASKETBALL %	Virginia	31	22	6	7.29	3-POINT FIELD GOALS MADE	_
ΞB			CTAT	ICTIC	C	## PLAYER-TEAM CL G 3FG AVG/ 1. Coretta Brown-NC SR 34 88 2.5	
SKE	INDIVID			12116	3	2. Megan Isom-GT JR 31 58 1.8	37
¥ ##	PLAYER-TEAM	SCOI CL (	RING G FG 3FG	FT PTS	AVG/G	3. Vicki Krapohl-DU JR 37 59 1.8	
	Alana Beard-DU	JR 3				4. Cotelia Bond-Young-WF FR 28 43 1.5 5. Chrissy Fisher-MD FR 28 42 1.5	.4 .0
五 2.	Chrissy Floyd-CU	SR 2	9 208 40	49 505	17.4	Terri D´aniels-MD SR 28 42 1.5	
<b>≥</b> 3.	Sonja Mallory-GT	SR 3 SR 2	1 193 C 7 161 16			7. Tasheika Morris-FS JR 30 42 1.4	0
Ø 4. ≥ 5.	Renneika Razor-MD Fallon Stokes-GT	JR 3				OFFENSIVE REBOUNDS	
<b>≧</b> 6.	Tasheika Morris-FS	JR 3				## PLAYER-TEAM CL G NO AVG/	G
UNIVERSITY WOMEN'S 1.5.3.4.5.6. ##.1.		DEROII	NDING			1. Sonja Mallory-GT SR 16 61 3.8	
≧ ##				EF TOT	AVG/G	<ul><li>2. Fallon Stokes-GT JR 16 54 3.3</li><li>3. La'Tangela Atkinson-NC FR 16 48 3.0</li></ul>	
$\leq 1$ .	Sonja Mallory-GT	SR 3	31 115 1	53 278	9.0	4. Brandi Teamer-VA SO 15 44 2.9	,3
世 2.	La'Tangela Atkinson-NC	FR 3 JR 2		66 281 70 217	8.3 7.8	5. Vicki Brick-MD JR 16 42 2.6	
STATE (	Kaayľa Chones-ST Iciss Tillis-DU	JR 3		35 273	7.6 7.4	6. Iciss Tillis-DU JR 16 41 2.5 Tiffani Listenbee-WF SR 16 41 2.5	
₹ 5.	Brandi Teamer-VA	SO 3	30 <i>7</i> 3 13	35 208	6.9	13. Trinetta Moore-FS SR 16 35 2.1	9
¥0. 8. 18	Katelyn Vujas-FS . Trinetta Moore-FS			14 193 96 158	6.4 5.3	14. Genesis Choice-FS SO 14 29 2.0	7
( ) 10	. Genesis Choice-FS	SO 2	28 58	76 134	4.8	DEFENSIVE REBOUNDS	
						## PLAYER-TEAM CL G NO AVG/	G
7003-5007 2003-2004		GOAL I	PERCENTAGI G FG		PCT	1. Kaayla Chones-ST JR 16 102 6.3	8
දු <b>"</b> "	Tiffani Listenbee-W		28 123		.542	2. Iciss Tillis-DU       FR       16       96       6.0         3. Sonja Mallory-GT       SR       16       91       5.6	
$\gtrsim 2$ .	Trinetta Moore-FS	SR	30 92	170	.541	4. La'Tangela Atkinson-NC FR 16 79 4.9	
<b>–</b> 3.	Kaayla Chones-ST Alana Beard-DU	JR JR	28 142 37 294		.528 .527	5. Alana Beard-DU JR 16 74 4.6	
4.   5.	Candance Sutton-NC		34 148		.493	6. Katelyn Vujas-FS SR 16 72 4.5	·O
							1
##	PLAYER-TEAM	ASS CL		ASSISTS	AVG/G	LORIDA ST PERIOR (FILE FILE) CLEMSO	į,
1.	Alex Stewart-GT	JR	31	172	5.55	68 2 00.0 59	#
2.	Terri Daniels-MD	SR	28	126	4.50	59	
3. 4.	Coretta Brown-NC Leah Metcalf-NC	SR SO	34 34	1 <i>4</i> 7 1 <i>4</i> 6	4.32 4.29	TM. FLS.	
5.	Tonia Brown-WF	JR	27	107	3.96	THE PLAN	
	. LaQuinta Neely-FS		28	83	2.96	The state of the s	
	EDEE T	HD\/\	PERCENTAG	E		T.O.L. 100 100 100 100 100 100 100 100 100 10	
##	PLAYER-TEAM	CL	G FTM		PCT	超过 <sub>十</sub> 二次	
1.	Alex Stewart-GT	JR	31 103	121	.851	POSS. POSS.	
2.	Coretta Brown-NC Cherrise Graham-VA	SR SO	34 90 29 132		.833 .810		
4.	Carisse Moody-ST	SR	27 77		.786		
5.	Alana Beard-DU	JR	37 201	259	.776	TAILAHASSEE MALCTAL	1
7.	Tasheika Morris-FS		30 79		.745	expect more WCIVO	
9.	Holly Johnson-FS	FR	30 61	84	.726	lokarowee - Ibanorysle	