FLORIDA STATE 2023 FOOTBALL GAMEDAY



PRESENTED BY

TRUIST HH



Allstate.

Save on auto insurance spend on Noles® merch

Safe driving and Drivewise® saves you 40%*

*INSURANCE FEATURE NOT AVAILABLE IN EVERY STATE. Countrywide average premium savings for customers with safe driving discounts and Drivewise vs. those without. Savings vary by state, based on driving behaviors & based on how you buy. Subject to terms, conditions & availability. In some states, through your participation in Drivewise, your driving data may be used for purposes of rating & your rate could increase with high-risk driving. Allstate Fire and Casualty Ins. Co. & affiliates. 3100 Sanders Rd, Northbrook, IL. © 2023 Allstate Insurance Co.

Marks are registered trademarks of their respective owners.





GAMEDAY



FLORIDA STATE vs. VIRGINIA TECH

- Florida State returns to action after an open date following its 31-24 win at Clemson. The victory snapped the Tigers' 25-game home winning streak against ACC opponents and improved the Seminoles to 4-0 overall and 2-0 in the ACC.
- Florida State is No. 5 in this week's Associated Press poll. It is the fifth consecutive week FSU has been ranked in the top-5, the program's longest streak since 2013-14 when Florida State was in the top-5 for 27 consecutive polls.
- FSU trailed 10-0 and 17-7 in the second quarter of its win at Clemson, which marked the 12th time in Mike Norvell's

career as a head coach his team erased a deficit of at least 10 points in a victory. Clemson entered the game 83-1 at home under Dabo Swinney during games it held a 10-point lead.

- The Seminoles extended their winning streak to 10 games, the longest active streak in the ACC and the 4th-longest active streak in the country.
- FSU has scored at least 30 points in 10 straight games, the longest active streak in the ACC, the 2nd-longest active streak in the nation and the program's longest 30-point stretch since the 2013 national championship season.
- Mike Norvell is 8-2 (.800) in his head coaching career following an in-season open date and 26-9 (.743) as a head coach with more than one week to prepare for an opponent including season openers, mid-week games and bowl games.
- Florida State's 173 points are its most through four games since 2013 when the Seminoles scored 205 total points vs. Pitt, Nevada, Bethune-Cookman and Boston College - and the 7th-most through four games in program history. It is FSU's 4th-highest point total after playing four FBS opponents to start a season and most since 1994.
- FSU is a perfect 17-for-17 in Red Zone trips this season. The Seminoles' 17 Red Zone trips are 2nd nationally among teams that have scored on every Red Zone opportunity this season. FSU's 82.4 touchdown percentage in the Red Zone is 8th in the country overall and 2nd among teams that are perfect inside the Red Zone.

Game day taste you can't beat



ZERO CALORIE COLA

R

Best Coke. Ever?

© 2023 The Coca-Cola Company. "Coke" and "Coca-Cola" are registered trademarks of The Coca-Cola Company.

IN CASE YOU MISSED IT



QUICK HITS


- The Seminoles are one of three teams nationally to have a receiver and a rusher with a threetouchdown game this season. Keon Coleman caught a career-high three scores vs. No. 5 LSU, and Trey Benson tied his single-game career-high with three rushing scores vs. Southern Miss. Coleman is one of 19 receivers nationally with a three-touchdown game this year, and Benson is one of 32 players with three rushing scores in a game.
- Florida State's defense has faced 30 plays inside their 10-yard line this season and allowed just eight touchdowns. In the 45-24 win over No. 5 LSU, the Seminoles faced 10 snaps inside their own 5-yard line and allowed only two scores. On LSU's first drive of the game, the Tigers had six plays inside the five-yard line, including four snaps from the 1-yard line, and the FSU defense forced a turnover on downs with a 13-yard sack on 4th-and-1.
- The Seminoles have scored on seven of their eight opening drives of a half this season. In those half-opening drives, Florida State has scored four touchdowns and three field goals for an average of 4.6 points per drive.
- Florida State made 10 tackles for loss while allowing 0 TFLs, including sacks, in their win at Boston College. It was the first time in recorded program history FSU did not allow a TFL against an FBS opponent and the first time nationally a team had 10 TFLs while allowing 0 against a P5 opponent since Missouri's 2017 win over Florida. The only other time FSU did not allow a tackle for loss in a game was 2012 vs. FCS Murray State.
- FSU scored 31 points after halftime vs. No. 5 LSU, the most second-half points against a top-5 opponent in program history. It also was the most second-half points nationally against a top-5 opponent in a non-playoff game since September 26, 2020, when Kansas State scored 31 secondhalf points at No. 3 Oklahoma. That has only happened two other times since the beginning of the 2014 season, both in 2018, when Purdue scored 35 second-half points against No. 2 Ohio State and Ohio State scored 38 second-half points against No. 4 Michigan.
- Florida State's four 4th-down conversions vs. Southern Miss are tied for the highest single-game total in the ACC and 5th-highest nationally this season.

It's the traditions, triumphs and rivalries. It's the culture, competition and unrivaled coverage, year-round.

It's more than the game. Come for it all.



CONEFOR



SCHEDULE & RESULTS

4-0	(2-0)	
	ACC	



vs. #5 LSU **SEPTEMBER 3**

vs. SOUTHERN MISS

















SEPTEMBER 9
BOSTON COLLEGE SEPTEMBER 16
OUDER 23 OUDER 23
VS. VIRGINIA TECH OCTOBER 7
VS. SYRACUSE OCTOBER 14
VS. #19 DUKE OCTOBER 21
WAKE FOREST OCTOBER 28
OVEMBER 4
VS. #17 MIAMI NOVEMBER 11

vs. NORTH ALABAMA

45-24 TV: ABC

31-29

TV: ABC

TV: ABC

TV: ABC

TBD

TBD

TBD

TV:

TV:

31-24 OT

3:30 P.M.

66-13 **TV: ACC NETWORK**

W W W

W

TV: TBD TV: TBD TV:








NOVEMBER 18



@ FLORIDA

NOVEMBER 25







THE OFFICIAL EMPANADAS OF FLORIDA STATE ATHLETICS

CLICK HERE TO LEARN MORE!



SCHEDULE & RESULTS

		2-3	(1-0)	
			ACC	
	vs. OLD DOMINION		36-17	W
ODU	SEPTEMBER 4			\frown
5-)	vs. PURDUE		17-24	L
	SEPTEMBER 9			
	@ RUTGERS		16-35	(L)
	SEPTEMBER 16			\smile
THE HERD	@ MARSHALL		17-24	L
	SEPTEMBER 23			
Дн	vs. PITT		38-21	W
Put	SEPTEMBER 30			\smile
	@ #5 FLORIDA STATE		3:30 P.M.	\bigcirc
	OCTOBER 7			\bigcirc
	vs. WAKE FOREST		3:30 P.M.	\bigcirc
	OCTOBER 14			\smile
	vs. SYRACUSE		TBD	\bigcirc
	OCTOBER 28			\bigcirc
	@ #25 LOUISVILLE		TBD	\bigcirc
	NOVEMBER 4			\bigcirc
R	BOSTON COLLEGE A		TBD	\bigcirc



NOVEMBER 11





NOVEMBER 18



a VIRGINIA

NOVEMBER 25





EASY TO DRINK EASY TO ENJOY



WAYS BREWED, USING THE CHOICE OPS, BEST BARLEY MALT, AND RIC S BREWED, USING THE CHOICE BEST BARLEY MALT, AND RIC





PROUD SPONSOR OF FLORIDA STATE ATHLETICS

ENJOY RESPONSIBLY 21+ © 2023 Anheuser-Busch, Bud Light® Beer, St. Louis, MO

STATISTICAL COMPARISON



<i>Opponents</i>
22.5
400.8
272.0
128.8





N.

	Virginia Tech	Opponents
Points Per Game	24.8	24.2
Yards Per Game	348.8	335.4
Passing YPG	222.4	157.8
Rushing YPG	126.4	177.6



Proud to provide your LOCAL coverage of FSU Athletics on your LOCAL @iHeartRADIO stations!







QUARTERBACK



GB #13 **JORDAN TRAVIS**

- Broke FSU's career touchdown responsibility record (82) at Clemson, passing 2000 Heisman Trophy winner Chris Weinke...record-breaking TD was game-winning pass in OT.
- Has thrown at least one touchdown pass in 16 consecutive games, FSU's longest stretch since 2013 Heisman Trophy winner Jameis Winston's 27-game streak in 2013-14.
- Registered 99.9 ESPN QBR in 2nd half vs. No. 5 LSU, the highest rating in a half by any quarterback nationally vs. a ranked opponent since Jameis Winston in 2013.
- Posted career-high four passing touchdowns in 45-24 win vs. No. 5 LSU.

How Noles Do Tolls



Let your team spirit drive you. Personalize your windshield with the NolePass toll sticker, a product of E-PASS. Whether you're headed to the next game, work or school, NolePass gets you there faster - and it works on all toll roads in FL, GA and NC. Plus, it's the only way rivals will see you coming.

Hey Nole fans, what's on your windshield?





GetNolePass.com

Available at the FSU Bookstore and Seminole Sportshop

No monthly fees

- Save up to 30% over paying tolls with cash
- Pays for parking at Orlando Intl. Airport and Port Canaveral
- Works on all toll roads in FL, GA, NC
- \$18.50 + tax and only \$10 in prepaid tolls to get started

Where to Get Nole

407-823-7277 or 1-800-353-7277

Walk-In E-PASS Service Center • 525 S. Magnolia Avenue, Orlando, FL 32801





CENTRAL FLORIDA

AUTHORITY

NolePass is a product of E-PASS, operated and managed by the Central Florida Expressway Authority.



WIDE RECEIVER



WR #4 KEON COLEMAN

- Junior receiver Keon Coleman leads the ACC with six touchdown catches after nabbing a pair at Clemson on Sept. 23. Coleman caught a 24-yard TD in overtime that proved to be the game winner, and got FSU on the board with a 7-yard score in the second quarter. That drive capped off a 13-play, 75-yard drive that lasted 6:23. It was FSU's longest TD drive in terms of plays and time on the season.
- Coleman caught nine passes for 122 yards

vs. No. 5 LSU, and his three touchdown catches were the most for a Seminole in his FSU debut. His three TD catches were the most for a Seminole since Auden Tate caught three in the 2017 Independence Bowl; most in the ACC in Week 1; and was FSU's first three-TD game in a season opener since Nick O'Leary - now in his first year on FSU's staff - caught three at Pitt in 2013 to begin FSU's national championship run.

 Coleman added three catches for 48 yards and another touchdown against Southern Miss. He produced a highlightreel hurdle in the second quarter of the Noles 66-13 win before catching a six-yard touchdown on the following play. Despite playing just four games at FSU, Coleman is FSU's active career receiving TD leader with six.



EXPERIENCE IN THE SECOND SECON

WIN TICKETS AND HOTEL TO THE MIAMI GAME ON NOVEMBER 11TH!

FOUR (4) GAME TICKETS

FOUR (4) PRE-GAME HOSPITALITY PASSES

HOTEL ACCOMMODATIONS

NOLES GEAR

REGISTER TO WIN AT SEMINOLES.COM/FFBISWEEPS!

GO TO FFBIC.COM TO FIND YOUR LOCAL FARM BURAU INSURANCE TEAM.

HELPING YOU IS WHAT WE DO BEST.

LINEBACKER



KALEN DELOACH

• Kalen DeLoach was named the ACC Linebacker of the Week after recording FSU's most impactful defensive play of the season at Clemson. The redshirt senior had a 15-yard sack on Clemson QB Cade Klubnik, forcing a fumble, recovering the fumble and returning it 56 yards for a game-tying TD in the third quarter. DeLoach had seven tackles and one of FSU's eight pass breakups in the contest.

 It was DeLoach's first career touchdown and FSU's second defensive TD of the year (Jarrian Jones pick-6 vs. Southern Miss). It was FSU's first scoop-and-score since Jermaine Johnson II at Clemson in 2021, and the Noles longest fumble recovery for a touchdown since Derek Nicholson's 75-yard return vs. Wisconsin in the 2008 Champs Sports Bowl.

DEFENSIVE BACK



PATRICK PAYTON

 Redshirt sophomores Patrick Payton and Joshua Farmer made their first career starts in the win vs. No.
 5 LSU, the only players on FSU's roster to earn their first career starts this season. Payton - the reigning ACC Defensive Rookie of the Year - led all ACC freshmen with 5.0 sacks and ranked 6th overall in the ACC with 38 sack yards lost in ACC play.

- Farmer was FSU's top-rated defender (per PFF) against No. 5 LSU, and earned his third career sack. As a redshirt freshman in 2022, Farmer and Payton tied for the ACC freshman lead with 6.0 tackles for loss.
- Payton had a career-high 2.0 TFL at Boston College and again led FSU with 1.5 TFL at Clemson. Payton and Farmer both had a sack against the Tigers, and Payton had the gameclinching PBU on Clemson's final pass in overtime.

THE 2023 FLORIDA STATE **SEMINOLES**



NO.	NAME	POS.	HT.	WT.	YR.	HOMETOWN
0	Ja'Khi Douglas	WR	5' 9''	189	R-Jr.	Houma, La.
0	Fabien Lovett, Sr.	DL	6' 4''	318	R-Sr.	Vicksburg, Miss.
1	Akeem Dent	DB	6' 1''	191	R-Sr.	Pahokee, Fla.
1	Winston Wright, Jr.	WR	5′ 10′′	191	R-Sr.	Savannah, Ga.
3	Trey Benson	RB	6' 1''	223	R-Jr.	Greenville, Miss.
3	Kevin Knowles II	DB	5′ 11′′	187	Jr.	Hollywood, Fla.
4	Keon Coleman	WR	6' 4''	215	Jr.	Opelousas, La.
4	Kalen DeLoach	LB	6' 1''	212	R-Sr.	Savannah, Ga.
5	Deuce Spann	WR	6' 4''	207	R-Jr.	St. Petersburg, Fla.
5	Jared Verse	DL	6' 4''	260	R-Jr.	Dayton, Ohio
6	Jaheim Bell	ΤE	6' 3''	239	R-Jr.	Lake City, Fla.
6	Dennis Briggs, Jr.	DL	6' 4''	290	R-Sr.	Kissimmee, Fla.
7	Destyn Hill	WR	6' 0''	193	Fr.	New Orleans, La.
7	Jarrian Jones	DB	6' 0''	191	R-Sr.	Magee, Miss.
8	Renardo Green	DB	6' 0''	186	R-Sr.	Orlando, Fla.
8	Hykeem Williams	WR	6' 2''	208	Fr.	Fort Lauderdale, Fla.
9	Lawrance Toafili	RB	6' 0''	188	R-Jr.	St. Petersburg, Fla.
10	AJ Duffy	QB	6' 2''	217	R-Fr.	Inland Empire, Calif.
10	DJ Lundy	LB	6′ 1′′	244	R-Jr.	Ocilla, Ga.
11	Brock Glenn	QB	6' 2''	213	Fr.	Covington, Tenn.
11	Patrick Payton	DL	6' 5''	239	R-So.	Miami, Fla.
12	Michael Grant	QB	6' 3''	201	Fr.	Tallahassee, Fla.
12	Conrad Hussey	DB	6' 0''	195	Fr.	Sunrise, Fla.
13	Edwin Joseph	DB	6' 0''	190	Fr.	Tamarac, Fla.
13	Jordan Travis	QB	6′ 1′′	212	R-Sr.	West Palm Beach, Fla.
14	Darrell Jackson, Jr.	DL	6' 5''	334	Jr.	Havana, Fla.
14	Johnny Wilson	WR	6' 7''	237	R-Jr.	Pacoima, Calif.
15	Tatum Bethune	LB	6′ 1′′	230	R-Sr.	Miami, Fla.
16	Quindarrius Jones	DB	6' 2''	191	Fr.	Meridian, Miss.
16	Dylan McNamara	QB	6' 2''	218	R-Fr.	Naples, Fla.
18	Blake Nichelson	LB	6' 3''	215	Fr.	Ripon, Calif.
18	Tate Rodemaker	QB	6' 4''	196	R-Jr.	Valdosta, Ga.
19	Gilber Edmond	DL	6' 4''	257	R-Jr.	Fort Pierce, Fla.
19	Vandrevius Jacobs	WR	6' 0''	175	Fr.	Fort Pierce, Fla.
20	Azareye'h Thomas	DB	6' 2''	194	So.	Niceville, Fla.
21	Greedy Vance, Jr.	DB	5′ 11′′	170	R-Jr.	Kenner, La.
21	Darion Williamson	WR	6' 3''	204	R-Jr.	Brownsville, Tenn.
22	CJ Campbell Jr.	RB	5' 9''	196	R-So.	Kaplan, La.
22	Jaden Jones	DL	6' 5''	252	R-So.	Montgomery, Ala.
23	Fentrell Cypress II	DB	6' 0''	187	R-Jr.	Rock Hill, S.C.
24	K.J. Kirkland	DB	6′ 1′′	197	Fr.	Jacksonville, Fla.
26	Caziah Holmes	RB	5′ 11′′	208	R-Jr.	Titusville, Fla.
26	Dwayne Wells Jr.	DB	6′ 1′′	201	R-Sr.	Tampa, Fla.
27	Ashlynd Barker	DB	6' 3''	206	R-Fr.	Columbus, Ga.
28	Justin Cryer	LB	6' 1''	225	Fr.	Katy, Texas
28	, Samuel Singleton Jr.	RB	5′ 11′′	188	Fr.	Charleston, S.C.
29	Rodney Hill	RB	5′ 10′′	190	R-Fr.	Statesboro, Ga.
29	Alex Mastromanno	Р	6′ 1′′	235	R-Jr.	Melbourne, Australia

29	Alex Mastromanno	Р	6′ 1′′	235	R-Jr.	Melbourne, Australia
30	Ja'Bril Rawls	DB	6′ 1′′	170	Fr.	Pensacola, Fla.
31	Solomon Lowery Jr.	WR	6' 3''	192	Fr.	St. Petersburg, Fla.
31	DeMarco Ward	LB	6′ 1′′	227	Fr.	Duluth, Ga.
32	Jeremiah Giedrys	WR	6′ 1′′	201	R-Jr.	Fernandina Beach, Fla.
32	Peter Warrick Jr.	DB	5' 10''	170	R-So.	Marietta, Ga.
33	Demetric Stephens	RB	5′ 11′′	205	Fr.	Tallahassee, Fla.
35	Dylan Brown-Turner	LB	6′ 1′′	210	Fr.	Dallas, Texas
36	Omar Graham, Jr.	LB	6′ 1′′	225	R-Fr.	Fort Lauderdale, Fla.
37	Christian White	DB	5′ 11′′	177	R-Fr.	Ellenwood, Ga.
38	Shyheim Brown	DB	6' 2''	205	R-So.	Lake City, Fla.
39	Jaden Floyd	DB	5′ 11′′	197	R-So.	Winter Garden, Fla.
39	Vance Nicklaus	ΤE	6′ 5′′	240	R-So.	Norcross, Ga.
41	AJ Cottrill	LB	6' 0''	222	R-Fr.	Tampa, Fla.

THE 2023 FLORIDA STATE **SEMINOLES**

NO.	NAME	POS.	HT.	WT.	YR.	HOMETOWN
42	Harold Stubbs IV	DB	5′ 11′′	173	R-Fr.	Jacksonville, Fla.
43	Danj Altine	DB	5' 9''	190	R-Sr.	Miami, Fla.
43	Mac Chiumento	Р	6' 4''	219	R-Fr.	Daytona Beach, Fla.
44	Joshua Farmer	DL	6' 3''	311	R-So.	Port St. Joe, Fla.
45	Preston Daniel	ΤE	6' 4''	236	R-Jr.	Memphis, Tenn.
45	Lamont Green, Jr.	DL	6' 3''	223	Fr.	Miami, Fla.
46	Ashton Bracewell	LB	6' 3''	227	Fr.	Palm Coast, Fla.
47	Jimmy Casey	ΤE	6'7''	237	R-Fr.	Quakertown, Penn.
47	Donny Hiebert	DB	6' 2''	196	Fr.	Gainesville, Fla.
48	Jayden Bradford	DB	6' 0''	172	Fr.	Kissimmee, Fla.
48	Jackson West	ΤE	6' 4''	244	R-So.	Huntsville, Ala.
49	James Rosenberry, Jr.	LS	6' 0''	230	R-Sr.	Delaware, Ohio
52	Robert Scott, Jr.	OL	6′ 5′′	313	R-Jr.	Conway, Ark.
53	Maurice Smith	OL	6' 3''	296	R-Jr.	Miami, Fla.
53	Brandon Torres	LB	6' 1''	225	Fr.	Naples, Fla.
54	Jaylen Early	OL	6' 4''	299	R-Fr.	Duncanville, Texas
54	Byron Turner, Jr.	DL	6' 4''	244	R-So.	Port Sulpher, La.
55	Braden Fiske	DL	6′ 5′′	297	R-Sr.	Michigan City, Ind.
55	Qae'shon Sapp	OL	6' 4''	325	R-Fr.	Leesburg, Ga.
56	KJ Sampson	DL	6' 3''	304	Fr.	New Bern, N.C.
57	Aaron Hester	DL	6' 2''	241	R-Fr.	Jacksonville, Fla.
58	Emile Aime	LB	5′ 9′′	220	R-So.	Miami Gardens, Fla.
58	Bless Harris	OL	6′ 5′′	326	R-Sr.	New Orleans, La.
60	Peyton Naylor	LS	5′ 10′′	191	Fr.	Tallahassee, Fla.
61	Mason Arnold	LS	6' 0''	215	R-So.	Tampa, Fla.
63	Jeremiah Byers	OL	6' 4''	325	R-Jr.	Austin, Texas
64	David Stickle	OL	6' 3''	285	R-Jr.	Pace, Fla.
65	Andre' Otto	OL	6′ 5′′	326	Fr.	Key West, Fla.
66	Ben Ostaszewski	OL	6' 3''	291	R-Jr.	Cumming, Ga.
67	Thomas Shrader	OL	6′ 5′′	295	R-Jr.	Venice, Fla.
68	LaNard Toney	OL	6' 0''	306	R-Fr.	Rockledge, Fla.
69	Kanaya Charlton	OL	6' 5''	338	R-Fr.	Brunswick, Ga.
70	Casey Roddick	OL	6' 4''	309	R-Sr.	Ojai, Calif.
71	D'Mitri Emmanuel	OL	6' 2''	309	R-Sr.	Charlotte, N.C.
72	Julian Armella	OL	6' 6''	320	R-Fr.	Miami, Fla.
75	Keiondre Jones	OL	6' 3''	332	R-Jr.	LaGrange, Ga.
76	Darius Washington	OL	6' 4''	306	R-Jr.	Pensacola, Fla.
77	Bryson Estes	OL	6' 3''	300	R-So.	McDonough, Ga.
78	Daughtry Richardson	OL	6' 5''	316	R-Fr.	Miami, Fla.
79	Lucas Simmons	OL	6' 8''	313	Fr.	Stockholm, Sweden
80	Goldie Lawrence	WR	6' 0''	193	Fr.	Sanford, Fla.
81	Joshua Burrell	Athlete	6' 2''	216	R-So.	Blythewood, S.C.
82	Carson Pielock	WR	6' 1''	192	R-Fr.	Lake Nona, Fla.
83	Zamari McKenley	WR	5' 10''	167	Fr.	Fort Lauderdale, Fla.
84	Kyle Morlock	TE	6' 6''	239	R-Jr.	Blairsville, Ga.
85	Markeston Douglas	TE	6' 4''	285	R-Jr.	Brownsville, Tenn.
86	Brian Courtney	ΤE	6' 3''	238	So.	Ashburn, Va.
88	Ryan Fitzgerald	K	6' 1''	198	R-Jr.	Coolidge, Ga.
88	Kentron Poitier	WR	6' 3''	205	R-Jr.	Coconut Grove, Fla.



ville, Fla. ami, Fla. ach, Fla. Joe, Fla. is, Tenn. ami, Fla. oast, Fla. n, Penn. ville, Fla. nee, Fla. ville, Ala. are, Ohio vay, Ark. ami, Fla. oles, Fla. le, Texas oher, La. City, Ind. burg, Ga. ern, N.C. ville, Fla. ens, Fla. eans, La. see, Fla. npa, Fla. n, Texas ace, Fla. lest, Fla. ing, Ga. nice, Fla. dge, Fla. vick, Ga. jai, Calif.

89	Xavier Perkins	DL	6' 4''	245	Fr.	Tampa, Fla.
89	Jerrale Powers	ΤE	6' 4''	236	R-Fr.	Fort Worth, Texas
91	Ayobami Tifase	DL	6' 4''	299	R-Fr.	Baltimore, Md.
92	Liam McCormick	DL	6' 3''	283	R-So.	Islip, N.Y.
93	Malakai Menzer	DL	6' 1''	247	R-Jr.	Punta Gorda, Fla.
94	George Sklavenitis	DL	6' 2''	242	R-Fr.	Cooper City, Fla.
95	Daniel Lyons	DL	6' 4''	288	R-Fr.	Miami, Fla.
96	Dante Anderson	DL	6' 3''	240	R-Fr.	Miami, Fla.
97	Dylan Brown	DL	6' 2''	335	R-Sr.	Tampa, Fla.
98	Grant Fielder	DL	6' 2''	235	Fr.	Smyrna, Ga.
98	Tyler Keltner	K	5′ 11′′	188	R-Sr.	Tallahassee, Fla.
99	Max Larson	K	6' 0''	196	R-So.	Davie, Fla.
99	Malcolm Ray	DL	6' 2''	292	R-Jr.	Miami Gardens, Fla.

THE 2023 VIRGINIA TECH



NO.	NAME	POS.	HT.	WT.	YR.	HOMETOWN
0	Ali Jennings	WR	6' 2''	202	Sr.	Richmond, Va.
0	Pheldarius Payne	DL	6' 3''	276	R-Sr.	Suffolk, Va.
1	Kyron Drones	QB	6' 2''	234	R-So.	Pearland, Texas
1	Dante Lovett	CB	6' 0''	190	Fr.	Crofton, Md.
2	Keyshawn Burgos	DL	6' 5''	245	So.	Chesterfield, Va.
2	Takye Heath	WR	5' 10''	167	Fr.	Richmond, Va.
3	Da'Wain Lofton	WR	5′ 11″	189	Jr.	Fort Worth, Texas
3	Norell Pollard	DL	6' 0''	288	Sr.	Apopka, Fla.
4	Mansoor Delane	СВ	6′ 1′′	182	So.	Silver Spring, Md.
4	Chance Fitzgerald	WR	6' 2''	191	Fr.	Nashville, Tenn.
5	Nasir Peoples	S	6' 0''	201	R-Sr.	Abington, Pa.
5	Xayvion Turner-Bradsh	naw WR	6' 0''	165	R-Fr.	Bluefield, Va.
6	Josh Fuga	DL	6' 2''	303	R-Sr.	Woodbridge, Va.
6	Grant Wells	QB	6' 2''	210	R-Sr.	Charleston, W.Va.
7	Keonta Jenkins	STAR	6' 3''	215	Sr.	Jacksonville, Fla.
8	Braylon Johnson	CB	6′ 1′′	175	Fr.	Richmond, Va.
8	Dae'Quan Wright	ΤE	6' 4''	249	So.	Perry, Ga.
9	Da'Quan Felton	WR	6' 5''	215	R-Sr.	Portsmouth, Va.
9	Cameren Fleming	S	6' 0''	197	Fr.	North Chesterfield, Va.
11	Devin Alves	S	6' 3''	190	R-Fr.	Melbourne, Fla.
11	Tucker Holloway	WR	6' 2''	185	So.	Andrews, N.C.
12	Stephen Gosnell	WR	6' 2''	198	Sr.	Pilot Mountain, N.C.
13	Marcell Baylor	WR	6' 0''	185	Fr.	Radford, Va.
13	Derrick Canteen	СВ	5′ 11″	194	R-Sr.	Evans, Ga.
14	Cole Beck	ATH	6′ 1′′	192	Sr.	Blacksburg, Va.
14	Jonathan Pennix	СВ	6' 0''	180	Fr.	Concord, Va.
15	Jaylen Jones	S	6′ 1′′	199	Jr.	Richmond, Va.
15	Jackson Sigler	QB	6' 0''	196	Fr.	Stafford, Va.
16	Luke Bussel	S	6′ 1′′	222	R-Sr.	Chesapeake, Va.
16	Tralon Mitchell	RB	6' 0''	214	Fr.	Middlesex, N.C.
17	Cole Nelson	DL	6' 3''	247	Jr.	Johns Creek, Ga.
17	Dylan Wittke	QB	6′ 1′′	191	Fr.	Buford, Ga.
18	Mose Phillips III	S	6' 2''	195	Fr.	Nashville, Tenn.
18	William "Pop" Watson	III QB	5′ 11″	190	Fr.	Springfield, Mass.
19	Ben Locklear	QB	6' 5''	246	R-So.	Fredericksburg, Va.
20	P.J. Prioleau	RB	5′ 11″	174	R-So.	Radford, Va.
20	Caleb Woodson	STAR	6' 3''	218	Fr.	Haymarket, Va.
21	Jeremiah Coney	RB	6' 0''	196	Fr.	Richmond, Va.
21	Keli Lawson	LB	6' 4''	223	R-So.	Stephens City, Va.
22	Bryce Duke	RB	5′ 11″	202	So.	Leesburg, Va.
22	Mario Kendricks	DL	6' 0''	294	Sr.	Kissimmee, Fla.
23	Thomas Williams	СВ	5′ 11″	182	Fr.	Greenville, S.C.
24	Jaden Keller	LB	6' 3''	230	R-So.	Bristol, Tenn.
24	Malachi Thomas	RB	6' 0''	207	R-So.	Hartwell, Ga.
26	Ayden Greene	WR	6' 2''	185	Fr.	Knoxville, Tenn.
26	Jalen Stroman	S	6' 1''	196	Jr.	Bristow, Va.
27	Tyler Childress	S	6' 2''	196	R-So.	Huntingtown, Md.
28	Chance Black	RB	6′ 1′′	197	R-So.	Roebuck, S.C.
28	Antonio Cotman Jr.	STAR	6' 2''	192	Fr.	Richmond, Va.

20	chunce black	КD	01	121	IX 50.	Nocoucit, 5.0.
28	Antonio Cotman Jr.	STAR	6' 2''	192	Fr.	Richmond, Va.
29	Nyke Johnson	S	5' 11''	193	R-So.	Florence, S.C.
30	Krystian Williams	СВ	6' 0''	180	Fr.	Richmond, Va.
31	Jason Abbey	DL	6' 3''	225	Fr.	Richmond, Va.
31	Luke Shields	WR	6' 0''	168	R-Fr.	Centreville, Va.
32	Gunner Givens	DL	6' 5''	286	R-Fr.	Covington, Va.
33	Miles Ellis	СВ	5′ 11″	168	R-So.	Glen Allen, Va.
33	Bhayshul Tuten	RB	5′ 11″	205	Jr.	Paulsboro, N.J.
34	Alan Tisdale	LB	6' 3''	225	R-Sr.	Greensboro, N.C.
35	Cade Herdman	S	6' 0''	176	R-Fr.	Leesburg, Va.
35	Sam Hughes	STAR	6′ 1′′	218	R-So.	Arlington, Va.
36	Brody Jones	STAR	6' 2''	213	Fr.	Bristol, Va.
37	Josh Gholston	CB	6' 0''	177	R-So.	Blacksburg, Va.
38	Jayden McDonald	LB	6' 4''	236	R-So.	Salem, Va.
39	Jorden McDonald	DL	6' 4''	243	R-So.	Salem, Va.

THE 2023 VIRGINIA TECH



NO.	NAME	POS.	HT.	WT.	YR.	HOMETOWN
40	Stephon Hicks	S	6' 0''	204	Fr.	Chester, Va.
40	Cole Pickett	ΤE	6' 3''	235	R-So.	Galax, Va.
41	George Ballance	LB	6' 0''	227	Fr.	Virginia Beach, Va.
41	Khiari Miller	FB	5′ 10″	249	R-Fr.	Perry, Ga.
42	Aycen Stevens	LB	6' 4''	241	Fr.	Indianapolis, Ind.
43	Josh Hand	LB	6′ 1″	221	R-Fr.	Ashburn, Va.
44	Dorian Strong	СВ	6' 0''	182	R-Jr.	Upper Marlboro. Md.
46	Ishmael Findlayter	DL	6' 4''	250	Fr.	Toronto, Ontario, Canada
47	Griffin Armstrong	LS	5′ 10″	236	R-Jr.	Blacksburg, Va.
47	Tavorian Copeland	LB	6' 3''	183	Fr.	Appomattox, Va.
48	Matt Johnson	LB	6' 0''	231	R-Sr.	Richmond, Va.
49	Jimmy Mullen	DL	6′ 1′′	265	Fr.	Kearny, N.J.
50	Darius Taylor	LB	6' 0''	223	Fr.	Richmond, Va.
52	Antwaun Powell-Ryland		6' 3''	244	Jr.	Portsmouth, Va.
52	Tyler Smedley	OL	6' 2''	308	R-So.	Ashburn, Va.
53	Will Johnson	LB	6' 2''	226	R-So.	Leonardtown, Md.
54	Grant Karczewski	OL	6' 7''	265	Fr.	Crozet, Va.
54	Malachi Madison	DL	6' 3''	277	R-Fr.	Chester, Va.
55	Lemar Law Jr.	DL	6' 5''	324	R-Fr.	Virginia Beach, Va.
56	Layth Ghannam	OL	6' 5''	287	Fr.	Charleston, W.Va.
56	C.J. McCray	DL	6' 3''	250	R-Jr.	Lumberton, N.C.
57	Brayden DeMasi	OL	6' 4''	289	Fr.	Blacksburg, Va.
57	James Jennette	DL	6' 4''	210	So.	Durham, N.C.
58	Jack Hollifield	OL	6' 3''	303	R-So.	Shelby, N.C.
59	Gabriel Arena	OL	6' 5"	280	Fr.	Harrisburg, Pa.
60	Caleb Nitta	OL	6' 2''	280	Fr.	Leesburg, Va.
61	Braelin Moore	OL	6' 3''	292	R-Fr.	Bethlehem, Pa.
63	Griffin Duggan	OL	6' 5"	297	R-So.	Suffolk, Va.
64	Elijah Klock	DL	6′ 1′′	259	R-Fr.	Moraga, Calif.
64	Lance Williams	OL	6' 3''	292	Fr.	Alcoa, Tenn.
65	Xavier Chaplin	OL	6' 6''	312	R-Fr.	Seabrook, S.C.
66	Hunter McLain	OL	6' 4''	293	R-Fr.	Dalevile, Va.
67	Hannes Hammer	OL	6' 7''	286	Fr.	Cologne, Germany
68	Kaden Moore	OL	6' 3''	296	R-Jr.	Bethlehem, Pa.
70	Parker Clements	OL	6' 7''	300	R-Jr.	Lugoff, S.C.
71	Clayton Frady	OL	6' 4''	293	Sr.	Sylva, N.C.
74	Jayson Morgan	OL	6' 8''	255	Fr.	Glen Allen, Va.
75	Bob Schick	OL	6' 6''	303	R-Jr.	Midway, Utah
76	Johnny Dickson	OL	6' 3''	291	R-Fr.	Corpus Christi, Texas
77	Brody Meadows	OL	6' 6"	314	R-Fr.	Bluefield, Va.
79	Johnny Garrett	OL	6' 5"	310	R-Fr.	Scituate, Mass.
81	Jordan Tapscott	WR	6' 0''	180	Fr.	Warrenton, Va.
82	Benji Gosnell	ΤE	6' 5"	247	R-Fr.	Pilot Mountain, N.C.
83	Jaylin Lane	WR	5′ 10″	192	Sr.	Clover, S.C.
83	Kyle Lowe	K	6' 3''	201	R-Jr.	Midlothian, Va.
85	Ja'Ricous Hairston	ΤE	6' 2''	237	Fr.	Bassett, Va.
85	Peter Moore	Р	6′ 1″	200	R-Jr.	Davidsonville, Md.
86	Nick Gallo	ΤE	6' 4''	245	Sr.	Richboro, Pa.
87	Harrison Saint Germain		6' 4''	242	R-Fr.	Centreville, Va.
88	Zeke Wimbush	TE	6' 2''	235	Fr.	Ashburn, Va.
89	Latrell Sutton	WR	6' 3''	201	R-Fr.	Richmond, Va.
91	Wilfried Pene	DL	6' 3''	285	R-Jr.	Tours, France
93	Bryce LaFollette	Р	6' 3''	210	R-Fr.	Chesapeake Beach, Md.
95	Nick Veltsistas	Р	6' 2"	203	R-So.	Fairfax, Va
96	Christian Epling	LS	6' 2"	208	R-Fr.	Dacula, Ga.
97	John Love	K	5′ 11″	179	R-Fr.	Spartanburg, S.C.
99	Justin Pollock	LS	6' 2"	239	R-Sr.	Amelia County, Va.
99	Cole Reemsnyder	ΤE	6' 6''	228	R-Fr.	South Riding, Va.

COACHES



HEAD COACH MIKE NORVELL

ALEX ATKINS

OFFENSIVE COORDINATOR/ OFFENSIVE LINE

ADAM FULLER DEFENSIVE COORDINATOR

JOHN PAPUCHIS

SPECIAL TEAMS COORDINATOR/ DEFENSIVE ENDS

RANDY SHANNON

CO-DEFENSIVE COORDINATOR/ LINEBACKERS

CHRIS THOMSEN

DEPUTY HEAD COACH/TIGHT ENDS

ODELL HAGGINS

ASSOCIATE HEAD COACH/ DEFENSIVE TACKLES

RON DUGANS

WIDE RECEIVERS

DAVID JOHNSON

RUNNING BACKS

TONY TOKARZ

QUARTERBACKS

PATRICK SURTAIN SR.

DEFENSIVE BACKS



COACHES



HEAD COACH BRENT PRY

TYLER BOWEN

OFFENSIVE COORDINATOR/ QUARTERBACKS

STU HOLT

SPECIAL TEAMS COORDINATOR/ TIGHT ENDS

FONTEL MINES

OFFENSIVE RECRUITING COORDINATOR/WIDE RECEIVERS

SHAWN QUINN STARS/NICKELS

RON CROOK OFFENSIVE LINE

J.C. PRICE ASSOCIATE HEAD COACH/ DEFENSIVE LINE

CHRIS MARVE

DEFENSIVE COORDINATOR/ LINEBACKERS

DEREK JONES

DEFENSIVE RECRUITING COORDINATOR/CORNERBACKS

PIERSON PRIOLEAU

SAFETIES

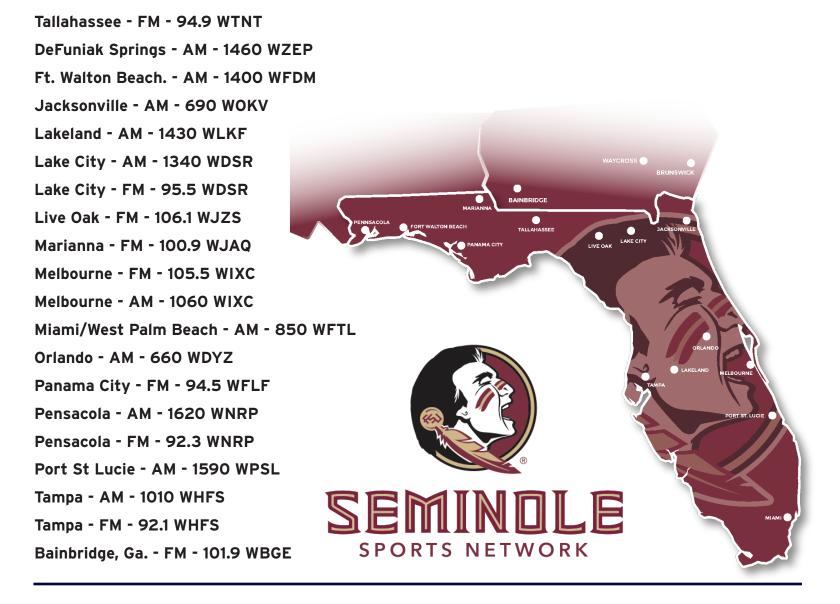
ELIJAH BROOKS

RUNNING BACKS



SEMINOLE SPORTS NETWORK

2023 SEMINOLE SPORTS NETWORK AFFILIATES FOOTBALL GAMES AND MIKE NORVELL TALK SHOW PLEASE CHECK SEMINOLES.COM FOR UP-TO-DATE LISTINGS



SEMINOLE SPORTS NETWORK BROADCASTERS


Jeff Culhane was named Director of Broadcasting for LEARFIELD's Seminole Sports Properties on June 20, 2022, and is in his first season serving as the voice for Florida State football and men's basketball. Culhane has over 20 years of multimedia experience and has extensive experience growing radio networks through adding new affiliates and producing original content, including daily shows, weekly features and podcasts that highlight student-athletes and coaches in each program.

Tom Block is currently in his 29th year on the FSU radio network. Block holds the role of VP of Advanced Relations for the FSU Foundation and was the former Sports Director at WTXL ABC 27. In addition to Sports Director, Block has been a longtime announcer for various sports networks including Sunshine Network, Sun Sports, Bally Sports Florida, ESPNU and ACCN.

William "Bar None" Floyd started as an Analyst in 2008 alongside legendary FSU voice Gene Deckerhoff after a decorated college and pro football career. Floyd is the most recent fullback to be selected in the first round of the NFL Draft (1994) and spent seven seasons in the pros, winning a Super Bowl with the San Francisco 49ers. Floyd was inducted in the FSU Football Hall of Fame in 2017 and was an ACC Legends inductee in 2006.



JEFF CULHANE Play-By-Play



WILLIAM "BAR NONE" FLOYD Analyst



TOM BLOCK Sideline, Pregame Show Host

ACC Conference Standing	S	АСС
	ACC Record	Overall Record
LOUISVILLE	3-0	5-0
Florida State	2-0	4-0
North Carolina	1-0	4-0
Duke	1-0	4-1
VIRGINIA TECH	1-0	2-3
NC State	1-1	3-2
Georgia Tech	1-1	2-3
Clemson	1-2	3-2
BOSTON COLLEGE	1-2	2-3
Μιαμι	0-0	4-0
Syracuse	0-1	4-1
Wake Forest	0-1	3-1
Рітт	0-2	1-4
Virginia	0-2	0-5

AP TOP 25 STANDINGS

Team	2023 Record	Previous
1 GEORGIA	5-0	1
2 MICHIGAN	5-0	2
3 TEXAS	5-0	3
④ ΟΗΙΟ STATE	4-0	4
5 Florida State	4-0	5
6 Penn State	5-0	6
7 Washington	5-0	7
⁸ Oregon	5-0	10
9 USC	5-0	9
10 NOTRE DAME	5-1	11
11 Alabama	4-1	12
12 Οκιαμομα	5-0	14
13 WASHINGTON STATE	4-0	16
14 North Carolina	4-0	15
15 Oregon State	4-1	19
16 OLE MISS	4-1	20
17 ΜΙΑΜΙ	4-0	18
18 Utah	4-1	10
19 Duke	4-1	17
🥺 Κεντυςκή	5-0	NR
21 MISSOURI	5-0	23
22 TENNESSEE	4-1	21

