FLORIDA STATE 2023 FOOTBALL GAMEDAY





PRESENTED BY







Allstate.

Save on auto insurance spend on Noles® merch

Safe driving and Drivewise® saves you 40%*

*INSURANCE FEATURE NOT AVAILABLE IN EVERY STATE. Countrywide average premium savings for customers with safe driving discounts and Drivewise vs. those without. Savings vary by state, based on driving behaviors & based on how you buy. Subject to terms, conditions & availability. In some states, through your participation in Drivewise, your driving data may be used for purposes of rating & your rate could increase with high-risk driving. Allstate Fire and Casualty Ins. Co. & affiliates. 3100 Sanders Rd, Northbrook, IL. © 2023 Allstate Insurance Co.

Marks are registered trademarks of their respective owners.





GAMEDAY



FLORIDA STATE vs. DUKE

- Florida State hosts Duke inside a sold-out Doak Campbell Stadium as part of Homecoming activities on the FSU campus in a primetime matchup on ABC. Florida State, which is also celebrating its inaugural Seminole Heritage game, is playing on ABC for the sixth time in seven games this season.
- The Seminoles defeated Syracuse 41-3 last week to improve to 6-0 overall and 4-0 in the ACC. The overall and ACC records are FSU's best start in each category since 2015. Florida State's defense held the Orange to three points for the second straight game in the series, marking the sixth time in program history the Seminoles held an ACC opponent to three or fewer points in back-to-back games.
- Florida State is No. 4 in this week's Associated Press poll. It is the seventh consecutive week FSU has been ranked in the top-5, the program's longest streak since 2013-14 when Florida State was in the top-5 for 27 consecutive polls.
- The Seminoles extended their winning streak to 12 games, the longest active streak in the ACC and the 3rd-longest active streak in the country. During its streak, Florida State has outscored its opponents 506-219.
- FSU has scored at least 30 points in 12 straight games, the longest active streak in the ACC, the 2nd-longest active streak in the nation and the 2nd-longest streak in ACC history, trailing only FSU's 17 games from 2012-14.
- Florida State is one of two teams ranked in the top-20 in red zone offense and red zone defense. FSU's offense ranks 8th in the country having converted 95.8 percent of its red zone opportunities into points, and the defense has held opponents to points on 71.4 percent of red zone trips to rank 16th nationally.
- The Seminoles are one of seven teams nationally to have a receiver and a rusher with a three-touchdown game this season. Keon Coleman caught a career-high three scores vs. No. 5 LSU, and Trey Benson tied his single-game career-high with three rushing scores vs. Southern Miss. Coleman is one of 24 receivers nationally with a three-touchdown game this year, and Benson is one of 43 players with three rushing scores in a game.

Game day taste you can't beat



ZERO CALORIE COLA

R

Best Coke. Ever?

© 2023 The Coca-Cola Company. "Coke" and "Coca-Cola" are registered trademarks of The Coca-Cola Company.

IN CASE YOU MISSED IT



QUICK HITS


- Florida State's defense has faced 35 plays inside their 10-yard line this season and allowed just nine touchdowns. In the 45-24 win over No. 5 LSU, the Seminoles faced 10 snaps inside their own 5-yard line and allowed only two scores. On LSU's first drive of the game, the Tigers had six plays inside the five-yard line, including four snaps from the 1-yard line, and the FSU defense forced a turnover on downs with a 13-yard sack on 4th-and-1. Syracuse did not have a snap inside the 10-yard line and took only one snap inside FSU's 15-yard line.
- The Seminoles have scored on 10 of their 12 opening drives of a half this season. In those half-opening drives, Florida State has scored seven touchdowns and three field goals for an average of 4.9 points per drive.
- Florida State made 10 tackles for loss while allowing 0 TFLs, including sacks, in its win at Boston College. It was the first time in recorded program history FSU did not allow a TFL against an FBS opponent and the first time nationally a team had 10 TFLs while allowing 0 against a P5 opponent since Missouri's 2017 win over Florida. The only other time FSU did not allow a tackle for loss in a game was 2012 vs. FCS Murray State.
- FSU scored 31 points after halftime vs. No. 5 LSU, the most second-half points against a top-5 opponent in program history. It also was the most second-half points nationally against a top-5 opponent in a non-playoff game since September 26, 2020, when Kansas State scored 31 second-half points at No. 3 Oklahoma. That has only happened two other times since the beginning of the 2014 season, both in 2018, when Purdue scored 35 second-half points against No. 2 Ohio State and Ohio State scored 38 second-half points against No. 4 Michigan. The only other team to score at least 31 points in a game against a top-5 opponent this season is Texas' 34-24 win over No. 3 Alabama.

It's the traditions, triumphs and rivalries. It's the culture, competition and unrivaled coverage, year-round.

It's more than the game. Come for it all.



CONEFOR



SCHEDULE & RESULTS

| | 6-0 (4-0) | |
|---|---------------------------------|------------|
| VS. #5 LSU SEPTEMBER 3 | 45-24 TV: ABC | W |
| VS. SOUTHERN MISS SEPTEMBER 9 | 66-13 TV: ACC NETWORK | W |
| BOSTON COLLEGE SEPTEMBER 16 | 31-29 TV: ABC | W |
| OUDER 23 OUDER 23 | 31-24 OT TV: ABC | W |
| vs. VIRGINIA TECH OCTOBER 7 | 39-17 TV: ABC | W |
| vs. SYRACUSE OCTOBER 14 | 41-3 TV: ABC | W |
| VS. #16 DUKE OCTOBER 21 | 7:30 P.M. TV: ABC | \bigcirc |
| @ WAKE FOREST OCTOBER 28 | TBD TV: | \bigcirc |
| OVEMBER 4 | TBD TV: | \bigcirc |
| VS. MIAMI NOVEMBER 11 | TBD TV: | \bigcirc |





















vs. NORTH ALABAMA

TBD





NOVEMBER 18



@ FLORIDA

NOVEMBER 25







THE OFFICIAL EMPANADAS OF FLORIDA STATE ATHLETICS

CLICK HERE TO LEARN MORE!



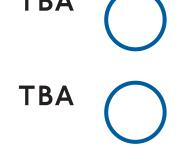
SCHEDULE & RESULTS

| | 5-1 | (2-0) |
|--------|--|-----------|
| | VS. #9 CLEMSON SEPTEMBER 4 | 28-7 W |
| | VS. LAFAYETTE SEPTEMBER 9 | 42-7 W |
| Ν | VS. NORTHWESTERN SEPTEMBER 16 | 38-14 W |
| | OUDER 23 | 41-7 W |
| 勒 | vs. #11 NOTRE DAME SEPTEMBER 30 | 14-21 L |
| | VS. NC STATE OCTOBER 14 | 24-3 W |
| | The second state A state A state A state CTOBER 21 A state | 7:30 P.M. |
| | The second state of the second state o | тва |
| W F | VS. WAKE FOREST NOVEMBER 2 | тва |
| | The second state of the second state o | тва |
| | @ VIRGINIA | ТВА |



NOVEMBER 18

VS. PITT NOVEMBER 25



EASY TO DRINK EASY TO ENJOY



WAYS BREWED, USING THE CHOICE OPS, BEST BARLEY MALT, AND RIC S BREWED, USING THE CHOICE BEST BARLEY MALT, AND RIC





PROUD SPONSOR OF FLORIDA STATE ATHLETICS

ENJOY RESPONSIBLY 21+ © 2023 Anheuser-Busch, Bud Light® Beer, St. Louis, MO

STATISTICAL COMPARISON



FLORIDA STATE SEMINOLES

| JLWIINULLJ | | |
|-----------------|---------------|------------------|
| | Florida State | Opponents |
| Points Per Game | 42.2 | 18.3 |
| Yards Per Game | 449.3 | 362.8 |
| Passing YPG | 272.0 | 221.5 |
| Rushing YPG | 177.3 | 141.3 |
| | | |

DUKE BLUE DEVILS

| | Duke | Opponents |
|-----------------|-------|------------------|
| Points Per Game | 32.6 | 11.2 |
| Yards Per Game | 405.4 | 297.2 |
| Passing YPG | 206.0 | 159.0 |
| Rushing YPG | 199.4 | 138.2 |



Proud to provide your LOCAL coverage of FSU Athletics on your LOCAL @iHeartRADIO stations!







QUARTERBACK



GB #13 JORDAN TRAVIS

- One of three QBs nationally with at least 180 pass attempts and one or zero interceptions.
- Active streak of 169 passes without an interception is 5th-longest in FSU history.
- Broke FSU's career touchdown responsibility record at Clemson, passing 2000 Heisman Trophy winner Chris Weinke...record-breaking TD was game-

winning pass in OT.

- Has thrown at least one touchdown pass in 18 consecutive games, FSU's longest stretch since 2013 Heisman Trophy winner Jameis Winston's 27-game streak in 2013-14.
- Has accounted for multiple TDs in 13 consecutive games, the longest active streak in the nation and FSU's longest

streak since Jameis Winston's 14-game streak in 2013-14.

- Registered 99.9 ESPN QBR in 2nd half vs. No. 5 LSU, the highest rating in a half by any quarterback nationally vs. a ranked opponent since Jameis Winston in 2013.
- Posted career-high four passing touchdowns in 45-24 win vs. No. 5 LSU.

How Noles Do Tolls



Let your team spirit drive you. Personalize your windshield with the NolePass toll sticker, a product of E-PASS. Whether you're headed to the next game, work or school, NolePass gets you there faster - and it works on all toll roads in FL, GA and NC. Plus, it's the only way rivals will see you coming.

Hey Nole fans, what's on your windshield?





GetNolePass.com

Available at the FSU Bookstore and Seminole Sportshop

No monthly fees

- Save up to 30% over paying tolls with cash
- Pays for parking at Orlando Intl. Airport and Port Canaveral
- Works on all toll roads in FL, GA, NC
- \$18.50 + tax and only \$10 in prepaid tolls to get started

Where to Get Nole

407-823-7277 or 1-800-353-7277

Walk-In E-PASS Service Center • 525 S. Magnolia Avenue, Orlando, FL 32801





CENTRAL FLORIDA

AUTHORITY

NolePass is a product of E-PASS, operated and managed by the Central Florida Expressway Authority.



RUNNING BACK



RB #3 TREY BENSON

Returning All-ACC back Trey Benson set the FSU single-game record (min. 10 rushes) with 18.2 yards per carry against Virginia Tech, running for 200 yards on just 11 rushes with two touchdowns. Benson's rushing total is the 2nd-most in the ACC this year (most in a conference game) and the 5th-most in Doak Campbell Stadium's

74-year history.

 Benson - who was named the ACC & Doak Walker Award National Running Back of the Week - had second-half touchdown runs of 62 and 85 yards, the first Nole since Chris Thompson in 2012 with multiple 60-yard rushing touchdowns in a game. Those two runs are the longest of his career, and FSU's longest offensive plays of the season. His 85-yard run is the longest in the ACC and 3rd-longest nationally in 2023.

• The last Nole with at least 200 yards was Dalvin Cook in 2016 against Syracuse. They are the only Noles with a 200-yard rushing game since the 1980s.



EXPERIENCE IN THE SECOND SECON

WIN TICKETS AND HOTEL TO THE MIAMI GAME ON NOVEMBER 11TH!

FOUR (4) GAME TICKETS

FOUR (4) PRE-GAME HOSPITALITY PASSES

HOTEL ACCOMMODATIONS

NOLES GEAR

REGISTER TO WIN AT SEMINOLES.COM/FFBISWEEPS!

GO TO FFBIC.COM TO FIND YOUR LOCAL FARM BURAU INSURANCE TEAM.

HELPING YOU IS WHAT WE DO BEST.

WIDE RECEIVER



WR #4 **KEON COLEMAN**

- A Biletnikoff Award candidate, Coleman leads FSU with 29 catches, 418 receiving yards and 7 receiving touchdowns.
- Caught nine passes for 140 yards and a touchdown against Syracuse...added 107 punt return yards on six returns.
- Just the second player in FSU history joining Peter Warrick with at least 100 receiving yards and 100 punt return yards in a single game. Warrick did it twice in his career.
- Coleman's 58-yard touchdown against the

Orange was the longest of his career, and FSU's longest completion of the season. His 72-yard punt return was the longest for FSU since 2018, and the 18th-longest in school history.

- Coleman's 72-yard punt return is the 10th-longest nationally in 2023. His 107 punt return yards are the 4th-most in a game this season. •
- The 247 all-purpose yards are the 14th-most in FSU history.
- Coleman caught two touchdowns at Clemson

- including a 24-yard reception in overtime to lead FSU past the Tigers, 31-24. It was FSU's first road overtime win in school history.

N.

- Coleman began his FSU career with 9 catches, 122 yards and 3 touchdowns in the season ٠ opener against No. 5 LSU.
- Coleman's three touchdowns are the most in the ACC this season, the most for a Seminole since 2017, the most in an FSU season opener since 2013 and the most for a Seminole in their Florida State debut.

DEFENSIVE END



JARED VERSE

All-ACC defensive end Jared Verse - who entered the year on the Bednarik, Walter Camp and Lombardi Award Watch Lists, as well as the Nagurski and Wuerffel Trophy Watch Lists - tied a career high with 2.0 sacks against Virginia Tech, increasing his team-high career total to 11.5 at Florida State. He also leads FSU with 21.5 career TFL, and accounted for both of the Noles sacks against the Hokies.

- In FSU's rout of Syracuse, Verse scooped up a fumble caused by Joshua Farmer and returned it 11 yards, his second career fumble recovery.
- Verse, Farmer and Patrick Payton lead FSU's defensive line with 4.5

TFL this year.

- At Boston College, Verse added 1.5 tackles for loss and four total tackles. He has 2.5 sacks on the season.
- Verse ranks 2nd nationally among active players with 1.19 TFL per game in his FBS career. He is 3rd with 0.64 sacks per game.

THE 2023 FLORIDA STATE SEMINOLES



| NO. | NAME | POS. | HT. | WT. | YR. | HOMETOWN |
|-----|----------------------|------|---------|-----|-------|-----------------------|
| 0 | Ja'Khi Douglas | WR | 5' 9'' | 189 | R-Jr. | Houma, La. |
| 0 | Fabien Lovett, Sr. | DL | 6' 4'' | 318 | R-Sr. | Vicksburg, Miss. |
| 1 | Akeem Dent | DB | 6′ 1′′ | 191 | R-Sr. | Pahokee, Fla. |
| 3 | Trey Benson | RB | 6′ 1′′ | 223 | R-Jr. | Greenville, Miss. |
| 3 | Kevin Knowles II | DB | 5′ 11′′ | 187 | Jr. | Hollywood, Fla. |
| 4 | Keon Coleman | WR | 6' 4'' | 215 | Jr. | Opelousas, La. |
| 4 | Kalen DeLoach | LB | 6′ 1′′ | 212 | R-Sr. | Savannah, Ga. |
| 5 | Deuce Spann | WR | 6' 4'' | 207 | R-Jr. | St. Petersburg, Fla. |
| 5 | Jared Verse | DL | 6' 4'' | 260 | R-Jr. | Dayton, Ohio |
| 6 | Jaheim Bell | ΤE | 6' 3'' | 239 | R-Jr. | Lake City, Fla. |
| 6 | Dennis Briggs, Jr. | DL | 6' 4'' | 290 | R-Sr. | Kissimmee, Fla. |
| 7 | Destyn Hill | WR | 6' 0'' | 193 | Fr. | New Orleans, La. |
| 7 | Jarrian Jones | DB | 6' 0'' | 191 | R-Sr. | Magee, Miss. |
| 8 | Renardo Green | DB | 6' 0'' | 186 | R-Sr. | Orlando, Fla. |
| 8 | Hykeem Williams | WR | 6' 2'' | 208 | Fr. | Fort Lauderdale, Fla. |
| 9 | Lawrance Toafili | RB | 6' 0'' | 188 | R-Jr. | St. Petersburg, Fla. |
| 10 | AJ Duffy | QB | 6' 2'' | 217 | R-Fr. | Inland Empire, Calif. |
| 10 | DJ Lundy | LB | 6' 1'' | 244 | R-Jr. | Ocilla, Ga. |
| 11 | Brock Glenn | QB | 6' 2'' | 213 | Fr. | Covington, Tenn. |
| 11 | Patrick Payton | DL | 6' 5'' | 239 | R-So. | Miami, Fla. |
| 12 | Michael Grant | QB | 6' 3'' | 201 | Fr. | Tallahassee, Fla. |
| 12 | Conrad Hussey | DB | 6' 0'' | 195 | Fr. | Sunrise, Fla. |
| 13 | Edwin Joseph | DB | 6' 0'' | 190 | Fr. | Tamarac, Fla. |
| 13 | Jordan Travis | QB | 6′ 1′′ | 212 | R-Sr. | West Palm Beach, Fla. |
| 14 | Darrell Jackson, Jr. | DL | 6' 5'' | 334 | Jr. | Havana, Fla. |
| 14 | Johnny Wilson | WR | 6' 7'' | 237 | R-Jr. | Pacoima, Calif. |
| 15 | Tatum Bethune | LB | 6' 1'' | 230 | R-Sr. | Miami, Fla. |
| 16 | Quindarrius Jones | DB | 6' 2'' | 191 | Fr. | Meridian, Miss. |
| 16 | Dylan McNamara | QB | 6' 2'' | 218 | R-Fr. | Naples, Fla. |
| 18 | Blake Nichelson | LB | 6' 3'' | 215 | Fr. | Ripon, Calif. |
| 18 | Tate Rodemaker | QB | 6' 4'' | 196 | R-Jr. | Valdosta, Ga. |
| 19 | Gilber Edmond | DL | 6' 4'' | 257 | R-Jr. | Fort Pierce, Fla. |
| 19 | Vandrevius Jacobs | WR | 6' 0'' | 175 | Fr. | Fort Pierce, Fla. |
| 20 | Azareye'h Thomas | DB | 6' 2'' | 194 | So. | Niceville, Fla. |
| 21 | Greedy Vance, Jr. | DB | 5′ 11′′ | 170 | R-Jr. | Kenner, La. |
| 21 | Darion Williamson | WR | 6' 3'' | 204 | R-Jr. | Brownsville, Tenn. |
| 22 | CJ Campbell Jr. | RB | 5' 9'' | 196 | R-So. | Kaplan, La. |
| 22 | Jaden Jones | DL | 6' 5'' | 252 | R-So. | Montgomery, Ala. |
| 23 | Fentrell Cypress II | DB | 6' 0'' | 187 | R-Jr. | Rock Hill, S.C. |
| 24 | K.J. Kirkland | DB | 6' 1'' | 197 | Fr. | Jacksonville, Fla. |
| 26 | Caziah Holmes | RB | 5′ 11′′ | 208 | R-Jr. | Titusville, Fla. |
| 26 | Dwayne Wells Jr. | DB | 6′ 1′′ | 201 | R-Sr. | Tampa, Fla. |
| 27 | Ashlynd Barker | DB | 6' 3'' | 206 | R-Fr. | Columbus, Ga. |
| 28 | Justin Cryer | LB | 6′ 1′′ | 225 | Fr. | Katy, Texas |
| 28 | Samuel Singleton Jr. | RB | 5′ 11′′ | 188 | Fr. | Charleston, S.C. |
| 29 | Rodney Hill | RB | 5′ 10′′ | 190 | R-Fr. | Statesboro, Ga. |
| 29 | Alex Mastromanno | Р | 6′ 1′′ | 235 | R-Jr. | Melbourne, Australia |
| 20 | la/Pril Dawle | DD | 6' 1'' | 170 | Гr | Densacola Ela |

| 30 | Ja'Bril Rawls | DB | 6′ 1′′ | 170 | Fr. | Pensacola, Fla. |
|----|--------------------|----|---------|-----|-------|------------------------|
| 31 | Solomon Lowery Jr. | WR | 6' 3'' | 192 | Fr. | St. Petersburg, Fla. |
| 31 | DeMarco Ward | LB | 6′ 1′′ | 227 | Fr. | Duluth, Ga. |
| 32 | Jeremiah Giedrys | WR | 6' 1'' | 201 | R-Jr. | Fernandina Beach, Fla. |
| 32 | Peter Warrick Jr. | DB | 5' 10'' | 170 | R-So. | Marietta, Ga. |
| 33 | Demetric Stephens | RB | 5′ 11′′ | 205 | Fr. | Tallahassee, Fla. |
| 35 | Dylan Brown-Turner | LB | 6' 1'' | 210 | Fr. | Dallas, Texas |
| 36 | Omar Graham, Jr. | LB | 6' 1'' | 225 | R-Fr. | Fort Lauderdale, Fla. |
| 37 | Christian White | DB | 5′ 11′′ | 177 | R-Fr. | Ellenwood, Ga. |
| 38 | Shyheim Brown | DB | 6' 2'' | 205 | R-So. | Lake City, Fla. |
| 39 | Jaden Floyd | DB | 5′ 11′′ | 197 | R-So. | Winter Garden, Fla. |
| 39 | Vance Nicklaus | ΤE | 6' 5'' | 240 | R-So. | Norcross, Ga. |
| 41 | AJ Cottrill | LB | 6' 0'' | 222 | R-Fr. | Tampa, Fla. |
| | | | | | | |

THE 2023 FLORIDA STATE SEMINOLES

| NO. | NAME | POS. | HT. | WT. | YR. | HOMETOWN |
|----------|----------------------------------|----------|------------------|------------|----------------|-----------------------------------|
| 42 | Harold Stubbs IV | DB | 5′ 11′′ | 173 | R-Fr. | Jacksonville, Fla. |
| 43 | Danj Altine | DB | 5' 9'' | 190 | R-Sr. | Miami, Fla. |
| 43 | Mac Chiumento | Р | 6' 4'' | 219 | R-Fr. | Daytona Beach, Fla. |
| 44 | Joshua Farmer | DL | 6' 3'' | 311 | R-So. | Port St. Joe, Fla. |
| 45 | Preston Daniel | TE | 6' 4'' | 236 | R-Jr. | Memphis, Tenn. |
| 45 | Lamont Green, Jr. | DL | 6' 3'' | 223 | Fr. | Miami, Fla. |
| 46 | Ashton Bracewell | LB | 6' 3'' | 227 | Fr. | Palm Coast, Fla. |
| 47 | Jimmy Casey | ΤE | 6' 7'' | 237 | R-Fr. | Quakertown, Penn. |
| 47 | Donny Hiebert | DB | 6' 2'' | 196 | Fr. | Gainesville, Fla. |
| 48 | Jayden Bradford | DB | 6' 0'' | 172 | Fr. | Kissimmee, Fla. |
| 48 | Jackson West | ΤE | 6' 4'' | 244 | R-So. | Huntsville, Ala. |
| 49 | James Rosenberry, Jr. | LS | 6' 0'' | 230 | R-Sr. | Delaware, Ohio |
| 52 | Robert Scott, Jr. | OL | 6' 5'' | 313 | R-Jr. | Conway, Ark. |
| 53 | Maurice Smith | OL | 6' 3'' | 296 | R-Jr. | Miami, Fla. |
| 53 | Brandon Torres | LB | 6′ 1′′ | 225 | Fr. | Naples, Fla. |
| 54 | Jaylen Early | OL | 6' 4'' | 299 | R-Fr. | Duncanville, Texas |
| 54 | Byron Turner, Jr. | DL | 6' 4'' | 244 | R-So. | Port Sulpher, La. |
| 55 | Braden Fiske | DL | 6' 5'' | 297 | R-Sr. | Michigan City, Ind. |
| 55 | Qae'shon Sapp | OL | 6' 4'' | 325 | R-Fr. | Leesburg, Ga. |
| 56 | KJ Sampson | DL | 6' 3'' | 304 | Fr. | New Bern, N.C. |
| 57 | Aaron Hester | DL | 6' 2'' | 241 | R-Fr. | Jacksonville, Fla. |
| 58 | Emile Aime | LB | 5' 9'' | 220 | R-So. | Miami Gardens, Fla. |
| 58 | Bless Harris | OL | 6' 5'' | 326 | R-Sr. | New Orleans, La. |
| 60 | Peyton Naylor | LS | 5' 10'' | 191 | Fr. | Tallahassee, Fla. |
| 61 | Mason Arnold | LS | 6' 0'' | 215 | R-So. | Tampa, Fla. |
| 63 | Jeremiah Byers | OL | 6' 4'' | 325 | R-Jr. | Austin, Texas |
| 64 | David Stickle | OL | 6' 3'' | 285 | R-Jr. | Pace, Fla. |
| 65 | Andre' Otto | OL | 6' 5'' | 326 | Fr. | Key West, Fla. |
| 66 | Ben Ostaszewski | OL | 6' 3'' | 291 | R-Jr. | Cumming, Ga. |
| 67 | Thomas Shrader | OL | 6' 5'' | 295 | R-Jr. | Venice, Fla. |
| 68 | LaNard Toney | OL | 6' 0'' | 306 | R-Fr. | Rockledge, Fla. |
| 69 | Kanaya Charlton | OL | 6' 5'' | 338 | R-Fr. | Brunswick, Ga. |
| 70 | Casey Roddick | OL | 6' 4'' | 309 | R-Sr. | Ojai, Calif. |
| 71 | D'Mitri Emmanuel | OL | 6' 2'' | 309 | R-Sr. | Charlotte, N.C. |
| 72 | Julian Armella | OL | 6' 6'' | 320 | R-Fr. | Miami, Fla. |
| 75 76 | Keiondre Jones | OL | 6' 3'' | 332 | R-Jr. | LaGrange, Ga. |
| 76 | Darius Washington | OL | 6' 4'' | 306 | R-Jr. | Pensacola, Fla. |
| 77 | Bryson Estes | OL | 6' 3'' | 300 | R-So. | McDonough, Ga. |
| 78 | Daughtry Richardson | OL OL | 6' 5'' 6' 8'' | 316 | R-Fr. | Miami, Fla. |
| 79 80 | Lucas Simmons Goldie Lawrence | WR | 6' 0'' | 313 193 | Fr. Fr. | Stockholm, Sweden |
| 80 | Joshua Burrell | Athlete | 6' 2'' | 216 | R-So. | Sanford, Fla. Blythewood, S.C. |
| 82 | Carson Pielock | WR | 6 Z 6' 1'' | 192 | R-SU. R-Fr. | Lake Nona, Fla. |
| 83 | Zamari McKenley | WR | 5' 10'' | 192 | Fr. | Fort Lauderdale, Fla. |
| 84 | Kyle Morlock | TE | 6' 6'' | 239 | R-Jr. | Blairsville, Ga. |
| 85 | Markeston Douglas | TE | 6' 4'' | 285 | R-Jr. | Brownsville, Tenn. |
| 86 | Brian Courtney | TE | 6' 3'' | 238 | So. | Ashburn, Va. |
| 87 | Xavier Johnson | WR | 6' 2'' | 196 | JR | Chandler, Ariz. |
| 88 | Ryan Fitzgerald | K | 6' 1'' | 198 | R-Jr. | Coolidge, Ga. |
| 88 | Kentron Poitier | WR | 6' 3'' | 205 | R-Jr. | Coconut Grove, Fla. |
| 89 | Xavier Perkins | DL | 6' 4'' | 245 | Fr. | Tampa, Fla. |
| 89 | Jerrale Powers | TE | 6' 4'' | 236 | R-Fr. | Fort Worth, Texas |
| 91 | Ayobami Tifase | DL | 6' 4'' | 299 | R-Fr. | Baltimore, Md. |
| 92 | Liam McCormick | DL | 6' 3'' | 283 | R-So. | Islip, N.Y. |
| 93 | Malakai Menzer | DL | 6' 1'' | 247 | R-Jr. | Punta Gorda, Fla. |
| 94 | George Sklavenitis | DL | 6' 2'' | 242 | R-Fr. | Cooper City, Fla. |
| 95 | Daniel Lyons | DL | 6' 4'' | 288 | R-Fr. | Miami, Fla. |
| 96 | Dante Anderson | DL | 6' 3'' | 240 | R-Fr. | Miami, Fla. |
| 97 | Dylan Brown | DL | 6' 2'' | 335 | R-Sr. | Tampa, Fla. |
| 98 | Grant Fielder | DL | 6' 2'' | 235 | Fr. | Smyrna, Ga. |
| 98 | Tyler Keltner | K | 5' 11'' | 188 | R-Sr. | Tallahassee, Fla. |
| 99 | , Max Larson | K | 6' 0'' | 196 | R-So. | Davie, Fla. |
| 99 | Malcolm Ray | DL | 6' 2'' | 292 | R-Jr. | Miami Gardens, Fla. |
| 1 | | | | | | |



ROSTER

THE 2023 DUKE **BLUE DEVILS**



| NO. | NAME | POS. | HT. | WT. | YR. | HOMETOWN |
|-----|----------------------|------|--------------|------------|-------|------------------------------|
| 0 | Marquise Collins | RB | 5-9 | 195 | Fr. | Bryan, Texas |
| 0 | Chandler Rivers | СВ | 5-10 | 178 | So. | Beaumont, Texas |
| 1 | Myles Jones | СВ | 6-4 | 194 | Gr. | Magnolia, Texas |
| 1 | Jontavis Robertson | WR | 5-11 | 190 | Sr. | Gray, Ga. |
| 2 | Sahmir Hagans | WR | 5-10 | 185 | R-So. | Philadelphia, Pa. |
| 2 | Jaylen Stinson | S | 5-8 | 177 | Sr. | Opelika, Ala. |
| 3 | Henry Belin IV | QB | 6-3 | 210 | R-Fr. | New York, N.Y. |
| 3 | Brandon Johnson | Ν | 5-10 | 180 | Jr. | Newton, N.C. |
| 4 | Cameron Bergeron | Ν | 6-1 | 189 | Jr. | Albany, Ga. |
| 4 | Nick Lampert | WR | 6-1 | 181 | Jr. | Miami, Fla. |
| 5 | Jalon Calhoun | WR | 5-11 | 191 | R-Sr. | Greenville, S.C. |
| 5 | Ja'Mion Franklin | DT | 6-2 | 309 | Gr. | Ridgely, Md. |
| 6 | Leon Griffin III | S | 5-11 | 188 | Fr. V | irginia Beach, Va Kempsville |
| 6 | Eli Pancol | WR | 6-3 | 205 | Gr. | Pendleton, Ind. |
| 7 | Al Blades Jr. | СВ | 6-1 | 195 | Gr. | Fort Lauderdale, Fla. |
| 7 | Jordan Waters | RB | 6-1 | 219 | Gr. | Fairmont, N.C. |
| 8 | Dorian Mausi | LB | 6-2 | 233 | Sr. | Detroit, Mich. |
| 8 | Jordan Moore | WR | 6-1 | 195 | Jr. | Sykesville, Md. |
| 9 | Jaquez Moore | RB | 5-10 | 201 | Jr. | Live Oak, Fla. |
| 9 | Kenzy Paul | S | 6-1 | 200 | R-Fr. | La Prairie, Quebec, Canada |
| 10 | James Hopson II | S | 6-1 | 190 | Sr. | Leesburg, Ga. |
| 10 | Peyton Jones | RB | 5-10 | 201 | Fr. | Norfolk, Va. |
| 11 | Isaiah Fisher-Smith | S | 5-11 | 203 | Sr. | Greensboro, N.C. |
| 11 | Mehki Wall | WR | 5-9 | 173 | R-Fr. | Greensboro, N.C. |
| 12 | Tre Freeman | LB | 6-1 | 231 | R-So. | Durham, N.C. |
| 12 | Grayson Loftis | QB | 6-3 | 205 | Fr. | Gaffney, S.C. |
| 13 | Riley Leonard | QB | 6-4 | 212 | Jr. | Fairhope, Ala. |
| 13 | Jaden Watkins | СВ | 6-1 | 189 | R-Fr. | Asheville, N.C. |
| 14 | Quentin Ajiero | СВ | 5-10 | 179 | Fr. | Acworth, Ga. |
| 14 | Sean Brown | WR | 5-8 | 160 | Fr. | Winston-Salem, N.C. |
| 15 | Placide Djungu-Sungu | Ν | 6-1 | 194 | R-So. | Arlington, Texas |
| 15 | Jake Taylor | WR | 6-5 | 235 | R-Fr. | Apex, N.C. |
| 16 | Cade Anders | ΤE | 6-2 | 227 | R-Fr. | Tifton, Ga. |
| 16 | Aeneas Peebles | DT | 6-1 | 286 | Sr. | Raleigh, N.C. |
| 17 | Quran Boyd | WR | 5-10 | 189 | Fr. | Virginia Beach, Va. |
| 17 | Kendall Johnson | LB | 6-3 | 205 | Fr. | Gaithersburg, Md. |
| 18 | Malik Bowen-Sims | WR | 6-2 | 198 | Sr. | Mount Juliet, Tenn. |
| 19 | Vincent Anthony Jr. | DE | 6-6 | 246 | So. | Durham, N.C. |
| 19 | Travis Bates | RB | 5-11 | 199 | R-Fr. | Tampa, Fla. |
| 20 | DaShawn Stone | S | 6-3 | 187 | Fr. | Asheville, N.C. |
| 20 | Donald Tomlin | QB | 6-2 | 206 | Fr. | Columbia, S.C. |
| 21 | Khilan Walker | СВ | 5-9 | 168 | Sr. | Nesbit, Miss. |
| 22 | Jaylen Coleman | RB | 6-1 | 204 | Gr. | Matthews, N.C. |
| 22 | Moussa Kane | CB | 6-1 | 186 | Fr. | Harlem, N.Y. |
| 23 | Edwin Barnes III | WR | 6-1 | 190 | Sr. | Charlotte, N.C. |
| 23 | Terry Moore | S | 6-1 | 196 | So. | Washington, N.C. |
| 24 | Kimari Robinson | CB | 5-10 | 178 | Fr. | Miramar, Fla. |
| 25 | Desmond Aladuge | DE | 6-4 | 252 | Fr. | Milford, Del. |
| 26 | Joshua Pickett | СВ | 6-1 | 191 | Jr. | Demorest, Ga. |
| 26 | William Robertson | WR | 6-1 | 194 | Sr. | Montgomery, Ala. |
| 27 | Brandon Hersh | СВ | 6-1 | 186 | Sr. | Short Hills, N.J. |
| 27 | Jack Yates | LB | 6-1 | 211 | So. | Hudson, Mass. |
| 28 | Clayton Burton | LB | 6-3 | 225 | Gr. | Lake Forest, III. |
| 29 | Todd Pelino | K | 6-3 | 190 | So. | Cornelius, N.C. |
| 30 | Carter Wyatt | LB | 6-1 | 233 | R-Fr. | Shallotte, N.C. |
| 31 | River Hanson | S | 6-1 | 202 | Fr. | Atlanta, Ga. |
| 32 | George Wright | S | 5-11 5-11 | 199 190 | So. | Dallas, Texas |
| 33 | Dawson Andrew | S | 5-11 | 189 | So. | Buford, Ga. |

ROSTER

THE 2023 DUKE BLUE DEVILS

| NO. | NAME | POS. | HT. | WT. | YR. | HOMETOWN |
|----------|-----------------------|------|------|-----|-------|------------------------------|
| 34 | Luke Mergott | LB | 6-3 | 224 | Fr. | Berlin, Md. |
| 35 | Cam Dillon | LB | 6-2 | 234 | Gr. | Findlay, Ohio |
| 36 | Nick Morris Jr. | LB | 6-3 | 231 | R-So. | Fairfield, Conn. |
| 38 | Memorable Factor | LB | 5-11 | 215 | So. | London, England |
| 39 | Jeremiah Lewis | S | 5-11 | 197 | Gr. | Lewisville, Texas |
| 40 | Ryan Smith | DE | 6-2 | 232 | Sr. | Acworth, Ga |
| 41 | , Grissim Anderson | RB | 6-2 | 223 | Sr. | Knoxville, Tenn. |
| 43 | Semaj Turner | DE | 6-3 | 256 | Fr. | Winston-Salem, N.C. |
| 44 | Charlie Ham | К | 6-2 | 200 | Gr. | Atlanta, Ga. |
| 45 | Sean Kelly | DE | 6-2 | 240 | Gr. | Clarendon Hills, Ill. |
| 47 | Joe Heffernan | LB | 6-2 | 227 | Gr. | Brookfield, Wis. |
| 48 | Ryan Degyansky | K-P | 5-11 | 193 | Fr. | Suwanee, Ga. |
| 49 | Jack Ronilo | LS | 6-1 | 206 | Fr. | Birmingham, Ala. |
| 50 | Kevin O'Connor | DE | 6-4 | 234 | Fr. | Easton, Md. |
| 51 | David Anderson | DT | 6-4 | 283 | Fr. | Hampton, Va. |
| 53 | Brian Parker II | OL | 6-5 | 300 | R-Fr. | Cincinnati, Ohio |
| 54 | Ethan Hubbard | OL | 6-6 | 291 | Fr. | Hoover, Ala. |
| 56 | Terry Simmons Jr. | DT | 6-2 | 304 | Fr. | Savannah, Ga. |
| 57 | Curtis Cooper | LS | 6-2 | 221 | Jr. | Huntsville, Ala. |
| 58 | Casey Donahue | LS | 6-4 | 213 | Jr. | Traverse City, Mich. |
| 59 | Michael Reese | DE | 6-3 | 262 | R-Jr. | Nashville, Tenn. |
| 60 | Tony Boggs | DT | 6-4 | 271 | Fr. | Wartrace, Tenn. |
| 62 | Graham Barton | OL | 6-5 | 314 | Sr. | Brentwood, Tenn. |
| 63 | Jacob Monk | OL | 6-3 | 320 | Gr. | Clayton, N.C. |
| 65 | Max Norton | OL | 6-4 | 299 | Gr. | Washington, D.C. |
| 66 | Caleb Dorris | OL | 6-6 | 270 | Fr. | White House, Tenn. |
| 67 | Matt Eylander | OL | 6-4 | 253 | Gr. | Grantham, N.H. |
| 69 | Ben Hoitink | OL | 6-4 | 301 | Gr. | Hartford, Wis. |
| 70 | Scott Elliott | OL | 6-3 | 297 | Gr. | Holliston, Mass. |
| 71 | Maurice McIntyre | OL | 6-2 | 314 | Gr. | Jacksonville, N.C. |
| 72 | Matt Craycraft | OL | 6-3 | 302 | R-Fr. | Dallas, Texas |
| 73 | Jake Hornibrook | OL | 6-5 | 300 | Gr. | West Chester, Pa. |
| 74 | Reagan McCranie | OL | 6-2 | 308 | Fr. | Rutherfordton, N.C. |
| 75 | Calib Perez | OL | 6-5 | 303 | R-Jr. | Pearland, Texas |
| 76 | Jake Long | OL | 6-3 | 324 | Gr. | Waco, Texas |
| 77 | Justin Pickett | OL | 6-7 | 317 | R-So. | Carmel, Ind. |
| 80 | Vance Bolyard | TE | 6-5 | 235 | Fr. | Greensboro, N.C. |
| 81 | Nicky Dalmolin | TE | 6-4 | 241 | Sr. | Cumming, Ga. |
| 82 | Cole Finney | TE | 6-7 | 260 | R-Jr. | Hingham, Mass. |
| 83 | Spencer Jones | WR | 6-4 | 197 | Fr. | Columbia, Md. |
| 84 | Trevor Horton | WR | 5-8 | 198 | Gr. | Hendersonville, Tenn. |
| 85 | Jeremiah Hasley | TE | 6-3 | 239 | R-Fr. | Gibsonia, Pa. |
| 86 | Hayes Sutton | WR | 6-1 | 197 | Gr. | Norcross, Ga. |
| 87 | Beau Lilly III | WR | 6-2 | 190 | Fr. | Dallas, Texas |
| 88 | Vincent Drolet | TE | 6-5 | 225 | Fr. | Saint-Lazare, Quebec, Canada |
| 89 | Apollos Cook | WR | 6-3 | 209 | Fr. | Lexington, S.C. |
| 90 | DeWayne Carter | DT | 6-3 | 305 | R-Sr. | Pickerington, Ohio |
| 92 | Brock Benton | DT | 6-4 | 247 | Fr. | Charlotte, N.C. |
| 93 | Anthony Nelson | DE | 6-2 | 258 | Gr. | Tampa, Fla. |
| 94 | R.J. Oben | DE | 6-4 | 260 | R-Sr. | Montclair, N.J. |
| 96 07 | Aaron Hall | DT | 6-4 | 277 | R-So. | Durham, N.C. |
| 97 | Wesley Williams | DE | 6-3 | 278 | R-Fr. | Gainesville, Va. |
| 98 | Porter Wilson | Р | 6-5 | 231 | Gr. | Akron, Ohio |



COACHES



HEAD COACH MIKE NORVELL

ALEX ATKINS

OFFENSIVE COORDINATOR/ OFFENSIVE LINE

ADAM FULLER DEFENSIVE COORDINATOR

JOHN PAPUCHIS

SPECIAL TEAMS COORDINATOR/ DEFENSIVE ENDS

RANDY SHANNON

CO-DEFENSIVE COORDINATOR/ LINEBACKERS

CHRIS THOMSEN

DEPUTY HEAD COACH/TIGHT ENDS

ODELL HAGGINS

ASSOCIATE HEAD COACH/ DEFENSIVE TACKLES

RON DUGANS

WIDE RECEIVERS

DAVID JOHNSON

RUNNING BACKS

TONY TOKARZ

QUARTERBACKS

PATRICK SURTAIN SR.

DEFENSIVE BACKS



COACHES



HEAD COACH MIKE ELKO

KEVIN JOHNS

OFFENSIVE COORDINATOR/ QUARTERBACKS

TYLER SANTUCCI

DEFENSIVE COORDINATOR/ LINEBACKERS

LYLE HEMPHILL

CO-DEFENSIVE COORDINATOR/ SAFETIES

JESS SIMPSON

ASSOCIATE HEAD COACH/DEFENSE/ DEFENSIVE LINE

TROOPER TAYLOR

ASSOCIATE HEAD COACH/

ISHMAEL ARISTIDE

CORNERBACKS

HARLAND BOWER

DEFENSIVE ENDS

ZOHN BURDEN

PASS GAME COORDINATOR/ WIDE RECEIVERS

ADAM CUSHING

RUN GAME COORDINATOR/ OFFENSIVE LINE

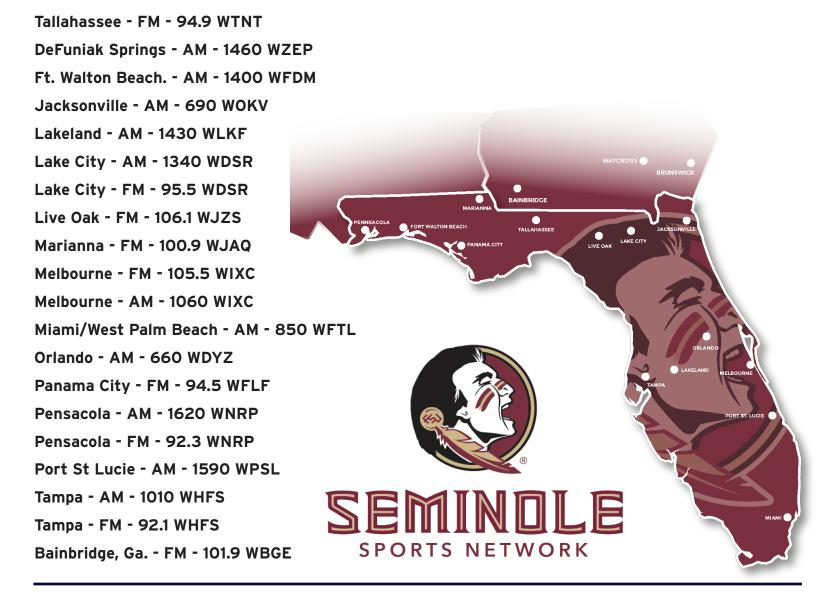
PATRICK DOUGHERTY

SPECIAL TEAMS COORDINATOR/ TIGHT ENDS

RUNNING BACKS

SEMINOLE SPORTS NETWORK

2023 SEMINOLE SPORTS NETWORK AFFILIATES FOOTBALL GAMES AND MIKE NORVELL TALK SHOW PLEASE CHECK SEMINOLES.COM FOR UP-TO-DATE LISTINGS



SEMINOLE SPORTS NETWORK BROADCASTERS


Jeff Culhane was named Director of Broadcasting for LEARFIELD's Seminole Sports Properties on June 20, 2022, and is in his first season serving as the voice for Florida State football and men's basketball. Culhane has over 20 years of multimedia experience and has extensive experience growing radio networks through adding new affiliates and producing original content, including daily shows, weekly features and podcasts that highlight student-athletes and coaches in each program.

Tom Block is currently in his 29th year on the FSU radio network. Block holds the role of VP of Advanced Relations for the FSU Foundation and was the former Sports Director at WTXL ABC 27. In addition to Sports Director, Block has been a longtime announcer for various sports networks including Sunshine Network, Sun Sports, Bally Sports Florida, ESPNU and ACCN.

William "Bar None" Floyd started as an Analyst in 2008 alongside legendary FSU voice Gene Deckerhoff after a decorated college and pro football career. Floyd is the most recent fullback to be selected in the first round of the NFL Draft (1994) and spent seven seasons in the pros, winning a Super Bowl with the San Francisco 49ers. Floyd was inducted in the FSU Football Hall of Fame in 2017 and was an ACC Legends inductee in 2006.



JEFF CULHANE Play-By-Play



WILLIAM "BAR NONE" FLOYD Analyst



TOM BLOCK Sideline, Pregame Show Host

CONFERENCE STANDINGS

| ACC Conference Standings | 5 | |
|-----------------------------|------------|----------------|
| | ACC Record | Overall Record |
| Florida State | 4-0 | 6-0 |
| North Carolina | 3-0 | 6-0 |
| Duke | 2-0 | 5-1 |
| LOUISVILLE | 3-1 | 6-1 |
| Georgia Tech | 2-1 | 3-3 |
| Virginia Tech | 2-1 | 3-4 |
| Clemson | 2-2 | 4-2 |
| NC State | 1-2 | 4-3 |
| Boston College | 1-2 | 3-3 |
| Рітт | 1-2 | 2-4 |
| Μιαμι | 0-2 | 4-2 |
| Virginia | 0-2 | 1-5 |
| Syracuse | 0-3 | 4-3 |
| Wake Forest | 0-3 | 3-3 |

AP TOP 25 STANDINGS

| Team | 2023 Record | Previous |
|---------------------|-------------|----------|
| 1 GEORGIA | 7-0 | 1 |
| 2 MICHIGAN | 7-0 | 2 |
| 3 Οηίο State | 6-0 | 3 |
| 4 FLORIDA STATE | 6-0 | 4 |
| 5 WASHINGTON | 7-0 | 7 |
| 6 Oklahoma | 6-0 | 5 |
| 7 PENN STATE | 6-0 | 6 |
| 8 TEXAS | 5-1 | 9 |
| OREGON | 5-1 | 8 |
| 10 North Carolina | 6-0 | 12 |
| 11 Alabama | 6-1 | 11 |
| Oregon State | 6-1 | 15 |
| 13 OLE MISS | 5-1 | 13 |
| 14 Utah | 5-1 | 16 |
| 15 NOTRE DAME | 6-2 | 21 |
| 16 Duke | 5-1 | 17 |
| 17 TENNESSEE | 5-1 | 19 |
| 18 USC | 6-1 | 10 |
| 19 LSU | 5-2 | 22 |
| 19 MISSOURI | 6-1 | 20 |
| 21 LOUISVLLE | 6-1 | 13 |
| 22 AIR FORCE | 6-0 | NR |

