FINAL SCORE



Florida St.

47



Notre Dame

70

January 26, 2023 • Purcell Pavilion at the Joyce Center - Notre Dame, Ind.

FINAL STATISTICS



Official Basketball Box Score - Final

Florida St. at Notre Dame

01/26/23 Purcell Pavilion at the Joyce Center, Notre Dame, Ind. 2022-23 Women's Basketball

Officials: Angelica Suffren, Mark Berger, Ryan Durham

Florida St. - 47 Record: 18-5 (7-3)

			FG	3P	FT	Re	bou	nds	Fo	uls	TP	۸۵	то	ст	Blo	cks	+/-
NO.	Name	Min	M-A	M-A	M-A	OR	DR	тот	PF	FD	IF	2	2	5	BS	ВА	+/-
21	Makayla Timpson F	25:42	5-11	0-0	3-5	7	4	11	3	4	13	0	2	2	4	1	-3
23	Erin Howard F	21:26	2-4	1-3	0-0	0	2	2	2	1	5	1	3	1	0	0	-12
00	Ta'Niya Latson G	29:43	3-11	0-1	3-3	0	2	2	1	2	9	3	2	0	1	1	-18
1	Jazmine Massengill G	19:14	1-4	1-3	0-0	0	1	1	3	0	3	0	0	1	1	0	-12
4	Sara Bejedi G	26:32	1-10	1-8	3-4	1	2	3	1	3	6	0	1	1	0	0	-28
11	Taylor O'Brien	15:57	2-6	2-4	0-0	0	1	1	2	0	6	0	1	1	0	2	-10
32	Valencia Myers	14:18	1-3	0-0	1-2	0	5	5	4	2	3	0	0	0	0	1	-20
5	Mariana Valenzuela	18:34	0-3	0-2	0-0	0	4	4	0	0	0	1	0	0	0	0	-11
3	O'Mariah Gordon	17:50	1-5	0-2	0-0	0	1	1	1	0	2	3	4	0	0	0	4
2	Brianna Turnage	10:44	0-2	0-2	0-0	0	1	1	1	0	0	2	0	0	0	0	-5
Tean	n					4	2	6			0		2				
Tota	ls		16-59	5-25	10-14	12	25	37	18	12	47	10	15	6	6	5	-23

Technical	Fouls::NONE

Shooti	ng By Po	eriod
FG%	5-17	29.4%
3PT%	1-7	14.3%
FT%	1-2	50%
FG%	3-15	20.0%
3PT%	0-7	0.0%
FT%	5-7	71.4%
FG%	3-13	23.1%
3PT%	2-4	50.0%
FT%	2-2	100%
FG%	5-14	35.7%
3PT%	2-7	28.6%
FT%	2-3	66.7%
FG%	16-59	27.1%
3PT%	5-25	20.0%
FT%	10-14	71.4%
	FG% 3PT%	3PT% 1-7 FT% 1-2 FG% 3-15 3PT% 0-7 FT% 5-7 FG% 3-13 3PT% 2-4 FT% 2-2 FG% 5-14 3PT% 2-7 FT% 2-3 FG% 16-59 3PT% 5-25

Game Time: 8:00 PM

Game Duration: 1:46

Attendance: 4,956

Dead Ball Rebounds: 1, 0

Notre Dame - 70 Record: 17-2 (8-1)

			FG	3P	FT	Re	bou	ınds	Fo	uls	TP	AS	то	ST	Blo	cks	+/-
NO.	Name	Min	M-A	M-A	M-A	OR	DR	тот	PF	FD	IF	Ą	2	31	BS	ВА	+/-
21	Maddy Westbeld F	32:27	2-10	1-4	2-2	4	3	7	1	3	7	4	1	2	3	1	8
22	Kylee Watson F	25:57	2-6	0-0	0-0	1	5	6	2	1	4	3	2	0	1	1	24
33	Lauren Ebo F	24:03	6-12	0-0	0-0	4	6	10	1	0	12	0	1	0	0	1	16
5	Olivia Miles G	29:38	2-7	1-3	2-2	1	4	5	3	2	7	6	2	0	0	1	27
11	Sonia Citron G	34:40	6-11	2-4	5-6	2	6	8	2	4	19	2	1	1	0	1	13
14	KK Bransford	27:08	6-11	0-0	3-5	2	3	5	0	3	15	1	2	0	0	1	24
4	Cassandre Prosper	16:41	0-9	0-4	4-6	4	1	5	2	4	4	0	1	3	1	0	0
0	Jenna Brown	07:14	0-2	0-1	2-2	0	0	0	1	1	2	0	1	1	0	0	-1
15	Natalija Marshall	01:06	0-0	0-0	0-0	0	1	1	0	0	0	0	0	0	0	0	2
25	Sarah Cernugel	01:06	0-0	0-0	0-0	0	0	0	0	0	0	0	0	0	0	0	2
Tear	n					3	5	8			0		0				
Tota	ls		24-68	4-16	18-23	21	34	55	12	18	70	16	11	7	5	6	23

Technical Fouls::NONE

	Shooti	ng By Pe	eriod
1 st	FG%	2-13	15.4%
	3PT%	0-4	0.0%
	FT%	3-4	75%
2 nd	FG%	6-20	30.0%
	3PT %	0-3	0.0%
	FT%	3-5	60%
3 rd	FG%	11-20	55.0%
	3PT %	3-7	42.9%
	FT%	2-4	50%
4 th	FG%	5-15	33.3%
	3PT%	1-2	50.0%
	FT%	10-10	100%
GM	FG%	24-68	35.3%
	3PT%	4-16	25.0%
	FT%	18-23	78.3%

Dead Ball Rebounds: 3, 0

	FSU	UND					
Biggest lead	10 (2 nd 4:08)	26 (4 th 2:42)					
Best Scoring Run	14(2 nd 9:17)	11(3 rd 2:16)					
Lead Changes	3	3					
Times Tied	3						
Time with Lead	14:34	22:51					

Points from	FSU	UND
Turnovers	7	14
Paint	20	34
Second Chance	8	23
Fast Breaks	8	6
Bench	11	21

Period by Period Scoring											
	1st	2nd	3rd	4th	TOT						
FSU	12	11	10	14	47						
UND	7	15	27	21	70						



Game Totals -- Final Statistics January 26, 2023 at Purcell Pavilion at the Joyce Center - Notre Dame, Ind.



Florida St. 47

No.	Player	S	Pts	FG	3FG	FT	OR	DR	TR	PF	Α	TO	Blk	Stl	Min	+/-
00	LATSON, TA'NIYA	G	9	3-11	0-1	3-3	0	2	2	1	3	2	1	0	30	-18
01	MASSENGILL, JAZMINE	G	3	1-4	1-3	0-0	0	1	1	3	0	0	1	1	19	-12
04	BEJEDI, SARA	G	6	1-10	1-8	3-4	1	2	3	1	0	1	0	1	27	-28
21	TIMPSON, MAKAYLA	F	13	5-11	0-0	3-5	7	4	11	3	0	2	4	2	26	-3
23	HOWARD, ERIN	F	5	2-4	1-3	0-0	0	2	2	2	1	3	0	1	21	-12
02	TURNAGE, BRIANNA	G	0	0-2	0-2	0-0	0	1	1	1	2	0	0	0	11	-5
03	GORDON, O'MARIAH	G	2	1-5	0-2	0-0	0	1	1	1	3	4	0	0	18	4
05	VALENZUELA, MARIANA	F	0	0-3	0-2	0-0	0	4	4	0	1	0	0	0	19	-11
11	O'BRIEN, TAYLOR	G	6	2-6	2-4	0-0	0	1	1	2	0	1	0	1	16	-10
32	MYERS, VALENCIA	F	3	1-3	0-0	1-2	0	5	5	4	0	0	0	0	14	-20
	TEAM						4	2	6	0		2				
	TOTALS		47	16-59	5-25	10-14	12	25	37	18	10	15	6	6	200	

Shooting By Pe	riod					
Period	FG	FG%	3FG	3FG%	FT	FT%
1st Qtr	5-17	29%	1-7	14%	1-2	50%
2nd Qtr	3-15	20%	0-7	00%	5-7	71%
3rd Qtr	3-13	23%	2-4	50%	2-2	100%
4th Qtr	5-14	36%	2-7	29%	2-3	67%
1st Half	8-32	25%	1-14	07%	6-9	67%
2nd Half	8-27	30%	4-11	36%	4-5	80%
Game	16-59	27.1%	5-25	20.0%	10-14	71.4%

Deadball Rebounds: 1,0 Last FG: 4th-01:09 Biggest Run: 14-0 Largest lead: By 10 at 2nd-04:08 Technical Fouls: None.

Notre Dame 70

TEAM						3	5	8	0		0				
CERNUGEL, SARAH	G	0	0-0	0-0	0-0	0	0	0	0	0	0	0	0	1	2
MARSHALL, NATALIJA	F	0	0-0	0-0	0-0	0	1	1	0	0	0	0	0	1	2
BRANSFORD, KK	G	15	6-11	0-0	3-5	2	3	5	0	1	2	0	0	27	24
PROSPER, CASSANDRE	G	4	0-9	0-4	4-6	4	1	5	2	0	1	1	3	17	0
BROWN, JENNA	G	2	0-2	0-1	2-2	0	0	0	1	0	1	0	1	7	-1
EBO, LAUREN	F	12	6-12	0-0	0-0	4	6	10	1	0	1	0	0	24	16
WATSON, KYLEE	F	4	2-6	0-0	0-0	1	5	6	2	3	2	1	0	26	24
WESTBELD, MADDY	F	7	2-10	1-4	2-2	4	3	7	1	4	1	3	2	32	8
CITRON, SONIA	G	19	6-11	2-4	5-6	2	6	8	2	2	1	0	1	35	13
MILES, OLIVIA	G	7	2-7	1-3	2-2	1	4	5	3	6	2	0	0	30	27
Player	S	Pts	FG	3FG	FT	OR	DR	TR	PF	Α	TO	Blk	Stl	Min	+/-
	MILES, OLIVIA CITRON, SONIA WESTBELD, MADDY WATSON, KYLEE EBO, LAUREN BROWN, JENNA PROSPER, CASSANDRE BRANSFORD, KK MARSHALL, NATALIJA	MILES, OLIVIA G CITRON, SONIA G WESTBELD, MADDY F WATSON, KYLEE F EBO, LAUREN F BROWN, JENNA G PROSPER, CASSANDRE G BRANSFORD, KK G MARSHALL, NATALIJA F	MILES, OLIVIA G 7 CITRON, SONIA G 19 WESTBELD, MADDY F 7 WATSON, KYLEE F 4 EBO, LAUREN F 12 BROWN, JENNA G 2 PROSPER, CASSANDRE G 4 BRANSFORD, KK G 15 MARSHALL, NATALIJA F 0	MILES, OLIVIA G 7 2-7 CITRON, SONIA G 19 6-11 WESTBELD, MADDY F 7 2-10 WATSON, KYLEE F 4 2-6 EBO, LAUREN F 12 6-12 BROWN, JENNA G 2 0-2 PROSPER, CASSANDRE G 4 0-9 BRANSFORD, KK G 15 6-11 MARSHALL, NATALIJA F 0 0-0	MILES, OLIVIA G 7 2-7 1-3 CITRON, SONIA G 19 6-11 2-4 WESTBELD, MADDY F 7 2-10 1-4 WATSON, KYLEE F 4 2-6 0-0 EBO, LAUREN F 12 6-12 0-0 BROWN, JENNA G 2 0-2 0-1 PROSPER, CASSANDRE G 4 0-9 0-4 BRANSFORD, KK G 15 6-11 0-0 MARSHALL, NATALIJA F 0 0-0 0-0	MILES, OLIVIA G 7 2-7 1-3 2-2 CITRON, SONIA G 19 6-11 2-4 5-6 WESTBELD, MADDY F 7 2-10 1-4 2-2 WATSON, KYLEE F 4 2-6 0-0 0-0 EBO, LAUREN F 12 6-12 0-0 0-0 BROWN, JENNA G 2 0-2 0-1 2-2 PROSPER, CASSANDRE G 4 0-9 0-4 4-6 BRANSFORD, KK G 15 6-11 0-0 3-5 MARSHALL, NATALIJA F 0 0-0 0-0 0-0	MILES, OLIVIA G 7 2-7 1-3 2-2 1 CITRON, SONIA G 19 6-11 2-4 5-6 2 WESTBELD, MADDY F 7 2-10 1-4 2-2 4 WATSON, KYLEE F 4 2-6 0-0 0-0 1 EBO, LAUREN F 12 6-12 0-0 0-0 4 BROWN, JENNA G 2 0-2 0-1 2-2 0 PROSPER, CASSANDRE G 4 0-9 0-4 4-6 4 BRANSFORD, KK G 15 6-11 0-0 3-5 2 MARSHALL, NATALIJA F 0 0-0 0-0 0-0	MILES, OLIVIA G 7 2-7 1-3 2-2 1 4 CITRON, SONIA G 19 6-11 2-4 5-6 2 6 WESTBELD, MADDY F 7 2-10 1-4 2-2 4 3 WATSON, KYLEE F 4 2-6 0-0 0-0 1 5 EBO, LAUREN F 12 6-12 0-0 0-0 4 6 BROWN, JENNA G 2 0-2 0-1 2-2 0 0 PROSPER, CASSANDRE G 4 0-9 0-4 4-6 4 1 BRANSFORD, KK G 15 6-11 0-0 3-5 2 3 MARSHALL, NATALIJA F 0 0-0 0-0 0-0 0 1	MILES, OLIVIA G 7 2-7 1-3 2-2 1 4 5 CITRON, SONIA G 19 6-11 2-4 5-6 2 6 8 WESTBELD, MADDY F 7 2-10 1-4 2-2 4 3 7 WATSON, KYLEE F 4 2-6 0-0 0-0 1 5 6 EBO, LAUREN F 12 6-12 0-0 0-0 4 6 10 BROWN, JENNA G 2 0-2 0-1 2-2 0 0 0 PROSPER, CASSANDRE G 4 0-9 0-4 4-6 4 1 5 BRANSFORD, KK G 15 6-11 0-0 3-5 2 3 5 MARSHALL, NATALIJA F 0 0-0 0-0 0 0 1 1	MILES, OLIVIA G 7 2-7 1-3 2-2 1 4 5 3 CITRON, SONIA G 19 6-11 2-4 5-6 2 6 8 2 WESTBELD, MADDY F 7 2-10 1-4 2-2 4 3 7 1 WATSON, KYLEE F 4 2-6 0-0 0-0 1 5 6 2 EBO, LAUREN F 12 6-12 0-0 0-0 4 6 10 1 BROWN, JENNA G 2 0-2 0-1 2-2 0 0 0 1 PROSPER, CASSANDRE G 4 0-9 0-4 4-6 4 1 5 2 BRANSFORD, KK G 15 6-11 0-0 3-5 2 3 5 0 MARSHALL, NATALIJA F 0 0-0 0-0 0-0 0 1 1 0	MILES, OLIVIA G 7 2-7 1-3 2-2 1 4 5 3 6 CITRON, SONIA G 19 6-11 2-4 5-6 2 6 8 2 2 WESTBELD, MADDY F 7 2-10 1-4 2-2 4 3 7 1 4 WATSON, KYLEE F 4 2-6 0-0 0-0 1 5 6 2 3 EBO, LAUREN F 12 6-12 0-0 0-0 4 6 10 1 0 BROWN, JENNA G 2 0-2 0-1 2-2 0 0 0 0 1 0 PROSPER, CASSANDRE G 4 0-9 0-4 4-6 4 1 5 2 0 BRANSFORD, KK G 15 6-11 0-0 3-5 2 3 5 0 1 MARSHALL, NATALIJA F 0 0-0 0-0 0-0 0 0 1 1 0	MILES, OLIVIA G 7 2-7 1-3 2-2 1 4 5 3 6 2 CITRON, SONIA G 19 6-11 2-4 5-6 2 6 8 2 2 1 WESTBELD, MADDY F 7 2-10 1-4 2-2 4 3 7 1 4 1 WATSON, KYLEE F 4 2-6 0-0 0-0 1 5 6 2 3 2 EBO, LAUREN F 12 6-12 0-0 0-0 4 6 10 1 0 1 BROWN, JENNA G 2 0-2 0-1 2-2 0 0 0 0 1 0 1 PROSPER, CASSANDRE G 4 0-9 0-4 4-6 4 1 5 2 0 1 BRANSFORD, KK G 15 6-11 0-0 3-5 2 3 5 0 1 2 MARSHALL, NATALIJA F 0 0-0 0-0 0-0 0 0 1 1 0 0	MILES, OLIVIA G 7 2-7 1-3 2-2 1 4 5 3 6 2 0 CITRON, SONIA G 19 6-11 2-4 5-6 2 6 8 2 2 1 0 WESTBELD, MADDY F 7 2-10 1-4 2-2 4 3 7 1 4 1 3 WATSON, KYLEE F 4 2-6 0-0 0-0 1 5 6 2 3 2 1 EBO, LAUREN F 12 6-12 0-0 0-0 4 6 10 1 0 1 0 BROWN, JENNA G 2 0-2 0-1 2-2 0 0 0 0 1 0 1 0 1 PROSPER, CASSANDRE G 4 0-9 0-4 4-6 4 1 5 2 0 1 1 BRANSFORD, KK G 15 6-11 0-0 3-5 2 3 5 0 1 2 0 MARSHALL, NATALIJA F 0 0-0 0-0 0-0 0 1 1 0 0	MILES, OLIVIA G 7 2-7 1-3 2-2 1 4 5 3 6 2 0 0 CITRON, SONIA G 19 6-11 2-4 5-6 2 6 8 2 2 1 0 1 WESTBELD, MADDY F 7 2-10 1-4 2-2 4 3 7 1 4 1 3 2 WATSON, KYLEE F 4 2-6 0-0 0-0 1 5 6 2 3 2 1 0 EBO, LAUREN F 12 6-12 0-0 0-0 4 6 10 1 0 1 0 0 BROWN, JENNA G 2 0-2 0-1 2-2 0 0 0 1 0 1 0 1 0 1 PROSPER, CASSANDRE G 4 0-9 0-4 4-6 4 1 5 2 0 1 2 0 MARSHALL, NATALIJA F 0 0-0 0-0 0-0 0 1 1 0 0 0	MILES, OLIVIA G 7 2-7 1-3 2-2 1 4 5 3 6 2 0 0 30 CITRON, SONIA G 19 6-11 2-4 5-6 2 6 8 2 2 1 0 1 35 WESTBELD, MADDY F 7 2-10 1-4 2-2 4 3 7 1 4 1 3 2 32 WATSON, KYLEE F 4 2-6 0-0 0-0 1 5 6 2 3 2 1 0 26 EBO, LAUREN F 12 6-12 0-0 0-0 4 6 10 1 0 1 0 0 0 24 BROWN, JENNA G 2 0-2 0-1 2-2 0 0 0 1 0 1 0 1 0 1 7 PROSPER, CASSANDRE G 4 0-9 0-4 4-6 4 1 5 2 0 1 1 3 17 BRANSFORD, KK G 15 6-11 0-0 3-5 2 3 5 0 1 2 0 0 0 1 MARSHALL, NATALIJA F 0 0-0 0-0 0-0 0 1 1 0 0 0 0 0 1

Shooting	Rv	Period
Jilootiiig	$\boldsymbol{\nu}_{y}$	i ciiou

Game	24-68	35.3%	4-16	25.0%	18-23	78.3%
2nd Half	16-35	46%	4-9	44%	12-14	86%
1st Half	8-33	24%	0-7	00%	6-9	67%
4th Qtr	5-15	33%	1-2	50%	10-10	100%
3rd Qtr	11-20	55%	3-7	43%	2-4	50%
2nd Qtr	6-20	30%	0-3	00%	3-5	60%
1st Qtr	2-13	15%	0-4	00%	3-4	75%
Period	FG	FG%	3FG	3FG%	FT	FT%
Shouling by Fen	ou					

Deadball Rebounds: 3,0 Last FG: 4th-03:36 Biggest Run: 11-0 Largest lead: By 26 at 4th-02:42 Technical Fouls: None.

<u>Game Notes:</u>
Officials: **Angelica Suffren, Mark Berger, Ryan** Durham Attendance: 4956

Start Time: 08:02 PM ET End Time: 09:55 PM ET Game Duration: 1:52 Conference Game;

Score	1st	2nd	3rd	4th	TOT
FSU	12	11	10	14	47
UND	7	15	27	21	70

FSU led for 14:34. UND led for 22:48. Game was tied for 2:35.

Lead Changes: 3 Times tied: 3

Points	FSU	UND
In the Paint	20	34
Off Turns	7	14
2nd Chance	8	23
Fast Break	8	6
Bench	11	21
Per Poss	0.681 21/69	1.029 33/68



First Half Statistics Only January 26, 2023 at Purcell Pavilion at the Joyce Center - Notre Dame, Ind.

Florida St. 23

No.	Player	S	Pts	FG	3FG	FT	OR	DR	TR	PF	Α	TO	Blk	Stl	Min	+/-
00	LATSON, TA'NIYA	G	7	3-8	0-1	1-1	0	2	2	0	0	0	0	0	17	2
01	MASSENGILL, JAZMINE	G	0	0-2	0-2	0-0	0	1	1	1	0	0	0	0	10	-1
02	TURNAGE, BRIANNA	G	0	0-1	0-1	0-0	0	1	1	0	1	0	0	0	3	0
03	GORDON, O'MARIAH	G	2	1-3	0-1	0-0	0	1	1	0	1	3	0	0	9	10
04	BEJEDI, SARA	G	3	0-4	0-3	3-4	0	2	2	0	0	0	0	1	13	-6
05	VALENZUELA, MARIANA	F	0	0-1	0-1	0-0	0	3	3	0	0	0	0	0	8	-1
11	O'BRIEN, TAYLOR	G	3	1-4	1-3	0-0	0	1	1	1	0	0	0	1	8	-2
21	TIMPSON, MAKAYLA	F	5	2-5	0-0	1-2	3	1	4	2	0	2	2	1	12	6
23	HOWARD, ERIN	F	2	1-3	0-2	0-0	0	2	2	1	1	1	0	0	12	2
32	MYERS, VALENCIA	F	1	0-1	0-0	1-2	0	5	5	2	0	0	0	0	9	-5
	TEAM		0	0-0	0-0	0-0	1	2	3	0	0	1	0	0	0	
	TOTALS		23	8-32	1-14	6-9	4	21	25	7	3	7	2	3	100	

Shooting By Period						
Period	FG	FG%	3FG	3FG%	FT	FT%
1st Qtr	5-17	29%	1-7	14%	1-2	50%
2nd Qtr	3-15	20%	0-7	00%	5-7	71%
1st Half	8-32	25%	1-14	07%	6-9	67%
Game	16-59	27.1%	5-25	20.0%	10-14	71.4%

Deadball Rebounds: 1,0 Last FG Half: FSU 2nd-04:08

Notre Dame 22

No.	Player	S	Pts	FG	3FG	FT	OR	DR	TR	PF	Α	TO	Blk	Stl	Min	+/-
00	BROWN, JENNA	G	0	0-2	0-1	0-0	0	0	0	1	0	0	0	1	6	-3
04	PROSPER, CASSANDRE	G	0	0-4	0-3	0-0	0	1	1	1	0	1	1	0	6	-9
05	MILES, OLIVIA	G	2	1-3	0-1	0-0	0	4	4	2	2	2	0	0	14	2
11	CITRON, SONIA	G	5	1-4	0-1	3-4	0	6	6	1	1	1	0	0	19	-1
14	BRANSFORD, KK	G	9	3-7	0-0	3-5	2	1	3	0	1	1	0	0	14	6
15	MARSHALL, NATALIJA	F	0	0-0	0-0	0-0	0	0	0	0	0	0	0	0	0	0
21	WESTBELD, MADDY	F	2	1-5	0-1	0-0	1	1	2	1	0	0	1	2	17	-8
22	WATSON, KYLEE	F	0	0-2	0-0	0-0	0	3	3	0	0	1	0	0	10	3
25	CERNUGEL, SARAH	G	0	0-0	0-0	0-0	0	0	0	0	0	0	0	0	0	0
33	EBO, LAUREN	F	4	2-6	0-0	0-0	2	3	5	0	0	1	0	0	16	5
	TEAM		0	0-0	0-0	0-0	0	3	3	0	0	0	0	0	0	
	TOTALS		22	8-33	0-7	6-9	5	22	27	6	4	7	2	3	100	

Shooting By Period Period	FG	FG%	3FG	3FG%	FT	FT%
1st Qtr	2-13	15%	0-4	00%	3-4	75%
2nd Qtr	6-20	30%	0-3	00%	3-5	60%
1st Half	8-33	24%	0-7	00%	6-9	67%
Game	24-68	35.3%	4-16	25.0%	18-23	78.3%

Deadball Rebounds: 3,0 Last FG Half: UND 2nd-02:00

<u>Game Notes:</u>
Officials: **Angelica Suffren, Mark Berger, Ryan** Attendance: 4956

Start Time: **08:02 PM ET** End Time: **09:55 PM ET** Game Duration: **1:52** Conference Game;

	Score	1st	2nd	3rd	4th	TOT
•	FSU	12	11	10	14	47
	UND	7	15	27	21	70

Points from (This Period)	FSU	UND
In the Paint	14	14
Off Turns	3	4
2nd Chance	4	5
Fast Break	8	4
Bench	6	9



First Quarter Statistics Only
January 26, 2023 at Purcell Pavilion at the Joyce Center - Notre Dame, Ind.

Florida St. 12

No.	Player	S	Pts	FG	3FG	FT	OR	DR	TR	PF	Α	TO	Blk	Stl	Min	+/-
00	LATSON, TA'NIYA	G	2	1-3	0-1	0-0	0	1	1	0	0	0	0	0	8	2
01	MASSENGILL, JAZMINE	G	0	0-1	0-1	0-0	0	0	0	1	0	0	0	0	4	-3
04	BEJEDI, SARA	G	1	0-1	0-1	1-2	0	0	0	0	0	0	0	1	7	3
21	TIMPSON, MAKAYLA	F	4	2-5	0-0	0-0	3	0	3	0	0	1	0	0	8	-1
23	HOWARD, ERIN	F	2	1-1	0-0	0-0	0	1	1	1	1	0	0	0	5	-1
02	TURNAGE, BRIANNA	G	0	0-0	0-0	0-0	0	0	0	0	0	0	0	0	0	0
03	GORDON, O'MARIAH	G	0	0-1	0-0	0-0	0	1	1	0	1	2	0	0	5	5
05	VALENZUELA, MARIANA	F	0	0-1	0-1	0-0	0	1	1	0	0	0	0	0	5	6
11	O'BRIEN, TAYLOR	G	3	1-4	1-3	0-0	0	1	1	0	0	0	0	1	6	8
32	MYERS, VALENCIA	F	0	0-0	0-0	0-0	0	3	3	0	0	0	0	0	2	6
	TEAM						1	1	2	0		1				
	TOTALS		12	5-17	1-7	1-2	4	9	13	2	2	4	0	2	50	

Shooting By Period						
Period	FG	FG%	3FG	3FG%	FT	FT%
1st Qtr	5-17	29%	1-7	14%	1-2	50%
2nd Qtr	3-15	20%	0-7	00%	5-7	71%
1st Half	5-17	29%	1-7	14%	1-2	50%
1st Half	8-32	25%	1-14	07%	6-9	67%
Game	16-59	27.1%	5-25	20.0%	10-14	71.4%

Deadball Rebounds: 1,0

Notre Dame 7

No.	Player	S	Pts	FG	3FG	FT	OR	DR	TR	PF	Α	TO	Blk	Stl	Min	+/-
05	MILES, OLIVIA	G	0	0-1	0-1	0-0	0	2	2	1	1	1	0	0	8	-3
11	CITRON, SONIA	G	3	0-0	0-0	3-4	0	1	1	0	0	0	0	0	9	-5
21	WESTBELD, MADDY	F	0	0-2	0-1	0-0	0	1	1	0	0	0	1	1	9	-2
22	WATSON, KYLEE	F	0	0-0	0-0	0-0	0	0	0	0	0	1	0	0	4	-4
33	EBO, LAUREN	F	2	1-3	0-0	0-0	1	1	2	0	0	1	0	0	9	-2
00	BROWN, JENNA	G	0	0-1	0-1	0-0	0	0	0	0	0	0	0	0	2	-2
04	PROSPER, CASSANDRE	G	0	0-2	0-1	0-0	0	1	1	0	0	1	1	0	3	-3
14	BRANSFORD, KK	G	2	1-4	0-0	0-0	1	1	2	0	0	0	0	0	7	-4
15	MARSHALL, NATALIJA	F	0	0-0	0-0	0-0	0	0	0	0	0	0	0	0	0	0
25	CERNUGEL, SARAH	G	0	0-0	0-0	0-0	0	0	0	0	0	0	0	0	0	0
	TEAM						0	1	1	0		0				
	TOTALS		7	2-13	0-4	3-4	2	8	10	1	1	4	2	1	50	

Shooting By Period Period	FG	FG%	3FG	3FG%	FT	FT%
1st Qtr	2-13	15%	0-4	00%	3-4	75%
2nd Qtr	6-20	30%	0-3	00%	3-5	60%
1st Half	2-13	15%	0-4	00%	3-4	75%
1st Half	8-33	24%	0-7	00%	6-9	67%
Game	24-68	35.3%	4-16	25.0%	18-23	78.3%

Deadball Rebounds: 3,0

Game Notes: Officials: Angelica Suffren, Mark Berger, Ryan

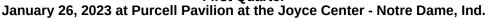
Attendance: 4956

Start Time: 08:02 PM ET End Time: 09:55 PM ET Game Duration: 1:52 Conference Game;

Score	1st	2nd	3rd	4th	TOT
FSU	12	11	10	14	47
UND	7	15	27	21	70

Points (This Period)	FSU	UND
In the Paint	8	4
Off Turns	2	2
2nd Chance	4	2
Fast Break	4	0
Bench	3	2
Per Poss	0.667 6/18	0.412 4/17

Official Play-By-Play Florida St. vs Notre Dame First Quarter





Period 1

Starters:
Florida St.: 00 LATSON,TA'NIYA (G); 1 MASSENGILL,JAZMINE (G); 4 BEJEDI,SARA (G); 21 TIMPSON,MAKAYLA (F); 23 HOWARD,ERIN (F);
Notre Dame: 5 MILES,OLIVIA (G); 11 CITRON,SONIA (G); 21 WESTBELD,MADDY (F); 22 WATSON,KYLEE (F); 33 EBO,LAUREN (F);

Time	VISITORS: Florida St.	Score	Margin	HOME: Notre Dame
09:48	MISSED 3PTR by BEJEDI, SARA			
09:44	REBOUND (OFF) by TIMPSON, MAKAYLA			
09:43	GOOD! JUMPER by TIMPSON, MAKAYLA [PNT]	0-2	V 2	
09:13		2-2	Т	GOOD! JUMPER by EBO, LAUREN [PNT]
09:13				ASSIST by MILES, OLIVIA
09:00	MISSED 3PTR by MASSENGILL, JAZMINE			
08:55				REBOUND (DEF) by MILES, OLIVIA
08:28	FOUL (PERSONAL) by HOWARD, ERIN			
08:28		3-2	H1	GOOD! FT by CITRON, SONIA
08:28		4-2	H 2	GOOD! FT by CITRON, SONIA
08:18	MISSED LAYUP by LATSON, TA'NIYA			
08:16	REBOUND (OFF) by TIMPSON, MAKAYLA			
08:16	TURNOVER (LOSTBALL) by TIMPSON, MAKAYLA			
08:16	TOTAL COST BALLEY BY THAN COST, NO WOLLD'S			STEAL by WESTBELD, MADDY
08:16				SUB OUT: WATSON, KYLEE
08:16				
				SUB IN: BRANSFORD, KK
07:49				MISSED JUMPER by BRANSFORD, KK
07:47				REBOUND (OFF) by BRANSFORD, KK
07:46		6-2	H 4	GOOD! JUMPER by BRANSFORD, KK
07:25	MISSED JUMPER by TIMPSON, MAKAYLA			
07:25				BLOCK by WESTBELD, MADDY
07:19				REBOUND (DEF) by MILES, OLIVIA
07:13	FOUL (PERSONAL) by MASSENGILL, JAZMINE			
07:13				MISSED FT by CITRON, SONIA
07:13				REBOUND (OFF) by TEAM
07:13		7-2	H 5	GOOD! FT by CITRON, SONIA
07:00	MISSED JUMPER by TIMPSON, MAKAYLA			
06:57				REBOUND (DEF) by WESTBELD, MADDY
06:37				MISSED 3PTR by MILES, OLIVIA
06:33				REBOUND (OFF) by EBO, LAUREN
06:32				MISSED JUMPER by EBO, LAUREN
06:28	REBOUND (DEF) by HOWARD, ERIN			WIISSED SOWIFER BY EBO, EAGREN
		7.4	11.0	
06:20	GOOD! JUMPER by HOWARD, ERIN [PNT]	7-4	H 3	TURNOVER (TRAVEL) FRO LAUREN
06:03				TURNOVER (TRAVEL) by EBO, LAUREN
06:02				SUB OUT: EBO, LAUREN
06:02				SUB IN: WATSON, KYLEE
06:02	SUB OUT: MASSENGILL, JAZMINE			
06:02	SUB OUT: TIMPSON, MAKAYLA			
06:02	SUB IN: O'BRIEN, TAYLOR			
06:02	SUB IN: MYERS, VALENCIA			
05:55	MISSED 3PTR by LATSON, TA'NIYA			
05:52				REBOUND (DEF) by BRANSFORD, KK
05:42				TURNOVER (LOSTBALL) by WATSON, KYLEE
05:42	STEAL by BEJEDI, SARA			•
05:29	GOOD! LAYUP by LATSON, TA'NIYA	7-6	H1	
05:29	ASSIST by HOWARD, ERIN		· · · -	
05:10				MISSED JUMPER by BRANSFORD, KK
05:06	REBOUND (DEF) by MYERS, VALENCIA			IVII 30LD JUIVIFER DY BRAINSFURD, KK
	NEDOUND (DEF) BY WITERS, VALENCIA			EOUI (DEDCOMAL) by MILES OF 1/4
05:04	OUR OUT HOWARD TRIVE			FOUL (PERSONAL) by MILES, OLIVIA
05:04	SUB OUT: HOWARD, ERIN			
05:04	SUB IN: VALENZUELA, MARIANA			
05:04	MISSED FT by BEJEDI, SARA			
05:04	REBOUND (OFF) by TEAM			
05:04	GOOD! FT by BEJEDI, SARA [FB]	7-7	Т	
05:04				SUB OUT: BRANSFORD, KK
05:04				SUB IN: PROSPER, CASSANDRE
04:55				MISSED JUMPER by WESTBELD, MADDY
04:50	REBOUND (DEF) by LATSON, TA'NIYA			
04:37	MISSED LAYUP by O'BRIEN, TAYLOR			
04:37	,			BLOCK by PROSPER, CASSANDRE
	REBOUND (OFF) by TEAM			SECONDI : NOOF EN, ONOONINDINE
04:37	(OII) by ILMI			
04:37				
04:37				CUD OUT WESTELD MADDY
				SUB OUT: WESTBELD, MADDY SUB IN: EBO, LAUREN

Time	VISITORS: Florida St.	Score	Margin	HOME: Notre Dame
04:37	SUB IN: GORDON, O'MARIAH			
04:35	TURNOVER (TRAVEL) by GORDON, O'MARIAH			
04:22				MISSED JUMPER by EBO, LAUREN
04:19	REBOUND (DEF) by MYERS, VALENCIA			•
04:15	GOOD! 3PTR by O'BRIEN, TAYLOR [FB]	7-10	V 3	
04:15	ASSIST by GORDON, O'MARIAH			
03:50				MISSED JUMPER by PROSPER, CASSANDRE
03:47	REBOUND (DEF) by MYERS, VALENCIA			·, · · · · · · · · · · · · · · · · · ·
03:39	MISSED 3PTR by O'BRIEN, TAYLOR			
03:37	, , ,			REBOUND (DEF) by TEAM
03:37				SUB OUT: CITRON, SONIA
03:37				SUB OUT: WATSON, KYLEE
03:37				SUB IN: BRANSFORD, KK
03:37				SUB IN: WESTBELD, MADDY
03:37	SUB OUT: MYERS, VALENCIA			
03:37	SUB IN: TIMPSON, MAKAYLA			
03:18				MISSED 3PTR by PROSPER, CASSANDRE
03:15	REBOUND (DEF) by VALENZUELA, MARIANA			, , , , , , , , , , , , , , , , , , ,
02:45	TURNOVER (SHOTCLOCK) by TEAM			
02:45	SUB OUT: BEJEDI, SARA			
02:45	SUB IN: LATSON, TA'NIYA			
02:25				TURNOVER (BADPASS) by MILES, OLIVIA
02:25	STEAL by O'BRIEN, TAYLOR			, , ,
02:18	MISSED 3PTR by O'BRIEN, TAYLOR			
02:14				REBOUND (DEF) by PROSPER, CASSANDRE
02:08				TURNOVER (BADPASS) by PROSPER, CASSANDRE
02:08				SUB OUT: MILES, OLIVIA
02:08				SUB IN: BROWN, JENNA
02:08				SUB OUT: PROSPER, CASSANDRE
02:08				SUB IN: CITRON, SONIA
01:58	MISSED JUMPER by TIMPSON, MAKAYLA			
01:55				REBOUND (DEF) by EBO, LAUREN
01:38				MISSED JUMPER by BRANSFORD, KK
01:35	REBOUND (DEF) by TEAM			
01:23	TURNOVER (BADPASS) by GORDON, O'MARIAH			
01:11				MISSED 3PTR by BROWN, JENNA
01:06	REBOUND (DEF) by GORDON, O'MARIAH			
01:02	MISSED LAYUP by GORDON, O'MARIAH			
00:59	REBOUND (OFF) by TIMPSON, MAKAYLA			
00:58	GOOD! LAYUP by TIMPSON, MAKAYLA	7-12	V 5	
00:29				MISSED 3PTR by WESTBELD, MADDY
00:26	REBOUND (DEF) by O'BRIEN, TAYLOR			
00:05	MISSED 3PTR by VALENZUELA, MARIANA			
00:03				REBOUND (DEF) by CITRON, SONIA

Florida St. 12, Notre Dame 7

Points (This Period)	FSU	UND
In the Paint	8	4
Off Turns	2	2
2nd Chance	4	2
Fast Break	4	0
Bench	3	2
Per Poss	0.667 6/18	0.412 4/17



Florida St. 11

No.	Player	S	Pts	FG	3FG	FT	OR	DR	TR	PF	Α	TO	Blk	Stl	Min	+/-
00	LATSON, TA'NIYA	G	5	2-5	0-0	1-1	0	1	1	0	0	0	0	0	9	0
01	MASSENGILL, JAZMINE	G	0	0-1	0-1	0-0	0	1	1	0	0	0	0	0	6	2
04	BEJEDI, SARA	G	2	0-3	0-2	2-2	0	2	2	0	0	0	0	0	6	-9
21	TIMPSON, MAKAYLA	F	1	0-0	0-0	1-2	0	1	1	2	0	1	2	1	4	7
23	HOWARD, ERIN	F	0	0-2	0-2	0-0	0	1	1	0	0	1	0	0	7	3
02	TURNAGE, BRIANNA	G	0	0-1	0-1	0-0	0	1	1	0	1	0	0	0	3	0
03	GORDON, O'MARIAH	G	2	1-2	0-1	0-0	0	0	0	0	0	1	0	0	4	5
05	VALENZUELA, MARIANA	F	0	0-0	0-0	0-0	0	2	2	0	0	0	0	0	3	-7
11	O'BRIEN, TAYLOR	G	0	0-0	0-0	0-0	0	0	0	1	0	0	0	0	2	-10
32	MYERS, VALENCIA	F	1	0-1	0-0	1-2	0	2	2	2	0	0	0	0	7	-11
	TEAM						0	1	1	0		0				
	TOTALS		11	3-15	0-7	5-7	0	12	12	5	1	3	2	1	50	

Shooting By Period						
Period	FG	FG%	3FG	3FG%	FT	FT%
3rd Qtr	3-13	23%	2-4	50%	2-2	100%
4th Qtr	5-14	36%	2-7	29%	2-3	67%
2nd Half	3-15	20%	0-7	00%	5-7	71%
2nd Half	8-27	30%	4-11	36%	4-5	80%
Game	16-59	27.1%	5-25	20.0%	10-14	71.4%

Deadball Rebounds: 1,0

Notre Dame 15

o Daine 20															
Player	S	Pts	FG	3FG	FT	OR	DR	TR	PF	Α	TO	Blk	Stl	Min	+/-
MILES, OLIVIA	G	2	1-2	0-0	0-0	0	2	2	1	1	1	0	0	6	5
CITRON, SONIA	G	2	1-4	0-1	0-0	0	5	5	1	1	1	0	0	10	4
WESTBELD, MADDY	F	2	1-3	0-0	0-0	1	0	1	1	0	0	0	1	8	-6
WATSON, KYLEE	F	0	0-2	0-0	0-0	0	3	3	0	0	0	0	0	6	7
EBO, LAUREN	F	2	1-3	0-0	0-0	1	2	3	0	0	0	0	0	7	7
BROWN, JENNA	G	0	0-1	0-0	0-0	0	0	0	1	0	0	0	1	4	-1
PROSPER, CASSANDRE	G	0	0-2	0-2	0-0	0	0	0	1	0	0	0	0	3	-6
BRANSFORD, KK	G	7	2-3	0-0	3-5	1	0	1	0	1	1	0	0	7	10
MARSHALL, NATALIJA	F	0	0-0	0-0	0-0	0	0	0	0	0	0	0	0	0	0
CERNUGEL, SARAH	G	0	0-0	0-0	0-0	0	0	0	0	0	0	0	0	0	0
TEAM						0	2	2	0		0				
TOTALS		15	6-20	0-3	3-5	3	14	17	5	3	3	0	2	50	
	Player MILES, OLIVIA CITRON, SONIA WESTBELD, MADDY WATSON, KYLEE EBO, LAUREN BROWN, JENNA PROSPER, CASSANDRE BRANSFORD, KK MARSHALL, NATALIJA CERNUGEL, SARAH TEAM	Player S MILES, OLIVIA G CITRON, SONIA G WESTBELD, MADDY F WATSON, KYLEE F EBO, LAUREN F BROWN, JENNA G PROSPER, CASSANDRE G BRANSFORD, KK G MARSHALL, NATALIJA F CERNUGEL, SARAH G TEAM	Player S Pts MILES, OLIVIA G 2 CITRON, SONIA G 2 WESTBELD, MADDY F 2 WATSON, KYLEE F 0 EBO, LAUREN F 2 BROWN, JENNA G 0 PROSPER, CASSANDRE G 0 BRANSFORD, KK G 7 MARSHALL, NATALIJA F 0 CERNUGEL, SARAH G 0	Player S Pts FG MILES, OLIVIA G 2 1-2 CITRON, SONIA G 2 1-4 WESTBELD, MADDY F 2 1-3 WATSON, KYLEE F 0 0-2 EBO, LAUREN F 2 1-3 BROWN, JENNA G 0 0-1 PROSPER, CASSANDRE G 0 0-2 BRANSFORD, KK G 7 2-3 MARSHALL, NATALIJA F 0 0-0 CERNUGEL, SARAH G 0 0-0 TEAM O 0-0 0-0	Player S Pts FG 3FG MILES, OLIVIA G 2 1-2 0-0 CITRON, SONIA G 2 1-4 0-1 WESTBELD, MADDY F 2 1-3 0-0 WATSON, KYLEE F 0 0-2 0-0 EBO, LAUREN F 2 1-3 0-0 BROWN, JENNA G 0 0-1 0-0 PROSPER, CASSANDRE G 0 0-2 0-2 BRANSFORD, KK G 7 2-3 0-0 MARSHALL, NATALIJA F 0 0-0 0-0 CERNUGEL, SARAH G 0 0-0 0-0	Player S Pts FG 3FG FT MILES, OLIVIA G 2 1-2 0-0 0-0 CITRON, SONIA G 2 1-4 0-1 0-0 WESTBELD, MADDY F 2 1-3 0-0 0-0 WATSON, KYLEE F 0 0-2 0-0 0-0 EBO, LAUREN F 2 1-3 0-0 0-0 BROWN, JENNA G 0 0-1 0-0 0-0 PROSPER, CASSANDRE G 0 0-2 0-2 0-0 BRANSFORD, KK G 7 2-3 0-0 3-5 MARSHALL, NATALIJA F 0 0-0 0-0 0-0 CERNUGEL, SARAH G 0 0-0 0-0 0-0	Player S Pts FG 3FG FT OR MILES, OLIVIA G 2 1-2 0-0 0-0 0 CITRON, SONIA G 2 1-4 0-1 0-0 0 WESTBELD, MADDY F 2 1-3 0-0 0-0 1 WATSON, KYLEE F 0 0-2 0-0 0-0 0 EBO, LAUREN F 2 1-3 0-0 0-0 1 BROWN, JENNA G 0 0-1 0-0 0-0 0 PROSPER, CASSANDRE G 0 0-2 0-2 0-0 0 BRANSFORD, KK G 7 2-3 0-0 3-5 1 MARSHALL, NATALIJA F 0 0-0 0-0 0-0 0 CERNUGEL, SARAH G 0 0-0 0-0 0-0 0	Player S Pts FG 3FG FT OR DR MILES, OLIVIA G 2 1-2 0-0 0-0 0 2 CITRON, SONIA G 2 1-4 0-1 0-0 0 5 WESTBELD, MADDY F 2 1-3 0-0 0-0 1 0 WATSON, KYLEE F 0 0-2 0-0 0-0 0 3 EBO, LAUREN F 2 1-3 0-0 0-0 1 2 BROWN, JENNA G 0 0-1 0-0 0-0 0 0 PROSPER, CASSANDRE G 0 0-2 0-2 0-0 0 0 BRANSFORD, KK G 7 2-3 0-0 3-5 1 0 MARSHALL, NATALIJA F 0 0-0 0-0 0-0 0 0 CERNUGEL, SARAH G 0 0-0 0-0 0-0	Player S Pts FG 3FG FT OR DR TR MILES, OLIVIA G 2 1-2 0-0 0-0 0 2 2 CITRON, SONIA G 2 1-4 0-1 0-0 0 5 5 WESTBELD, MADDY F 2 1-3 0-0 0-0 1 0 1 WATSON, KYLEE F 0 0-2 0-0 0-0 0 3 3 EBO, LAUREN F 2 1-3 0-0 0-0 1 2 3 BROWN, JENNA G 0 0-1 0-0 0-0 0 0 0 PROSPER, CASSANDRE G 0 0-2 0-2 0-0 0 0 0 BRANSFORD, KK G 7 2-3 0-0 3-5 1 0 1 MARSHALL, NATALIJA F 0 0-0 0-0 0-0 0	Player S Pts FG 3FG FT OR DR TR PF MILES, OLIVIA G 2 1-2 0-0 0-0 0 2 2 1 CITRON, SONIA G 2 1-4 0-1 0-0 0 5 5 1 WESTBELD, MADDY F 2 1-3 0-0 0-0 1 0 1 1 WATSON, KYLEE F 0 0-2 0-0 0-0 0 3 3 0 EBO, LAUREN F 2 1-3 0-0 0-0 1 2 3 0 BROWN, JENNA G 0 0-1 0-0 0-0 0 0 0 1 1 0 1 1 0 0 0 1 1 0 1 0 0 0 0 0 0 1 1 0 0 0 0 0 0	Player S Pts FG 3FG FT OR DR TR PF A MILES, OLIVIA G 2 1-2 0-0 0-0 0 2 2 1 1 CITRON, SONIA G 2 1-4 0-1 0-0 0 5 5 1 1 WESTBELD, MADDY F 2 1-3 0-0 0-0 1 0 1 1 0 WATSON, KYLEE F 0 0-2 0-0 0-0 0 3 3 0 0 EBO, LAUREN F 2 1-3 0-0 0-0 1 2 3 0 0 BROWN, JENNA G 0 0-1 0-0 0-0 0 0 0 1 0 PROSPER, CASSANDRE G 0 0-2 0-2 0-0 0 0 0 0 0 1 0 BRANSFORD, KK <th>Player S Pts FG 3FG FT OR DR TR PF A TO MILES, OLIVIA G 2 1-2 0-0 0-0 0 2 2 1 1 1 CITRON, SONIA G 2 1-4 0-1 0-0 0 5 5 1 1 1 WESTBELD, MADDY F 2 1-3 0-0 0-0 1 0 1 1 0 0 WATSON, KYLEE F 0 0-2 0-0 0-0 0 3 3 0 0 0 EBO, LAUREN F 2 1-3 0-0 0-0 1 2 3 0 0 0 BROWN, JENNA G 0 0-1 0-0 0-0 0 0 0 1 0 0 BRANSFORD, KK G 7 2-3 0-0 3-5 1 0 1</th> <th>Player S Pts FG 3FG FT OR DR TR PF A TO Blk MILES, OLIVIA G 2 1-2 0-0 0-0 0 2 2 1 1 1 0 CITRON, SONIA G 2 1-4 0-1 0-0 0 5 5 1 1 1 0 WESTBELD, MADDY F 2 1-3 0-0 0-0 1 0 1 1 0</th> <th>Player S Pts FG 3FG FT OR DR TR PF A TO Blk StI MILES, OLIVIA G 2 1-2 0-0 0-0 0 2 2 1 1 1 0 0 CITRON, SONIA G 2 1-4 0-1 0-0 0 5 5 1 1 1 0 0 WESTBELD, MADDY F 2 1-3 0-0 0-0 1 0 1 1 0 0 0 1 WATSON, KYLEE F 0 0-2 0-0 0-0 0 3 3 0 0 0 0 EBO, LAUREN F 2 1-3 0-0 0-0 1 2 3 0 0 0 0 0 0 0 0 0 0 0 0 0 0 0 0 0 0</th> <th>Player S Pts FG 3FG FT OR DR TR PF A TO Blk Stl Min MILES, OLIVIA G 2 1-2 0-0 0-0 0 2 2 1 1 1 0 0 6 CITRON, SONIA G 2 1-4 0-1 0-0 0 5 5 1 1 1 0 0 10 WESTBELD, MADDY F 2 1-3 0-0 0-0 1 0 1 1 0 0 0 1 8 WATSON, KYLEE F 0 0-2 0-0 0-0 0 3 3 0</th>	Player S Pts FG 3FG FT OR DR TR PF A TO MILES, OLIVIA G 2 1-2 0-0 0-0 0 2 2 1 1 1 CITRON, SONIA G 2 1-4 0-1 0-0 0 5 5 1 1 1 WESTBELD, MADDY F 2 1-3 0-0 0-0 1 0 1 1 0 0 WATSON, KYLEE F 0 0-2 0-0 0-0 0 3 3 0 0 0 EBO, LAUREN F 2 1-3 0-0 0-0 1 2 3 0 0 0 BROWN, JENNA G 0 0-1 0-0 0-0 0 0 0 1 0 0 BRANSFORD, KK G 7 2-3 0-0 3-5 1 0 1	Player S Pts FG 3FG FT OR DR TR PF A TO Blk MILES, OLIVIA G 2 1-2 0-0 0-0 0 2 2 1 1 1 0 CITRON, SONIA G 2 1-4 0-1 0-0 0 5 5 1 1 1 0 WESTBELD, MADDY F 2 1-3 0-0 0-0 1 0 1 1 0	Player S Pts FG 3FG FT OR DR TR PF A TO Blk StI MILES, OLIVIA G 2 1-2 0-0 0-0 0 2 2 1 1 1 0 0 CITRON, SONIA G 2 1-4 0-1 0-0 0 5 5 1 1 1 0 0 WESTBELD, MADDY F 2 1-3 0-0 0-0 1 0 1 1 0 0 0 1 WATSON, KYLEE F 0 0-2 0-0 0-0 0 3 3 0 0 0 0 EBO, LAUREN F 2 1-3 0-0 0-0 1 2 3 0 0 0 0 0 0 0 0 0 0 0 0 0 0 0 0 0 0	Player S Pts FG 3FG FT OR DR TR PF A TO Blk Stl Min MILES, OLIVIA G 2 1-2 0-0 0-0 0 2 2 1 1 1 0 0 6 CITRON, SONIA G 2 1-4 0-1 0-0 0 5 5 1 1 1 0 0 10 WESTBELD, MADDY F 2 1-3 0-0 0-0 1 0 1 1 0 0 0 1 8 WATSON, KYLEE F 0 0-2 0-0 0-0 0 3 3 0

Shooting By Period						
Period	FG	FG%	3FG	3FG%	FT	FT%
3rd Qtr	11-20	55%	3-7	43%	2-4	50%
4th Qtr	5-15	33%	1-2	50%	10-10	100%
2nd Half	6-20	30%	0-3	00%	3-5	60%
2nd Half	16-35	46%	4-9	44%	12-14	86%
Game	24-68	35.3%	4-16	25.0%	18-23	78.3%

Deadball Rebounds: 3,0

<u>Game Notes:</u>
Officials: **Angelica Suffren, Mark Berger, Ryan** Durham

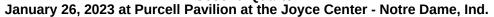
Attendance: 4956

Start Time: 08:02 PM ET End Time: 09:55 PM ET Game Duration: 1:52 Conference Game;

Score	1st	2nd	3rd	4th	TOT
FSU	12	11	10	14	47
UND	7	15	27	21	70

Points (This Period)	FSU	UND
In the Paint	6	10
Off Turns	1	2
2nd Chance	0	3
Fast Break	4	4
Bench	3	7
Per Poss	0.524 6/21	0.682 8/22

Official Play-By-Play Florida St. vs Notre Dame **Second Quarter**





Period 2

Starters:
Florida St.: 00 LATSON,TA'NIYA (G); 1 MASSENGILL,JAZMINE (G); 4 BEJEDI,SARA (G); 21 TIMPSON,MAKAYLA (F); 23 HOWARD,ERIN (F);
Notre Dame: 5 MILES,OLIVIA (G); 11 CITRON,SONIA (G); 21 WESTBELD,MADDY (F); 22 WATSON,KYLEE (F); 33 EBO,LAUREN (F);

Time	VISITORS: Florida St.	Score	Margin	HOME: Notre Dame
10:00				SUB OUT: BROWN, JENNA
10:00				SUB IN: MILES, OLIVIA
10:00	SUB OUT: GORDON, O'MARIAH			
10:00	SUB OUT: VALENZUELA, MARIANA			
10:00	SUB OUT: O'BRIEN, TAYLOR			
10:00	SUB IN: TURNAGE, BRIANNA			
10:00	SUB IN: BEJEDI, SARA			
10:00	SUB IN: HOWARD, ERIN			
09:46				MISSED LAYUP by MILES, OLIVIA
09:46	BLOCK by TIMPSON, MAKAYLA			
09:42	REBOUND (DEF) by TURNAGE, BRIANNA			
09:41	GOOD! LAYUP by LATSON, TA'NIYA [FB]	7-14	V 7	
09:41	ASSIST by TURNAGE, BRIANNA			
09:23				MISSED JUMPER by BRANSFORD, KK
09:20	REBOUND (DEF) by BEJEDI, SARA			, , , , , , , , , , , , , , , , , , ,
09:17	(,			FOUL (PERSONAL) by CITRON, SONIA
09:17	GOOD! FT by BEJEDI, SARA [FB]	7-15	V 8	. 662 (1 2.1.6611/12) 5) 61111611, 6611111
09:17	GOOD! FT by BEJEDI, SARA [FB]	7-16	V 9	
09:00	GOOD: I I by BESEDI, SAIKA [I b]	1-10	V3	MISSED JUMPER by EBO, LAUREN
09.00	DEBOLIND (DEE) by HOWARD EDIN			MISSED JOINIFER BY EBO, LAUREN
	REBOUND (DEF) by HOWARD, ERIN			
08:52	MISSED LAYUP by BEJEDI, SARA			DEDOUND (DEE) 144 E0 01 114
08:49				REBOUND (DEF) by MILES, OLIVIA
08:45				MISSED 3PTR by CITRON, SONIA
08:41				REBOUND (OFF) by WESTBELD, MADDY
08:25	FOUL (PERSONAL) by TIMPSON, MAKAYLA			
08:25	SUB OUT: LATSON, TA'NIYA			
08:25	SUB OUT: TIMPSON, MAKAYLA			
08:25	SUB IN: MASSENGILL, JAZMINE			
08:25	SUB IN: MYERS, VALENCIA			
08:25				MISSED FT by BRANSFORD, KK
08:25				REBOUND (OFF) by TEAM
08:25				MISSED FT by BRANSFORD, KK
08:24				REBOUND (OFF) by EBO, LAUREN
08:23				MISSED LAYUP by EBO, LAUREN
08:20	REBOUND (DEF) by BEJEDI, SARA			•
08:14	MISSED 3PTR by HOWARD, ERIN			
08:10				REBOUND (DEF) by MILES, OLIVIA
08:07				FOUL (OFF) by MILES, OLIVIA
08:07				TURNOVER (OFFENSIVE) by MILES, OLIVIA
08:07				SUB OUT: MILES, OLIVIA
08:07				SUB IN: BROWN, JENNA
07:56	TURNOVER (BADPASS) by HOWARD, ERIN			COD IIV. DICOVIIV, CEIVION
07:56	TOTALOUER (BABI ASS) by HOWARD, ERM			STEAL by BROWN, JENNA
07:50		9-16	V 7	GOOD! LAYUP by WESTBELD, MADDY [FB]
07:50		3 10	V 1	ASSIST by CITRON, SONIA
07:39	MISSED 3PTR by TURNAGE, BRIANNA			ASSIST BY CITION, SONIA
07:39	MISSED OF IR BY TORNAGE, BRIANNA			REBOUND (DEF) by EBO, LAUREN
				. , , , , , , , , , , , , , , , , , , ,
07:09				MISSED JUMPER by WESTBELD, MADDY
07:07		44.40	V/F	REBOUND (OFF) by BRANSFORD, KK
07:07	FOUR (DEDCONAL) by ANGERO AND EVEN	11-16	V 5	GOOD! JUMPER by BRANSFORD, KK
07:07	FOUL (PERSONAL) by MYERS, VALENCIA			AUD
07:07				SUB OUT: EBO, LAUREN
07:07				SUB IN: WATSON, KYLEE
07:07	SUB OUT: TURNAGE, BRIANNA			
07:07	SUB IN: LATSON, TA'NIYA			
07:07		12-16	V 4	GOOD! FT by BRANSFORD, KK
07:07				SUB OUT: BRANSFORD, KK
07:07				SUB IN: PROSPER, CASSANDRE
06:54	MISSED 3PTR by BEJEDI, SARA			
06:53				REBOUND (DEF) by TEAM
06:38				MISSED JUMPER by WATSON, KYLEE
06:35	REBOUND (DEF) by LATSON, TA'NIYA			
06:33	GOOD! LAYUP by LATSON, TA'NIYA [PNT]	12-18	V 6	
				FOUR (DEDCOMAL) by DDOMAL JENNIA
06:33				FOUL (PERSONAL) by BROWN, JENNA

Time	VISITORS: Florida St.	Score	Margin	HOME: Notre Dame
06:33	SUB IN: GORDON, O'MARIAH			
06:33	GOOD! FT by LATSON, TA'NIYA	12-19	V 7	
06:19				MISSED 3PTR by PROSPER, CASSANDRE
06:18	REBOUND (DEF) by MYERS, VALENCIA			
06:04	MISSED JUMPER by LATSON, TA'NIYA			
06:02	FOUR (DEDOCALAL) by MAYEDO MALENOIA			REBOUND (DEF) by WATSON, KYLEE
06:02	FOUL (PERSONAL) by MYERS, VALENCIA			
06:02 06:02	SUB OUT: MYERS, VALENCIA SUB IN: TIMPSON, MAKAYLA			
05:48	SUB IN. HIMFSON, MARATLA			MISSED LAYUP by WATSON, KYLEE
05:48	BLOCK by TIMPSON, MAKAYLA			MIGGED EATOR BY WATGOIN, RTEEL
05:45	REBOUND (DEF) by TIMPSON, MAKAYLA			
05:39	FOUL (OFF) by TIMPSON, MAKAYLA			
05:39	TURNOVER (OFFENSIVE) by TIMPSON, MAKAYLA			
05:39				SUB OUT: WATSON, KYLEE
05:39				SUB IN: EBO, LAUREN
05:27				TURNOVER (BADPASS) by CITRON, SONIA
05:27	STEAL by TIMPSON, MAKAYLA			
05:22				FOUL (PERSONAL) by PROSPER, CASSANDRE
05:22	SUB OUT: HOWARD, ERIN			
05:22	SUB IN: VALENZUELA, MARIANA			
05:22	GOOD! FT by TIMPSON, MAKAYLA	12-20	V 8	
05:22	MISSED FT by TIMPSON, MAKAYLA			
05:21				REBOUND (DEF) by CITRON, SONIA
05:09	DEDOUBLE (DED.)			MISSED JUMPER by BROWN, JENNA
05:06	REBOUND (DEF) by VALENZUELA, MARIANA			
04:58	MISSED 3PTR by MASSENGILL, JAZMINE			
04:54				REBOUND (DEF) by CITRON, SONIA
04:45	DEDOLIND (DEE) by MALENZHELA MADIANA			MISSED LAYUP by CITRON, SONIA
04:42 04:36	REBOUND (DEF) by VALENZUELA, MARIANA TURNOVER (LOSTBALL) by GORDON, O'MARIAH			
04:36	TORNOVER (LOSTBALL) BY GORDON, O MARIAM			STEAL by WESTBELD, MADDY
04:30				MISSED 3PTR by PROSPER, CASSANDRE
04:24	REBOUND (DEF) by MASSENGILL, JAZMINE			WIGSED SI TIV BY FROSI ER, CASSANDIKE
04:08	GOOD! LAYUP by GORDON, O'MARIAH	12-22	V 10	
04:07	COOD. Extror by Cortbon, Chinatan	12 22	V 10	TIMEOUT 30SEC
04:07				SUB OUT: BROWN, JENNA
04:07				SUB OUT: PROSPER, CASSANDRE
04:07				SUB OUT: WESTBELD, MADDY
04:07				SUB IN: MILES, OLIVIA
04:07				SUB IN: BRANSFORD, KK
04:07				SUB IN: WATSON, KYLEE
04:07	SUB OUT: MASSENGILL, JAZMINE			
04:07	SUB OUT: GORDON, O'MARIAH			
04:07	SUB OUT: TIMPSON, MAKAYLA			
04:07	SUB IN: BEJEDI, SARA			
04:07	SUB IN: O'BRIEN, TAYLOR			
04:07	SUB IN: MYERS, VALENCIA			
03:56		14-22	V 8	GOOD! LAYUP by EBO, LAUREN
03:56				ASSIST by BRANSFORD, KK
03:36	MISSED JUMPER by MYERS, VALENCIA			
03:33				REBOUND (DEF) by EBO, LAUREN
03:15	MICOSD LAVID by LATCON TANING	16-22	V 6	GOOD! JUMPER by MILES, OLIVIA
03:01	MISSED LAYUP by LATSON, TA'NIYA			DEBOUND (DEE) L. OITBOU CEITH
02:58	FOUL (DEDCOMAL) by OIRRIEN TAY OR			REBOUND (DEF) by CITRON, SONIA
02:56 02:56	FOUL (PERSONAL) by O'BRIEN, TAYLOR	17.00	VE	COOD ET by PRANCEORD WY [ER]
02:56		17-22 18-22	V 5 V 4	GOOD! FT by BRANSFORD, KK [FB] GOOD! FT by BRANSFORD, KK [FB]
02:33	MISSED LAYUP by LATSON, TA'NIYA	10-22	v 4	GOOD: FI BY BRANSFORD, KK [FB]
02:30	IMPOSED ENTOL BY ENTOUN, INTVITA			REBOUND (DEF) by CITRON, SONIA
02:30		20-22	V 2	GOOD! LAYUP by BRANSFORD, KK [PNT]
02:21	MISSED 3PTR by BEJEDI, SARA	20 22	. 2	COOD. Bill of by Billing One, Int [FINT]
02:06				REBOUND (DEF) by WATSON, KYLEE
02:00		22-22	Т	GOOD! LAYUP by CITRON, SONIA
02:00				ASSIST by MILES, OLIVIA
02:00	TIMEOUT 30SEC			
02:00				SUB OUT: EBO, LAUREN
02:00				SUB IN: WESTBELD, MADDY
02:00	SUB OUT: BEJEDI, SARA			
02:00	SUB OUT: VALENZUELA, MARIANA			
02:00	SUB OUT: O'BRIEN, TAYLOR			
02:00	SUB IN: MASSENGILL, JAZMINE			
02:00	SUB IN: GORDON, O'MARIAH			
02:00	SUB IN: HOWARD, ERIN			
02.00				
01:39	MISSED 3PTR by GORDON, O'MARIAH			

Time	VISITORS: Florida St.	Score	Margin	HOME: Notre Dame
01:16				MISSED LAYUP by CITRON, SONIA
01:16	REBOUND (DEF) by MYERS, VALENCIA			
01:16				FOUL (PERSONAL) by WESTBELD, MADDY
01:16	GOOD! FT by MYERS, VALENCIA	22-23	V 1	
01:16	MISSED FT by MYERS, VALENCIA			
01:14				REBOUND (DEF) by CITRON, SONIA
00:48				MISSED JUMPER by WESTBELD, MADDY
00:46	REBOUND (DEF) by TEAM			
00:24	MISSED 3PTR by HOWARD, ERIN			
00:21				REBOUND (DEF) by WATSON, KYLEE
00:03				TURNOVER (TRAVEL) by BRANSFORD, KK

Florida St. 23, Notre Dame 22

Points (This Period)	FSU	UND
In the Paint	6	10
Off Turns	1	2
2nd Chance	0	3
Fast Break	4	4
Bench	3	7
Per Poss	0.524 6/21	0.682 8/22

Second Half Statistics Only January 26, 2023 at Purcell Pavilion at the Joyce Center - Notre Dame, Ind.



Florida St. 24

No.	Player	S	Pts	FG	3FG	FT	OR	DR	TR	PF	Α	TO	Blk	Stl	Min	+/-
00	LATSON, TA'NIYA	G	2	0-3	0-0	2-2	0	0	0	1	3	2	1	0	13	-20
01	MASSENGILL, JAZMINE	G	3	1-2	1-1	0-0	0	0	0	2	0	0	1	1	9	-11
02	TURNAGE, BRIANNA	G	0	0-1	0-1	0-0	0	0	0	1	1	0	0	0	8	-5
03	GORDON, O'MARIAH	G	0	0-2	0-1	0-0	0	0	0	1	2	1	0	0	9	-6
04	BEJEDI, SARA	G	3	1-6	1-5	0-0	1	0	1	1	0	1	0	0	14	-22
05	VALENZUELA, MARIANA	F	0	0-2	0-1	0-0	0	1	1	0	1	0	0	0	10	-10
11	O'BRIEN, TAYLOR	G	3	1-2	1-1	0-0	0	0	0	1	0	1	0	0	8	-8
21	TIMPSON, MAKAYLA	F	8	3-6	0-0	2-3	4	3	7	1	0	0	2	1	15	-9
23	HOWARD, ERIN	F	3	1-1	1-1	0-0	0	0	0	1	0	2	0	1	10	-14
32	MYERS, VALENCIA	F	2	1-2	0-0	0-0	0	0	0	2	0	0	0	0	5	-15
	TEAM		0	0-0	0-0	0-0	3	0	3	0	0	1	0	0	0	
	TOTALS		24	8-27	4-11	4-5	8	4	12	11	7	8	4	3	100	

Shooting By Period Period	FG	FG%	3FG	3FG%	FT	FT%
3rd Qtr	3-13	23%	2-4	50%	2-2	100%
4th Qtr	5-14	36%	2-7	29%	2-3	67%
2nd Half	8-27	30%	4-11	36%	4-5	80%
Game	16-59	27.1%	5-25	20.0%	10-14	71.4%

Deadball Rebounds: 1,0 Last FG Half: FSU 4th-01:09

Notre Dame 48

	and Barrio 10															
No.	Player	S	Pts	FG	3FG	FT	OR	DR	TR	PF	Α	TO	Blk	Stl	Min	+/-
00	BROWN, JENNA	G	2	0-0	0-0	2-2	0	0	0	0	0	1	0	0	1	2
04	PROSPER, CASSANDRE	G	4	0-5	0-1	4-6	4	0	4	1	0	0	0	3	11	9
05	MILES, OLIVIA	G	5	1-4	1-2	2-2	1	0	1	1	4	0	0	0	16	25
11	CITRON, SONIA	G	14	5-7	2-3	2-2	2	0	2	1	1	0	0	1	16	14
14	BRANSFORD, KK	G	6	3-4	0-0	0-0	0	2	2	0	0	1	0	0	13	18
15	MARSHALL, NATALIJA	F	0	0-0	0-0	0-0	0	1	1	0	0	0	0	0	1	2
21	WESTBELD, MADDY	F	5	1-5	1-3	2-2	3	2	5	0	4	1	2	0	16	16
22	WATSON, KYLEE	F	4	2-4	0-0	0-0	1	2	3	2	3	1	1	0	16	21
25	CERNUGEL, SARAH	G	0	0-0	0-0	0-0	0	0	0	0	0	0	0	0	1	2
33	EBO, LAUREN	F	8	4-6	0-0	0-0	2	3	5	1	0	0	0	0	9	11
	TEAM		0	0-0	0-0	0-0	3	2	5	0	0	0	0	0	0	
	TOTALS		48	16-35	4-9	12-14	16	12	28	6	12	4	3	4	100	

Shooting By Period Period	FG	FG%	3FG	3FG%	FT	FT%
3rd Qtr	11-20	55%	3-7	43%	2-4	50%
4th Qtr	5-15	33%	1-2	50%	10-10	100%
2nd Half	16-35	46%	4-9	44%	12-14	86%
Game	24-68	35.3%	4-16	25.0%	18-23	78.3%

Deadball Rebounds: 3,0 Last FG Half: UND 4th-03:36

<u>Game Notes:</u>
Officials: **Angelica Suffren, Mark Berger, Ryan** Attendance: 4956

Start Time: 08:02 PM ET End Time: 09:55 PM ET Game Duration: 1:52 Conference Game;

Score	1st	2nd	3rd	4th	TOT
FSU	12	11	10	14	47
UND	7	15	27	21	70

Points from (This Period)	FSU	UND
In the Paint	6	20
Off Turns	4	10
2nd Chance	4	18
Fast Break	0	2
Rench	5	12



Third Quarter Statistics Only January 26, 2023 at Purcell Pavilion at the Joyce Center - Notre Dame, Ind.

Florida St. 24

No.	Player	S	Pts	FG	3FG	FT	OR	DR	TR	PF	Α	TO	Blk	Stl	Min	+/-
00	LATSON, TA'NIYA	G	0	0-2	0-0	0-0	0	0	0	0	1	1	1	0	7	-12
01	MASSENGILL, JAZMINE	G	3	1-2	1-1	0-0	0	0	0	0	0	0	1	1	9	-11
04	BEJEDI, SARA	G	3	1-2	1-2	0-0	0	0	0	0	0	0	0	0	8	-16
21	TIMPSON, MAKAYLA	F	4	1-4	0-0	2-2	3	2	5	1	0	0	1	0	8	-6
23	HOWARD, ERIN	F	0	0-0	0-0	0-0	0	0	0	0	0	2	0	0	4	-6
02	TURNAGE, BRIANNA	G	0	0-0	0-0	0-0	0	0	0	0	0	0	0	0	0	0
03	GORDON, O'MARIAH	G	0	0-0	0-0	0-0	0	0	0	0	2	0	0	0	3	-3
05	VALENZUELA, MARIANA	F	0	0-1	0-1	0-0	0	0	0	0	0	0	0	0	6	-11
11	O'BRIEN, TAYLOR	G	0	0-1	0-0	0-0	0	0	0	1	0	1	0	0	4	-9
32	MYERS, VALENCIA	F	0	0-1	0-0	0-0	0	0	0	1	0	0	0	0	2	-11
	TEAM						2	0	2	0		1				
	TOTALS		10	3-13	2-4	2-2	5	2	7	3	3	5	3	1	50	

Shooting By Period Period	FG	FG%	3FG	3FG%	FT	FT%
2nd Half	0-0	0%	0-0	0%	0-0	0%
Game	16-59	27.1%	5-25	20.0%	10-14	71.4%

Deadball Rebounds: 1,0

Notre Dame 48

No.	Player	S	Pts	FG	3FG	FT	OR	DR	TR	PF	Α	TO	Blk	Stl	Min	+/-
05	MILES, OLIVIA	G	3	1-3	1-2	0-0	1	0	1	1	3	0	0	0	10	17
11	CITRON, SONIA	G	9	3-5	1-2	2-2	1	0	1	0	1	0	0	1	10	17
21	WESTBELD, MADDY	F	3	1-4	1-3	0-0	1	0	1	0	4	0	2	0	10	17
22	WATSON, KYLEE	F	4	2-2	0-0	0-0	0	1	1	1	1	0	1	0	8	15
33	EBO, LAUREN	F	4	2-3	0-0	0-0	1	1	2	0	0	0	0	0	3	4
00	BROWN, JENNA	G	0	0-0	0-0	0-0	0	0	0	0	0	0	0	0	0	0
04	PROSPER, CASSANDRE	G	0	0-1	0-0	0-2	2	0	2	0	0	0	0	1	1	2
14	BRANSFORD, KK	G	4	2-2	0-0	0-0	0	2	2	0	0	1	0	0	7	13
15	MARSHALL, NATALIJA	F	0	0-0	0-0	0-0	0	0	0	0	0	0	0	0	0	0
25	CERNUGEL, SARAH	G	0	0-0	0-0	0-0	0	0	0	0	0	0	0	0	0	0
	TEAM						2	1	3	0		0				
	TOTALS		27	11-20	3-7	2-4	8	5	13	2	9	1	3	2	50	

Shooting By Period Period	FG	FG%	3FG	3FG%	FT	FT%
2nd Half	0-0	0%	0-0	0%	0-0	0%
Game	24-68	35.3%	4-16	25.0%	18-23	78.3%

Deadball Rebounds: 3,0

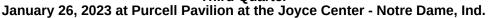
<u>Game Notes:</u> Officials: **Angelica Suffren, Mark Berger, Ryan** Attendance: 4956

Start Time: 08:02 PM ET End Time: 09:55 PM ET Game Duration: 1:52 Conference Game;

Score	1st	2nd	3rd	4th	TOT
FSU	12	11	10	14	47
UND	7	15	27	21	70

Points (This Period)	FSU	UND
In the Paint	0	14
Off Turns	0	6
2nd Chance	2	8
Fast Break	0	2
Bench	0	4
Per Poss	0.714	1.800

Official Play-By-Play Florida St. vs Notre Dame Third Quarter





Period 3

Starters:
Florida St.: 00 LATSON,TA'NIYA (G); 1 MASSENGILL,JAZMINE (G); 4 BEJEDI,SARA (G); 21 TIMPSON,MAKAYLA (F); 23 HOWARD,ERIN (F);
Notre Dame: 5 MILES,OLIVIA (G); 11 CITRON,SONIA (G); 21 WESTBELD,MADDY (F); 22 WATSON,KYLEE (F); 33 EBO,LAUREN (F);

Time	VISITORS: Florida St.	Score	Margin	HOME: Notre Dame
10:00				SUB OUT: BRANSFORD, KK
10:00	OUR OUT CORPOU OWNER			SUB IN: EBO, LAUREN
10:00	SUB OUT: GORDON, O'MARIAH			
10:00	SUB OUT: MYERS, VALENCIA			
10:00	SUB IN: BEJEDI, SARA			
09:51	SUB IN: TIMPSON, MAKAYLA			MISSED 2DTD by WESTRELD MADDY
09:51				MISSED 3PTR by WESTBELD, MADDY
09:48				REBOUND (OFF) by MILES, OLIVIA MISSED 3PTR by CITRON, SONIA
09:36				REBOUND (OFF) by WESTBELD, MADDY
09:34				MISSED LAYUP by WESTBELD, MADDY
09:34	BLOCK by MASSENGILL, JAZMINE			WIBSED EATOR BY WESTBEED, WADDI
09:33	BEOOK BY WAGSENGIEE, SAZWING			REBOUND (OFF) by TEAM
09:27		24-23	H 1	GOOD! JUMPER by EBO, LAUREN
09:27		24 20	11.2	ASSIST by WESTBELD, MADDY
08:53	TURNOVER (SHOTCLOCK) by TEAM			recier by Webreles, in test
08:27	TOTAL OF THE TOLOGOTY BY TEXAM			MISSED LAYUP by EBO, LAUREN
08:27	BLOCK by TIMPSON, MAKAYLA			
08:26	REBOUND (DEF) by TIMPSON, MAKAYLA			
08:11	TURNOVER (TRAVEL) by HOWARD, ERIN			
08:11				SUB OUT: WATSON, KYLEE
08:11				SUB IN: BRANSFORD, KK
08:00				MISSED LAYUP by MILES, OLIVIA
07:56				REBOUND (OFF) by EBO, LAUREN
07:56		26-23	H 3	GOOD! LAYUP by EBO, LAUREN
07:52	MISSED LAYUP by TIMPSON, MAKAYLA	20 20	110	COOD. ETTOT By EBO, ETCITETO
07:49	REBOUND (OFF) by TIMPSON, MAKAYLA			
07:49	MISSED JUMPER by TIMPSON, MAKAYLA			
07:46	IMICOLD COM LIVERY THAN CON, MARKOT LIVE			REBOUND (DEF) by EBO, LAUREN
07:24		29-23	H 6	GOOD! 3PTR by WESTBELD, MADDY
07:24		20 20		ASSIST by CITRON, SONIA
07:01	GOOD! 3PTR by BEJEDI, SARA	29-26	H 3	ricolor by cirricit, contin
07:01	ASSIST by LATSON, TA'NIYA	20 20		
06:40	Accided by Entreett, Internal			MISSED JUMPER by CITRON, SONIA
06:40	BLOCK by LATSON, TA'NIYA			imeels com lively controlly controlly
06:40	Brooks, Bureau, Intimit			REBOUND (OFF) by TEAM
06:39				SUB OUT: EBO, LAUREN
06:39				SUB IN: WATSON, KYLEE
06:39	SUB OUT: BEJEDI, SARA			
06:39	SUB OUT: HOWARD, ERIN			
06:39	SUB IN: GORDON, O'MARIAH			
06:39	SUB IN: VALENZUELA, MARIANA			
06:32	,	31-26	H 5	GOOD! LAYUP by BRANSFORD, KK
06:32				ASSIST by WESTBELD, MADDY
06:13	GOOD! 3PTR by MASSENGILL, JAZMINE	31-29	H 2	
06:13	ASSIST by GORDON, O'MARIAH			
05:46		33-29	H 4	GOOD! LAYUP by CITRON, SONIA [PNT]
05:46		00 20		ASSIST by MILES, OLIVIA
05:15	GOOD! JUMPER by TIMPSON, MAKAYLA	33-31	H 2	7.00.01 27220, 02.777.
05:15	ASSIST by GORDON, O'MARIAH	00 01		
05:04	Access by Correson, China and an			TURNOVER (BADPASS) by BRANSFORD, KK
05:04	STEAL by MASSENGILL, JAZMINE			TOTAL COLUMN ACCOUNT OF THE PROPERTY OF THE PR
04:58	MISSED LAYUP by LATSON, TA'NIYA			
04:57	REBOUND (OFF) by TEAM			
04:57				
04:57	SUB OUT: TIMPSON, MAKAYLA			
04:57	SUB IN: MYERS, VALENCIA			
04:51	MISSED LAYUP by LATSON, TA'NIYA			
04:51	MIGGED EATOR BY EATOUN, TAINTA			BLOCK by WESTBELD, MADDY
04:47				REBOUND (DEF) by WATSON, KYLEE
04:47		35-31	H 4	GOOD! LAYUP by WATSON, KYLEE [PNT]
04:25	MISSED LAYUP by MYERS, VALENCIA	30-31	114	GOOD: LATOR BY WATSON, KILEE [PNT]
U4.1U	WIGGED LATOR BY WITERS, VALENCIA			BLOCK by WESTBELD, MADDY
04:10				
04:10 04:10	REBOUND (OFF) by TEAM			BLOCK BY WESTBELD, WADDI

Time	VISITORS: Florida St.	Score	Margin	HOME: Notre Dame
04:10	SUB IN: BEJEDI, SARA			
04:02				FOUL (PERSONAL) by WATSON, KYLEE
03:56	MISSED 3PTR by VALENZUELA, MARIANA			
03:52				REBOUND (DEF) by BRANSFORD, KK
03:48		38-31	H 7	GOOD! 3PTR by MILES, OLIVIA
03:48				ASSIST by WATSON, KYLEE
03:36	MISSED JUMPER by MASSENGILL, JAZMINE			
03:35				REBOUND (DEF) by TEAM
03:34	SUB OUT: MASSENGILL, JAZMINE			
03:34	SUB IN: O'BRIEN, TAYLOR			
03:17		40-31	H 9	GOOD! LAYUP by WATSON, KYLEE
03:17				ASSIST by MILES, OLIVIA
02:59	TURNOVER (LOSTBALL) by LATSON, TA'NIYA			
02:59				STEAL by CITRON, SONIA
02:54		42-31	H 11	GOOD! LAYUP by CITRON, SONIA [FB]
02:54				ASSIST by MILES, OLIVIA
02:53	TIMEOUT 30SEC			
02:53	SUB OUT: LATSON, TA'NIYA			
02:53	SUB OUT: MYERS, VALENCIA			
02:53	SUB IN: GORDON, O'MARIAH			
02:53	SUB IN: TIMPSON, MAKAYLA			
02:32	MISSED 3PTR by BEJEDI, SARA			
02:27				REBOUND (DEF) by BRANSFORD, KK
02:16		44-31	H 13	GOOD! LAYUP by BRANSFORD, KK
02:16	CUR OUT CORROLL OWARDIAL			ASSIST by WESTBELD, MADDY
02:16	SUB OUT: GORDON, O'MARIAH			
02:16	SUB IN: MASSENGILL, JAZMINE			
01:55 01:55	MISSED LAYUP by O'BRIEN, TAYLOR			DI OCK by WATCON KWI EF
	DEDOLIND (OFF) by TIMPCON, MAKAYI A			BLOCK by WATSON, KYLEE
01:51	REBOUND (OFF) by TIMPSON, MAKAYLA			
01:51 01:51	MISSED JUMPER by TIMPSON, MAKAYLA			
01:51	REBOUND (OFF) by TIMPSON, MAKAYLA			FOLH (DEDCOMAL) by MILEC OLIVIA
01:51	COODI ET by TIMBSON, MAKAYI A	44-32	H 12	FOUL (PERSONAL) by MILES, OLIVIA
01:51	GOOD! FT by TIMPSON, MAKAYLA GOOD! FT by TIMPSON, MAKAYLA	44-32	H 11	
01:31	GOOD: I'I BY THWIF SON, WANATEA	47-33	H 14	GOOD! 3PTR by CITRON, SONIA
01:26		47 33	1124	ASSIST by WESTBELD, MADDY
01:02	TURNOVER (TRAVEL) by O'BRIEN, TAYLOR			ACCIOT BY WESTBEED, WADDI
00:46	TORNOVER (TRAVEE) by O BRIEN, TATEOR			MISSED 3PTR by WESTBELD, MADDY
00:44	FOUL (PERSONAL) by O'BRIEN, TAYLOR			MICCES OF THE ST WEST BEES, WINES T
00:44	TOOL (I ENGOVAL) BY O BRILLY, TATEOR			SUB OUT: BRANSFORD, KK
00:44				SUB IN: PROSPER, CASSANDRE
00:44	SUB OUT: VALENZUELA, MARIANA			OOD IIV. I TOOK EIX, OXOOX IIVDILE
00:44	SUB OUT: TIMPSON, MAKAYLA			
00:44	SUB IN: HOWARD, ERIN			
00:44	SUB IN: MYERS, VALENCIA			
00:44	COS III. III. Erto, Willerton	48-33	H 15	GOOD! FT by CITRON, SONIA
00:44		49-33	H 16	GOOD! FT by CITRON, SONIA
00:43		10 00	20	REBOUND (OFF) by CITRON, SONIA
00:34	TURNOVER (BADPASS) by HOWARD, ERIN			(0) 2, 2
00:34				STEAL by PROSPER, CASSANDRE
00:28				MISSED LAYUP by PROSPER, CASSANDRE
00:25				REBOUND (OFF) by PROSPER, CASSANDRE
00:25	FOUL (PERSONAL) by MYERS, VALENCIA			(2.1.) 3) 1.1.00. 21.1, 3.103/11/21
00:25	SUB OUT: MYERS, VALENCIA			
00:25	SUB IN: TIMPSON, MAKAYLA			
00:09				MISSED 3PTR by MILES, OLIVIA
00:06				REBOUND (OFF) by PROSPER, CASSANDRE
00:06	FOUL (PERSONAL) by TIMPSON, MAKAYLA			(2.1., 5)
00:06	(MISSED FT by PROSPER, CASSANDRE
00:06				REBOUND (OFF) by TEAM
00:06				MISSED FT by PROSPER, CASSANDRE
00:04	REBOUND (DEF) by TIMPSON, MAKAYLA			3,
	. , , - ,			

Florida St. 33, Notre Dame 49

Points (This Period)	FSU	UND
In the Paint	0	14
Off Turns	0	6
2nd Chance	2	8
Fast Break	0	2
Bench	0	4
Per Poss	0.714 4/14	1.800 12/15

Florida St. vs Notre Dame Fourth Quarter Statistics Only January 26, 2023 at Purcell Pavilion at the Joyce Center - Notre Dame, Ind.



n	ri	1	a	S	t	1	4
v		u	α	J	ι.	_	•

No.	Player	S	Pts	FG	3FG	FT	OR	DR	TR	PF	Α	TO	Blk	Stl	Min	+/-
00	LATSON, TA'NIYA	G	2	0-1	0-0	2-2	0	0	0	1	2	1	0	0	6	-8
01	MASSENGILL, JAZMINE	G	0	0-0	0-0	0-0	0	0	0	2	0	0	0	0	0	0
04	BEJEDI, SARA	G	0	0-4	0-3	0-0	1	0	1	1	0	1	0	0	6	-6
21	TIMPSON, MAKAYLA	F	4	2-2	0-0	0-1	1	1	2	0	0	0	1	1	7	-3
23	HOWARD, ERIN	F	3	1-1	1-1	0-0	0	0	0	1	0	0	0	1	6	-8
02	TURNAGE, BRIANNA	G	0	0-1	0-1	0-0	0	0	0	1	1	0	0	0	8	-5
03	GORDON, O'MARIAH	G	0	0-2	0-1	0-0	0	0	0	1	0	1	0	0	6	-3
05	VALENZUELA, MARIANA	F	0	0-1	0-0	0-0	0	1	1	0	1	0	0	0	4	1
11	O'BRIEN, TAYLOR	G	3	1-1	1-1	0-0	0	0	0	0	0	0	0	0	4	1
32	MYERS, VALENCIA	F	2	1-1	0-0	0-0	0	0	0	1	0	0	0	0	3	-4
	TEAM						1	0	1	0		0				
	TOTALS		14	5-14	2-7	2-3	3	2	5	8	4	3	1	2	50	

 Shooting By Period Period
 FG
 FG%
 3FG
 3FG%
 FT
 FT%

 Game
 16-59
 27.1%
 5-25
 20.0%
 10-14
 71.4%

Deadball Rebounds: 1,0

Notre Dame 21

No.	Player	S	Pts	FG	3FG	FT	OR	DR	TR	PF	Α	TO	Blk	Stl	Min	+/-
05	MILES, OLIVIA	G	2	0-1	0-0	2-2	0	0	0	0	1	0	0	0	6	8
11	CITRON, SONIA	G	5	2-2	1-1	0-0	1	0	1	1	0	0	0	0	6	-3
21	WESTBELD, MADDY	F	2	0-1	0-0	2-2	2	2	4	0	0	1	0	0	6	-1
22	WATSON, KYLEE	F	0	0-2	0-0	0-0	1	1	2	1	2	1	0	0	8	6
33	EBO, LAUREN	F	4	2-3	0-0	0-0	1	2	3	1	0	0	0	0	6	7
00	BROWN, JENNA	G	2	0-0	0-0	2-2	0	0	0	0	0	1	0	0	1	2
04	PROSPER, CASSANDRE	G	4	0-4	0-1	4-4	2	0	2	1	0	0	0	2	10	7
14	BRANSFORD, KK	G	2	1-2	0-0	0-0	0	0	0	0	0	0	0	0	6	5
15	MARSHALL, NATALIJA	F	0	0-0	0-0	0-0	0	1	1	0	0	0	0	0	1	2
25	CERNUGEL, SARAH	G	0	0-0	0-0	0-0	0	0	0	0	0	0	0	0	1	2
	TEAM						1	1	2	0		0				
	TOTALS		21	5-15	1-2	10-10	8	7	15	4	3	3	0	2	50	

 Shooting By Period Period
 FG
 FG%
 3FG
 3FG%
 FT
 FT%

 Game
 24-68
 35.3%
 4-16
 25.0%
 18-23
 78.3%

Deadball Rebounds: 3,0

<u>Game Notes:</u>
Officials: Angelica Suffren, Mark Berger, Ryan Durham

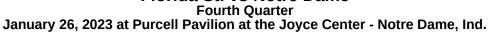
Attendance: 4956

Start Time: **08:02 PM ET** End Time: **09:55 PM ET** Game Duration: **1:52** Conference Game;

Score	TSI	Znu	Siu	4111	101
FSU	12	11	10	14	47
UND	7	15	27	21	70

Points (This Period)	FSU	UND
In the Paint	6	6
Off Turns	4	4
2nd Chance	2	10
Fast Break	0	0
Bench	5	8
Per Poss	0.933 6/15	1.500 10/14

Official Play-By-Play Florida St. vs Notre Dame





Period 4

Starters:
Florida St.: 00 LATSON,TA'NIYA (G); 1 MASSENGILL,JAZMINE (G); 4 BEJEDI,SARA (G); 21 TIMPSON,MAKAYLA (F); 23 HOWARD,ERIN (F);
Notre Dame: 5 MILES,OLIVIA (G); 11 CITRON,SONIA (G); 21 WESTBELD,MADDY (F); 22 WATSON,KYLEE (F); 33 EBO,LAUREN (F);

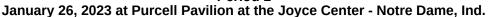
Time	VISITORS: Florida St.	Score	Margin	HOME: Notre Dame
10:00	SUB OUT: O'BRIEN, TAYLOR			
10:00	SUB IN: LATSON, TA'NIYA			
09:52	FOUL (PERSONAL) by LATSON, TA'NIYA			
09:48	FOUL (PERSONAL) by MASSENGILL, JAZMINE			
09:44	FOUL (PERSONAL) by MASSENGILL, JAZMINE			
09:44	SUB OUT: MASSENGILL, JAZMINE			
09:44	SUB IN: TURNAGE, BRIANNA			
09:41		52-33	H 19	GOOD! 3PTR by CITRON, SONIA
09:41				ASSIST by MILES, OLIVIA
09:13				FOUL (PERSONAL) by WATSON, KYLEE
09:11				FOUL (PERSONAL) by CITRON, SONIA
09:11	GOOD! FT by LATSON, TA'NIYA	52-34	H 18	
09:11	GOOD! FT by LATSON, TA'NIYA	52-35	H 17	
08:54				MISSED JUMPER by WATSON, KYLEE
08:52				REBOUND (OFF) by WESTBELD, MADDY
08:52				TURNOVER (LOSTBALL) by WESTBELD, MADDY
08:52	STEAL by HOWARD, ERIN			
08:52				SUB OUT: WATSON, KYLEE
08:52				SUB IN: EBO, LAUREN
08:39	GOOD! LAYUP by TIMPSON, MAKAYLA	52-37	H 15	
08:39	ASSIST by LATSON, TA'NIYA			
08:39				FOUL (PERSONAL) by EBO, LAUREN
08:39	MISSED FT by TIMPSON, MAKAYLA			. , , , , , , , , , , , , , , , , , , ,
08:36				REBOUND (DEF) by WESTBELD, MADDY
08:27		54-37	H 17	GOOD! LAYUP by CITRON, SONIA [PNT]
08:05	MISSED JUMPER by BEJEDI, SARA			, , , , , , , , , , , , , , , , , , , ,
08:02	REBOUND (OFF) by BEJEDI, SARA			
08:00	TURNOVER (LOSTBALL) by BEJEDI, SARA			
07:40				MISSED LAYUP by PROSPER, CASSANDRE
07:38				REBOUND (OFF) by EBO, LAUREN
07:37		56-37	H 19	GOOD! LAYUP by EBO, LAUREN
07:24	GOOD! 3PTR by HOWARD, ERIN	56-40	H 16	
07:24	ASSIST by LATSON, TA'NIYA			
07:01				MISSED LAYUP by PROSPER, CASSANDRE
06:59				REBOUND (OFF) by PROSPER, CASSANDRE
06:59	FOUL (PERSONAL) by TURNAGE, BRIANNA			(1) 1
06:59	1 002 (1 2.10010 12) 2) 10110 102, 2100 1100			SUB OUT: CITRON, SONIA
06:59				SUB IN: BRANSFORD, KK
06:59		57-40	H 17	GOOD! FT by PROSPER, CASSANDRE
06:59		58-40	H 18	GOOD! FT by PROSPER, CASSANDRE
06:47	MISSED 3PTR by TURNAGE, BRIANNA	00 10	20	5 6 6 5 1 1 5 7 1 1 1 6 1 6 1 1 1 1 1 1 1 1 1 1 1 1 1
06:44	MICOLD OF THE BY FORWARD E, BRUNNING			REBOUND (DEF) by WESTBELD, MADDY
06:37				MISSED LAYUP by MILES, OLIVIA
06:37				REBOUND (OFF) by PROSPER, CASSANDRE
06:37	FOUL (PERSONAL) by HOWARD, ERIN			REBOOND (OFF) BY FROOF ER, ONCO, INDICE
06:37	1 OOE (1 ENGONAL) by HOWARD, ENIV			SUB OUT: WESTBELD, MADDY
06:37				SUB IN: WATSON, KYLEE
06:37		59-40	H 19	GOOD! FT by PROSPER, CASSANDRE
06:37		60-40	H 20	GOOD! IT BY PROSPER, CASSANDRE
06:25	MISSED 3PTR by BEJEDI, SARA	00-40	1120	GOOD: 11 by FROSPER, CASSANDRE
06:18	WIISSED SFIR BY BEJEDI, SARA			DEBOLIND (DEE) by EDO I AUDEN
05:55				REBOUND (DEF) by EBO, LAUREN
	DLOCK by TIMDSON, MAKAVI A			MISSED LAYUP by BRANSFORD, KK
05:55	BLOCK by TIMPSON, MAKAYLA			
05:54				REBOUND (OFF) by TEAN
05:52				MISSED JUMPER by EBO, LAUREN
05:50	FOUR (DEDCOMAL) by DESERVICAS			REBOUND (OFF) by WATSON, KYLEE
05:41	FOUL (PERSONAL) by BEJEDI, SARA			
05:41	SUB OUT: BEJEDI, SARA			
05:41	SUB OUT: TIMPSON, MAKAYLA			
05:41	SUB IN: GORDON, O'MARIAH			
	SUB IN: MYERS, VALENCIA			
05:41				
05:41		61-40	H 21	
		61-40 62-40	H 21 H 22	GOOD! FT by MILES, OLIVIA GOOD! FT by MILES, OLIVIA FOUL (PERSONAL) by PROSPER, CASSANDRE

Time	VISITORS: Florida St.	Score	Margin	HOME: Notre Dame
05:17				REBOUND (DEF) by EBO, LAUREN
04:55		64-40	H 24	GOOD! LAYUP by BRANSFORD, KK [PNT]
04:55				ASSIST by WATSON, KYLEE
04:38	TURNOVER (BADPASS) by LATSON, TA'NIYA			
04:38				STEAL by PROSPER, CASSANDRE
04:14				TURNOVER (OUTOFBOUNDS) by WATSON, KYLEE
04:14				
04:14				SUB OUT: MILES, OLIVIA
04:14				SUB IN: CITRON, SONIA
04:14	SUB OUT: LATSON, TA'NIYA			
04:14	SUB OUT: TURNAGE, BRIANNA			
04:14	SUB OUT: HOWARD, ERIN			
04:14	SUB IN: BEJEDI, SARA			
04:14	SUB IN: VALENZUELA, MARIANA			
04:14	SUB IN: O'BRIEN, TAYLOR			
03:56	GOOD! LAYUP by MYERS, VALENCIA [PNT]	64-42	H 22	
03:56	ASSIST by VALENZUELA, MARIANA			
03:36		66-42	H 24	GOOD! JUMPER by EBO, LAUREN [PNT]
03:36				ASSIST by WATSON, KYLEE
03:19	MISSED 3PTR by BEJEDI, SARA			
03:17	REBOUND (OFF) by TEAM			
03:17				SUB OUT: EBO, LAUREN
03:17				SUB IN: WESTBELD, MADDY
03:09	TURNOVER (BADPASS) by GORDON, O'MARIAH			000 111. 1720 18225, 111/1881
03:09	TOTAL COLOR (B. 1817) CO.) By CO. (B. 1817) CO.			STEAL by PROSPER, CASSANDRE
02:46				MISSED LAYUP by WATSON, KYLEE
02:44				REBOUND (OFF) by CITRON, SONIA
02:43				MISSED JUMPER by PROSPER, CASSANDRE
02:43				REBOUND (OFF) by WESTBELD, MADDY
02:42	FOUL (PERSONAL) by MYERS, VALENCIA			REBOOND (OFF) by WESTBEED, WADDI
02:42	SUB OUT: MYERS, VALENCIA			
02:42	SUB IN: TIMPSON, MAKAYLA			
02:42	SUB III. TIMIFSUN, MARATEA	67-42	H 25	GOOD! FT by WESTBELD, MADDY
02:42		68-42	H 26	•
02:42	MISSED 3PTR by BEJEDI, SARA	06-42	H 20	GOOD! FT by WESTBELD, MADDY
02:24	SUB OUT: BEJEDI, SARA			
02:21	SUB IN: TURNAGE, BRIANNA			
02:21	SOB IN. TORRINGE, BRIANNA			REBOUND (DEF) by TEAM
02:20				MISSED JUMPER by WESTBELD, MADDY
02:04	REBOUND (DEF) by TIMPSON, MAKAYLA			WIGSED SOWIFER BY WESTBEED, WINDDI
02:01	MISSED LAYUP by GORDON, O'MARIAH			
01:50	REBOUND (OFF) by TIMPSON, MAKAYLA			
01:50	. , ,	68-44	11.24	
	GOOD! LAYUP by TIMPSON, MAKAYLA	00-44	H 24	MICCED 2DTD by DDOCDED, CACCANIDDE
01:27	DEDOLIND (DEE) by MALENTHELA MADIANIA			MISSED 3PTR by PROSPER, CASSANDRE
01:24	REBOUND (DEF) by VALENZUELA, MARIANA	CO 47	11.21	
01:09	GOOD! 3PTR by O'BRIEN, TAYLOR	68-47	H 21	
01:09	ASSIST by TURNAGE, BRIANNA			TIMEOUT 00050
01:06				TIMEOUT 30SEC
01:06				SUB OUT: CITRON, SONIA
01:06				SUB OUT: BRANSFORD, KK
01:06				SUB OUT: WESTBELD, MADDY
01:06				SUB IN: BROWN, JENNA
01:06				SUB IN: MARSHALL, NATALIJA
01:06				SUB IN: CERNUGEL, SARAH
00:47	07544 L 70/0004 MAY/AV			TURNOVER (BADPASS) by BROWN, JENNA
00:47	STEAL by TIMPSON, MAKAYLA			
00:35	MISSED LAYUP by VALENZUELA, MARIANA			
00:31				REBOUND (DEF) by MARSHALL, NATALIJA
00:14	FOUL (PERSONAL) by GORDON, O'MARIAH			
00:14		69-47	H 22	GOOD! FT by BROWN, JENNA
00:14		70-47	H 23	GOOD! FT by BROWN, JENNA
00:06	MISSED 3PTR by GORDON, O'MARIAH			
00:03				REBOUND (DEF) by WATSON, KYLEE

Florida St. 47, Notre Dame 70

Points (This Period)	FSU	UND
In the Paint	6	6
Off Turns	4	4
2nd Chance	2	10
Fast Break	0	0
Bench	5	8
Per Poss	0.933 6/15	1.500 10/14

Official Scoring/Possession Reference Chart Florida St. vs Notre Dame Period 1





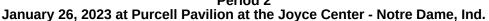
Period 1

Starters:
Florida St.: 00 LATSON,TA'NIYA (G); 1 MASSENGILL,JAZMINE (G); 4 BEJEDI,SARA (G); 21 TIMPSON,MAKAYLA (F); 23 HOWARD,ERIN (F); Notre Dame: 5 MILES,OLIVIA (G); 11 CITRON,SONIA (G); 21 WESTBELD,MADDY (F); 22 WATSON,KYLEE (F); 33 EBO,LAUREN (F);

Time	VISITORS: Florida St.	Score	Margin	HOME: Notre Dame
09:43	GOOD! JUMPER by TIMPSON, MAKAYLA [PNT]	0-2	V 2	
09:13		2-2	Т	GOOD! JUMPER by EBO, LAUREN [PNT]
08:28		3-2	H1	GOOD! FT by CITRON, SONIA
08:28		4-2	H 2	GOOD! FT by CITRON, SONIA
07:46		6-2	H 4	GOOD! JUMPER by BRANSFORD, KK
07:13		7-2	H 5	GOOD! FT by CITRON, SONIA
06:20	GOOD! JUMPER by HOWARD, ERIN [PNT]	7-4	Н3	
05:29	GOOD! LAYUP by LATSON, TA'NIYA	7-6	H 1	
05:04	GOOD! FT by BEJEDI, SARA [FB]	7-7	Т	
04:15	GOOD! 3PTR by O'BRIEN, TAYLOR [FB]	7-10	V 3	
00:58	GOOD! LAYUP by TIMPSON, MAKAYLA	7-12	V 5	

Florida St. 12, Notre Dame 7

Official Scoring/Possession Reference Chart Florida St. vs Notre Dame Period 2





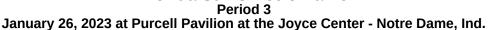
Period 2

Starters:
Florida St.: 00 LATSON,TA'NIYA (G); 1 MASSENGILL,JAZMINE (G); 4 BEJEDI,SARA (G); 21 TIMPSON,MAKAYLA (F); 23 HOWARD,ERIN (F); Notre Dame: 5 MILES,OLIVIA (G); 11 CITRON,SONIA (G); 21 WESTBELD,MADDY (F); 22 WATSON,KYLEE (F); 33 EBO,LAUREN (F);

Time	VISITORS: Florida St.	Score	Margin	HOME: Notre Dame
09:41	GOOD! LAYUP by LATSON, TA'NIYA [FB]	7-14	V 7	
09:17	GOOD! FT by BEJEDI, SARA [FB]	7-15	V 8	
09:17	GOOD! FT by BEJEDI, SARA [FB]	7-16	V 9	
07:50		9-16	V 7	GOOD! LAYUP by WESTBELD, MADDY [FB]
07:07		11-16	V 5	GOOD! JUMPER by BRANSFORD, KK
07:07		12-16	V 4	GOOD! FT by BRANSFORD, KK
06:33	GOOD! LAYUP by LATSON, TA'NIYA [PNT]	12-18	V 6	
06:33	GOOD! FT by LATSON, TA'NIYA	12-19	V 7	
05:22	GOOD! FT by TIMPSON, MAKAYLA	12-20	V 8	
04:08	GOOD! LAYUP by GORDON, O'MARIAH	12-22	V 10	
03:56		14-22	V 8	GOOD! LAYUP by EBO, LAUREN
03:15		16-22	V 6	GOOD! JUMPER by MILES, OLIVIA
02:56		17-22	V 5	GOOD! FT by BRANSFORD, KK [FB]
02:56		18-22	V 4	GOOD! FT by BRANSFORD, KK [FB]
02:21		20-22	V 2	GOOD! LAYUP by BRANSFORD, KK [PNT]
02:00		22-22	Т	GOOD! LAYUP by CITRON, SONIA
01:16	GOOD! FT by MYERS, VALENCIA	22-23	V 1	

Florida St. 23, Notre Dame 22

Official Scoring/Possession Reference Chart Florida St. vs Notre Dame





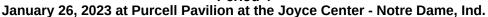
Period 3

Starters:
Florida St.: 00 LATSON,TA'NIYA (G); 1 MASSENGILL,JAZMINE (G); 4 BEJEDI,SARA (G); 21 TIMPSON,MAKAYLA (F); 23 HOWARD,ERIN (F); Notre Dame: 5 MILES,OLIVIA (G); 11 CITRON,SONIA (G); 21 WESTBELD,MADDY (F); 22 WATSON,KYLEE (F); 33 EBO,LAUREN (F);

Time	VISITORS: Florida St.	Score	Margin	HOME: Notre Dame
09:27		24-23	H 1	GOOD! JUMPER by EBO, LAUREN
07:56		26-23	H 3	GOOD! LAYUP by EBO, LAUREN
07:24		29-23	H 6	GOOD! 3PTR by WESTBELD, MADDY
07:01	GOOD! 3PTR by BEJEDI, SARA	29-26	H 3	
06:32		31-26	H 5	GOOD! LAYUP by BRANSFORD, KK
06:13	GOOD! 3PTR by MASSENGILL, JAZMINE	31-29	H 2	
05:46		33-29	H 4	GOOD! LAYUP by CITRON, SONIA [PNT]
05:15	GOOD! JUMPER by TIMPSON, MAKAYLA	33-31	H 2	
04:25		35-31	H 4	GOOD! LAYUP by WATSON, KYLEE [PNT]
03:48		38-31	H 7	GOOD! 3PTR by MILES, OLIVIA
03:17		40-31	H 9	GOOD! LAYUP by WATSON, KYLEE
02:54		42-31	H 11	GOOD! LAYUP by CITRON, SONIA [FB]
02:16		44-31	H 13	GOOD! LAYUP by BRANSFORD, KK
01:51	GOOD! FT by TIMPSON, MAKAYLA	44-32	H 12	
01:51	GOOD! FT by TIMPSON, MAKAYLA	44-33	H 11	
01:26		47-33	H 14	GOOD! 3PTR by CITRON, SONIA
00:44		48-33	H 15	GOOD! FT by CITRON, SONIA
00:44		49-33	H 16	GOOD! FT by CITRON, SONIA

Florida St. 33, Notre Dame 49

Official Scoring/Possession Reference Chart Florida St. vs Notre Dame Period 4





Period 4

Starters:
Florida St.: 00 LATSON,TA'NIYA (G); 1 MASSENGILL,JAZMINE (G); 4 BEJEDI,SARA (G); 21 TIMPSON,MAKAYLA (F); 23 HOWARD,ERIN (F); Notre Dame: 5 MILES,OLIVIA (G); 11 CITRON,SONIA (G); 21 WESTBELD,MADDY (F); 22 WATSON,KYLEE (F); 33 EBO,LAUREN (F);

Time	VISITORS: Florida St.	Score	Margin	HOME: Notre Dame
09:41		52-33	H 19	GOOD! 3PTR by CITRON, SONIA
09:11	GOOD! FT by LATSON, TA'NIYA	52-34	H 18	
09:11	GOOD! FT by LATSON, TA'NIYA	52-35	H 17	
08:39	GOOD! LAYUP by TIMPSON, MAKAYLA	52-37	H 15	
08:27		54-37	H 17	GOOD! LAYUP by CITRON, SONIA [PNT]
07:37		56-37	H 19	GOOD! LAYUP by EBO, LAUREN
07:24	GOOD! 3PTR by HOWARD, ERIN	56-40	H 16	
06:59		57-40	H 17	GOOD! FT by PROSPER, CASSANDRE
06:59		58-40	H 18	GOOD! FT by PROSPER, CASSANDRE
06:37		59-40	H 19	GOOD! FT by PROSPER, CASSANDRE
06:37		60-40	H 20	GOOD! FT by PROSPER, CASSANDRE
05:41		61-40	H 21	GOOD! FT by MILES, OLIVIA
05:41		62-40	H 22	GOOD! FT by MILES, OLIVIA
04:55		64-40	H 24	GOOD! LAYUP by BRANSFORD, KK [PNT]
03:56	GOOD! LAYUP by MYERS, VALENCIA [PNT]	64-42	H 22	
03:36		66-42	H 24	GOOD! JUMPER by EBO, LAUREN [PNT]
02:42		67-42	H 25	GOOD! FT by WESTBELD, MADDY
02:42		68-42	H 26	GOOD! FT by WESTBELD, MADDY
01:50	GOOD! LAYUP by TIMPSON, MAKAYLA	68-44	H 24	
01:09	GOOD! 3PTR by O'BRIEN, TAYLOR	68-47	H 21	
00:14		69-47	H 22	GOOD! FT by BROWN, JENNA
00:14		70-47	H 23	GOOD! FT by BROWN, JENNA

Florida St. 47, Notre Dame 70

Official Substitutions Log Florida St. vs Notre Dame Period 1 January 26, 2023 at Purcell Pavilion at the Joyce Center - Notre Dame, Ind.



VISITORS: Florida St.	Time	Score	HOME: Notre Dame
00 LATSON,TA'NIYA			5 MILES,OLIVIA
1 MASSENGILL, JAZMINE			11 CITRON,SONIA
4 BEJEDI,SARA			21 WESTBELD,MADDY
21 TIMPSON,MAKAYLA			22 WATSON,KYLEE
23 HOWARD,ERIN			33 EBO,LAUREN
	08:16	2-4	SUB OUT: WATSON,KYLEE
	08:16		SUB IN: BRANSFORD,KK
	06:02	4-7	SUB OUT: EBO,LAUREN
	06:02		SUB IN: WATSON,KYLEE
SUB OUT: 1 MASSENGILL, JAZMINE	06:02		
SUB OUT: 21 TIMPSON,MAKAYLA	06:02		
SUB IN: 11 O'BRIEN,TAYLOR	06:02		
SUB IN: 32 MYERS, VALENCIA	06:02		
SUB OUT: 23 HOWARD,ERIN	05:04	6-7	
SUB IN: 5 VALENZUELA, MARIANA	05:04		
	05:04		SUB OUT: BRANSFORD,KK
	05:04		SUB IN: PROSPER,CASSANDRE
	04:37	7-7	SUB OUT: WESTBELD,MADDY
	04:37		SUB IN: EBO,LAUREN
SUB OUT: 00 LATSON,TA'NIYA	04:37		
SUB IN: 3 GORDON,O'MARIAH	04:37		
	03:37	10-7	SUB OUT: CITRON,SONIA
	03:37		SUB OUT: WATSON,KYLEE
	03:37		SUB IN: BRANSFORD,KK
	03:37		SUB IN: WESTBELD, MADDY
SUB OUT: 32 MYERS, VALENCIA	03:37		
SUB IN: 21 TIMPSON,MAKAYLA	03:37		
SUB OUT: 4 BEJEDI,SARA	02:45	10-7	
SUB IN: 00 LATSON,TA'NIYA	02:45		
	02:08	10-7	SUB OUT: MILES,OLIVIA
	02:08		SUB IN: BROWN, JENNA
	02:08		SUB OUT: PROSPER,CASSANDRE
	02:08		SUB IN: CITRON,SONIA

Florida St. 12, Notre Dame 7

Official Substitutions Log Florida St. vs Notre Dame Period 2 January 26, 2023 at Purcell Pavilion at the Joyce Center - Notre Dame, Ind.



VISITORS: Florida St.	Time	Score	HOME: Notre Dame
00 LATSON,TA'NIYA			5 MILES,OLIVIA
1 MASSENGILL, JAZMINE			11 CITRON,SONIA
4 BEJEDI,SARA			21 WESTBELD,MADDY
21 TIMPSON,MAKAYLA			22 WATSON,KYLEE
23 HOWARD,ERIN			33 EBO,LAUREN
	10:00	-	SUB OUT: BROWN, JENNA
	10:00		SUB IN: MILES,OLIVIA
SUB OUT: 3 GORDON,O'MARIAH	10:00		
SUB OUT: 5 VALENZUELA,MARIANA	10:00		
SUB OUT: 11 O'BRIEN,TAYLOR	10:00		
SUB IN: 2 TURNAGE,BRIANNA	10:00		
SUB IN: 4 BEJEDI,SARA	10:00		
SUB IN: 23 HOWARD,ERIN	10:00		
SUB OUT: 00 LATSON, TA'NIYA	08:25	16-7	
SUB OUT: 21 TIMPSON,MAKAYLA	08:25		
SUB IN: 1 MASSENGILL, JAZMINE	08:25		
SUB IN: 32 MYERS, VALENCIA	08:25		
	08:07	16-7	SUB OUT: MILES, OLIVIA
	08:07		SUB IN: BROWN, JENNA
	07:07	16-11	SUB OUT: EBO,LAUREN
	07:07	1011	SUB IN: WATSON,KYLEE
SUB OUT: 2 TURNAGE.BRIANNA	07:07		COD III. WITCOIN,INTELL
SUB IN: 00 LATSON,TA'NIYA	07:07		
30B IN. 00 LATSON, TANITA	07:07		SUB OUT: BRANSFORD,KK
	07:07		SUB IN: PROSPER,CASSANDRE
SUB OUT: 4 BEJEDI,SARA	06:33	18-12	30B IN. FROSFER,CASSANDINE
SUB IN: 3 GORDON,O'MARIAH	06:33	10-12	
SUB OUT: 32 MYERS, VALENCIA	06:02	19-12	
·		19-12	
SUB IN: 21 TIMPSON,MAKAYLA	06:02	10.10	CLID OUT: WATCON KWI FF
	05:39	19-12	SUB OUT: WATSON,KYLEE
CUR OUT OF LIGHARD EDIN	05:39	10.10	SUB IN: EBO,LAUREN
SUB OUT: 23 HOWARD,ERIN	05:22	19-12	
SUB IN: 5 VALENZUELA,MARIANA	05:22		
	04:07	22-12	SUB OUT: BROWN, JENNA
	04:07		SUB OUT: PROSPER,CASSANDRE
	04:07		SUB OUT: WESTBELD,MADDY
	04:07		SUB IN: MILES,OLIVIA
	04:07		SUB IN: BRANSFORD,KK
	04:07		SUB IN: WATSON,KYLEE
SUB OUT: 1 MASSENGILL, JAZMINE	04:07		
SUB OUT: 3 GORDON,O'MARIAH	04:07		
SUB OUT: 21 TIMPSON,MAKAYLA	04:07		
SUB IN: 4 BEJEDI,SARA	04:07		
SUB IN: 11 O'BRIEN,TAYLOR	04:07		
SUB IN: 32 MYERS, VALENCIA	04:07		
	02:00	22-22	SUB OUT: EBO,LAUREN
	02:00		SUB IN: WESTBELD, MADDY
SUB OUT: 4 BEJEDI,SARA	02:00		
SUB OUT: 5 VALENZUELA,MARIANA	02:00		
SUB OUT: 11 O'BRIEN,TAYLOR	02:00		
SUB IN: 1 MASSENGILL, JAZMINE	02:00		
SUB IN: 3 GORDON,O'MARIAH	02:00		
SUB IN: 23 HOWARD,ERIN	02:00		

Florida St. 23, Notre Dame 22

Official Substitutions Log Florida St. vs Notre Dame Period 3 January 26, 2023 at Purcell Pavilion at the Joyce Center - Notre Dame, Ind.



VISITORS: Florida St.	Time	Score	HOME: Notre Dame
00 LATSON,TA'NIYA			5 MILES,OLIVIA
1 MASSENGILL, JAZMINE			11 CITRON,SONIA
4 BEJEDI,SARA			21 WESTBELD,MADDY
21 TIMPSON,MAKAYLA			22 WATSON,KYLEE
23 HOWARD,ERIN			33 EBO,LAUREN
	10:00	-	SUB OUT: BRANSFORD,KK
	10:00		SUB IN: EBO,LAUREN
SUB OUT: 3 GORDON,O'MARIAH	10:00		
SUB OUT: 32 MYERS, VALENCIA	10:00		
SUB IN: 4 BEJEDI,SARA	10:00		
SUB IN: 21 TIMPSON,MAKAYLA	10:00		
	08:11	23-24	SUB OUT: WATSON,KYLEE
	08:11		SUB IN: BRANSFORD,KK
	06:39	26-29	SUB OUT: EBO,LAUREN
	06:39		SUB IN: WATSON,KYLEE
SUB OUT: 4 BEJEDI,SARA	06:39		
SUB OUT: 23 HOWARD,ERIN	06:39		
SUB IN: 3 GORDON,O'MARIAH	06:39		
SUB IN: 5 VALENZUELA,MARIANA	06:39		
SUB OUT: 21 TIMPSON,MAKAYLA	04:57	31-33	
SUB IN: 32 MYERS, VALENCIA	04:57		
SUB OUT: 3 GORDON,O'MARIAH	04:10	31-35	
SUB IN: 4 BEJEDI,SARA	04:10		
SUB OUT: 1 MASSENGILL, JAZMINE	03:34	31-38	
SUB IN: 11 O'BRIEN,TAYLOR	03:34		
SUB OUT: 00 LATSON,TA'NIYA	02:53	31-42	
SUB OUT: 32 MYERS, VALENCIA	02:53		
SUB IN: 3 GORDON,O'MARIAH	02:53		
SUB IN: 21 TIMPSON,MAKAYLA	02:53		
SUB OUT: 3 GORDON,O'MARIAH	02:16	31-44	
SUB IN: 1 MASSENGILL, JAZMINE	02:16		
·	00:44	33-47	SUB OUT: BRANSFORD,KK
	00:44		SUB IN: PROSPER,CASSANDRE
SUB OUT: 5 VALENZUELA,MARIANA	00:44		
SUB OUT: 21 TIMPSON,MAKAYLA	00:44		
SUB IN: 23 HOWARD,ERIN	00:44		
SUB IN: 32 MYERS, VALENCIA	00:44		
SUB OUT: 32 MYERS, VALENCIA	00:25	33-49	
SUB IN: 21 TIMPSON,MAKAYLA	00:25		

Florida St. 33, Notre Dame 49

Official Substitutions Log Florida St. vs Notre Dame Period 4 January 26, 2023 at Purcell Pavilion at the Joyce Center - Notre Dame, Ind.



VISITORS: Florida St.	Time	Score	HOME: Notre Dame
00 LATSON,TA'NIYA			5 MILES,OLIVIA
1 MASSENGILL, JAZMINE			11 CITRON,SONIA
4 BEJEDI,SARA			21 WESTBELD,MADDY
21 TIMPSON,MAKAYLA			22 WATSON,KYLEE
23 HOWARD,ERIN			33 EBO,LAUREN
SUB OUT: 11 O'BRIEN,TAYLOR	10:00	-	
SUB IN: 00 LATSON,TA'NIYA	10:00		
SUB OUT: 1 MASSENGILL, JAZMINE	09:44	-	
SUB IN: 2 TURNAGE,BRIANNA	09:44		
	08:52	35-52	SUB OUT: WATSON,KYLEE
	08:52		SUB IN: EBO,LAUREN
	06:59	40-56	SUB OUT: CITRON,SONIA
	06:59		SUB IN: BRANSFORD,KK
	06:37	40-58	SUB OUT: WESTBELD,MADDY
	06:37		SUB IN: WATSON,KYLEE
SUB OUT: 4 BEJEDI,SARA	05:41	40-60	
SUB OUT: 21 TIMPSON,MAKAYLA	05:41		
SUB IN: 3 GORDON,O'MARIAH	05:41		
SUB IN: 32 MYERS,VALENCIA	05:41		
	04:14	40-64	SUB OUT: MILES,OLIVIA
	04:14		SUB IN: CITRON,SONIA
SUB OUT: 00 LATSON,TA'NIYA	04:14		
SUB OUT: 2 TURNAGE,BRIANNA	04:14		
SUB OUT: 23 HOWARD,ERIN	04:14		
SUB IN: 4 BEJEDI,SARA	04:14		
SUB IN: 5 VALENZUELA,MARIANA	04:14		
SUB IN: 11 O'BRIEN,TAYLOR	04:14		
	03:17	42-66	SUB OUT: EBO,LAUREN
	03:17		SUB IN: WESTBELD,MADDY
SUB OUT: 32 MYERS, VALENCIA	02:42	42-66	
SUB IN: 21 TIMPSON,MAKAYLA	02:42		
SUB OUT: 4 BEJEDI,SARA	02:21	42-68	
SUB IN: 2 TURNAGE,BRIANNA	02:21		
	01:06	47-68	SUB OUT: CITRON,SONIA
	01:06		SUB OUT: BRANSFORD,KK
	01:06		SUB OUT: WESTBELD,MADDY
	01:06		SUB IN: BROWN,JENNA
	01:06		SUB IN: MARSHALL,NATALIJA
	01:06		SUB IN: CERNUGEL,SARAH

Florida St. 47, Notre Dame 70