FSU FOOTBALL - FINAL SCORE



October 30, 2021 • Clemson, South Carolina

FINAL STATISTICS



SCORE BY QUARTERS

Team	1st	2nd	3rd	4th	Total
Florida St.	6	7	0	7	20
Clemson	3	14	0	13	30

SCORING SUMMARY

Qtr	Time	Scoring Play	V-H
1st	05:32	CLE - #29 B.Potter 47 yd FG, 10-46, 03:32	0-3
1st	00:19	FSU - #0 J.Corbin 1 yd pass from #13 J.Travis (#88 R.Fitzgerald kick blocked), 10-75, 05:13	6-3
2nd	08:28	CLE - #84 D.Allen 11 yd pass from #5 D.Uiagalelei (#29 B.Potter kick), 4-77, 01:44	6-10
2nd	08:14	FSU - #9 L.Toafili 75 yd pass from #13 J.Travis (#88 R.Fitzgerald kick), 1-75, 00:14	13-10
2nd	03:41	CLE - #1 W.Shipley 2 yd rush (#29 B.Potter kick), 10-83, 04:28	13-17
4th	07:39	FSU - #11 J.Johnson 6 yd fumble return (#88 R.Fitzgerald kick), 01:23	20-17
4th	02:53	CLE - #1 W.Shipley 21 yd rush (#29 B.Potter kick), 3-58, 00:55	20-24
4th	00:00	CLE - #0 B.Carter 3 yd fumble return, 00:23	20-30

TIME DETAILS

Kickoff time: 03:35 PM End of Game: 07:29 PM Total elapsed: 03:54

OFFICIALS

Referee: Timothy Hedgepeth Umpire: Danny Worrell Linesman: Troy Gray Line judge: Deon Lawrence Back judge: Gary Dancewicz Field judge: Ryan Flynn Side judge: Ryan Flynn Side judge: Tee Jones Replay Official: Jack Cramer

WEATHER

Weather: Cloudy 63 F Wind: West 12 mph





FULL GAME	FSU	CLE
FIRST DOWNS	12	22
Rushing	3	9
Passing	9	10
Penalty	0	3
NET YARDS RUSHING	65	188
Rushing Attempts	34	43
Average Per Rush	1.9	4.4
Rushing Touchdowns	0	2
Yards Gained Rushing	108	223
Yards Lost Rushing	43	35
NET YARDS PASSING	176	189
Completions-Attempts-Int	14-22-0	19-31-1
Average Per Attempt	8.0	6.1
Average Per Completion	12.6	9.9
Passing Touchdowns	2	1
TOTAL OFFENSE YARDS	241	377
Total offense plays	56	74
Average Gain Per Play	4.3	5.1
Fumbles: Number-Lost	3-2	2-2
Penalties: Number-Yards	9-85	6-25
PUNTS-YARDS	8-340	4-206
Average Yards Per Punt	42.5	51.5
Net Yards Per Punt	40.4	48.8
Inside 20	3	4
50+ Yards	1	2
Touchbacks	0	0
Fair catch	5	0
KICKOFF-YARDS	4-261	5-325
Average Yards Per Kickoff	65.2	65.0
Net Yards Per Kickoff	40	39.8
Touchbacks	1	4
Fair Catch Yards	0	0
Punt returns: Number-Yards-TD	1-11-0	1-17-0
Average Per Return	11.0	17.0
Kickoff returns: Number-Yds-TD	1-26-0	2-42-0
Average Per Return	26.0	21.0
Interceptions: Number-Yds-TD	12-0	0-0-0
Fumble Returns: Number-Yds-TD	1-6-1	1-3-1
Miscellaneous Yards	0	0
Possession Time	28:55	31:05
1st Quarter	09:19	05:41
2nd Quarter	05:11	09:49
3rd Quarter	08:41	06:19
4th Quarter	05:44	09:16
Third-Down Conversions	4-13	4-14
Fourth-Down Conversions	0-1	0-0
Red-Zone Scores-Chances	1-1	2-4
Touchdowns	1-1	2-4
Field goals	0-1	0-4
Sacks By: Number-Yards	3-22	5-36
PAT Kicks	2-3	3-36
Field Goals	0-0	3-3





FULL GAME

FLORIDA ST.

RUSHING			No.	Ga	ain	Loss	Net	TD	Lç	J	Avg
Jashaun Corbin			9	c.)	36	5	31	0	24	1	3.4
Treshaun Ward			5	2	21	0	21	0	1.	1	4.2
Lawrance Toafili			4	1	17	0	17	0	8		4.2
Maurice Smith			0		0	0	0	0	0 0		0.0
Jordan Travis			16	З	34	38	-4	0	12	2	-0.2
	Tota	ls:	34	1	08	43	65	0	24	1	1.9
PASSING			C	-A-	1	Yds	TD	Lo	ng	S	ack
Jordan Travis			14	-22	-0	176	2	7	75		5
	Tot	als:	14	-22	-0	176	2	7	75		5
RECEIVING			TA	R	No.	Yard	s Y/	AC	TD	L	ong
Keyshawn Helton			5		3	45	(6	0		24
Jordan Wilson			3		3	36	9	Э	0		24
Darion Williamson			2		2	22	4	4	0		15
Ontaria Wilson			3		2	14		1	0		15
Lawrance Toafili			1		1	75	6	1	1		75
Malik McClain			2		1	15	(C	0		15
Kentron Poitier			1		1	5	(C	0		5
Jashaun Corbin			1		1	1	;	3	1		1
Jordan Travis			0		0	-14	(C	0		0
Andrew Parchment			1		0	-23	(C	0		0
	Tot	als:	19		14	176	8	4	2		75
PUNTING			No.		Yds	Avg	Lo	ng	In20)	тв
Alex Mastromanno			8		340	42.5	5	2	3		0
	Tot	als:	8		340	42.5	5	2	3		0
RETURNS	RETURNS P		nt			Kickof	f		Inter	ce	pt
	No	Yds	s L <u></u>	g	No	Yds	Lg	No	Yd	ls	Lg
Treshaun Ward	1	11	1	1	1	26	26	0)	0
Omarion Cooper	0	0	0)	0	0	0	1		2	0
Totals:	1	11	1	1	1	26	26	1	-2	2	0
FIELD GOALS			Q	tr	Т	ime	Di	st	R	esi	ult

CLEMSON

RUSHING	No.	Gain	Loss	Net	TD	Lg	Avg
Will Shipley	25	128	0	128	2	22	5.1
Phil Mafah	9	80	11	69	0	63	7.7
DJ Uiagalelei	9	15	24	-9	0	5	-1.0
Totals:	43	223	35	188	2	63	4.4

PASSING	C-A	\-I	Yds	TD	Long	Sack
DJ Uiagalelei	19-3	1-1	189	1	29	3
Totals	s: 19-3	1-1	189	1	29	3
RECEIVING	TAR	No.	Yard	s YA	С Т) Long
Justyn Ross	7	5	75	4	3 0	25
Will Shipley	6	4	24	3	2 0	14
Joseph Ngata	4	3	52	1	4 0	29
Davis Allen	2	2	14	7	7 1	11
E.J. Williams	3	2	8	5	5 0	10
Jake Briningstool	1	1	11	(0 0	11
Beaux Collins	1	1	9	4	F 0	9
Phil Mafah	2	1	-4	1	0	0
Ajou Ajou	1	0	0	() 0	0
Totals	s: 27	19	189	10)6 1	29

PUNTING			No.	Yds	Avg	Lo	ng	In20	ТВ	
Will Spiers			4	206	51.5	5	6	4	0	
	Tot	als:	4	206	51.5	5	6	4	0	
RETURNS		Pun	t	ŀ	Kicko f	f	Intercep			
	No	Yds	Lg	No	Yds	Lg	No	Yds	s Lg	
Will Brown	1	17	17	0	0	0	0	0	0	
Will Shipley	0	0	0	2	42	26	0	0	0	
Totals:	1	17	17	2	42	26	0	0	0	
FIELD GOALS	-	_	Qtr	Ti	me	Dist		Res	ult	
B.T. Potter			1st	05	:32	47		GO	OD	
B.T. Potter			2nd	12	:12	49		MISS	SED	
B.T. Potter			3rd	10	:57	37		MISS	SED	
B.T. Potter			4th	11	:00	30		MISS	SED	
KICKOFFS			No.	Ya	rds	Avg	l	тв	OB	
B.T. Potter			5	32	25	65.0)	4	0	
ALL-PURPOSE			Rush	Rc	v KF	R P	R	IR	Total	
Will Shipley			128	24	42	2 0)	0	194	
Justyn Ross			0	75	0	C)	0	75	
Phil Mafah			69	-4	0	C)	0	65	
Joseph Ngata			0	52	0	C)	0	52	

KICKOFFS	No.	Yard	s	Avg	тв	OB
Parker Grothaus	4	261		65.2	1	1
ALL-PURPOSE	Rush	Rcv	KR	PR	IR	Total
Lawrance Toafili	17	75	0	0	0	92
Treshaun Ward	21	0	26	11	0	58
Keyshawn Helton	0	45	0	0	0	45
Jordan Wilson	0	36	0	0	0	36

FUMBLES

Florida St. - Lawrance Toafili 1-1, Treshaun Ward 1-1, Jordan Travis 1-0 Clemson - E.J. Williams 1-1, DJ Uiagalelei 1-1





FULL GAME FLORIDA ST.

#	Name		Solo	Ast	Total	Sacks-Yds	TFL-Yds	FF	FR-Yds	Int-Yds	BrUp	Blks	QBH
46	DJ Lundy		8	3	11	0.0-0	0.5-1	0	0-0	0-0	0	0	0
27	Akeem Dent		5	4	9	0.0-0	0.0-0	0	0-0	0-0	1	0	1
4	Keir Thomas		4	2	6	1.5-6	2.5-10	0	0-0	0-0	0	0	2
20	Kalen DeLoach		4	2	6	0.0-0	0.0-0	0	0-0	0-0	0	0	1
10	Jammie Robinson		2	4	6	0.0-0	1.0-2	1	0-0	0-0	0	0	0
3	Jarvis Brownlee		3	2	5	0.0-0	0.0-0	0	0-0	0-0	0	0	0
11	Jermaine Johnson		4	0	4	1.0-12	2.0-13	1	1-6	0-0	0	0	0
91	Robert Cooper		3	1	4	0.0-0	0.0-0	0	0-0	0-0	0	0	0
0	Fabien Lovett		3	0	3	0.0-0	1.0-2	0	0-0	0-0	0	0	0
26	Kevin Knowles II		2	1	3	0.0-0	0.5-0	0	0-0	0-0	0	0	0
99	Malcolm Ray		2	1	3	0.5-4	1.5-10	0	0-0	0-0	0	0	1
55	Derrick McLendon II		1	2	3	0.0-0	0.0-0	0	0-0	0-0	0	0	0
7	Jarrian Jones		2	0	2	0.0-0	0.0-0	0	0-0	0-0	0	0	0
33	Amari Gainer		1	1	2	0.0-0	1.0-4	0	1-0	0-0	1	0	0
19	Wyatt Rector		1	0	1	0.0-0	0.0-0	0	0-0	0-0	0	0	0
30	Quashon Fuller		1	0	1	0.0-0	1.0-3	0	0-0	0-0	0	0	0
18	Travis Jay		0	1	1	0.0-0	0.0-0	0	0-0	0-0	0	0	0
22	Ja'Khi Douglas		0	1	1	0.0-0	0.0-0	0	0-0	0-0	0	0	0
41	Joe Lang		0	1	1	0.0-0	0.0-0	0	0-0	0-0	0	0	0
37	Omarion Cooper		0	0	0	0.0-0	0.0-0	0	0-0	12	0	0	0
	1	otals	46	26	72	3.0-22	11.0-45	2	2-6	12	2	0	5

CLEMSON

# Name		Solo	Ast	Total	Sacks-Yds	TFL-Yds	FF	FR-Yds	Int-Yds	BrUp	Blks	QBH
22 Trenton Simpson		4	2	6	0.5-1	2.5-4	0	0-0	0-0	0	0	0
98 Myles Murphy		4	1	5	2.0-8	3.0-11	0	0-0	0-0	0	1	0
25 Jalyn Phillips		3	2	5	0.0-0	0.0-0	0	0-0	0-0	0	0	1
47 James Skalski		3	2	5	0.0-0	0.0-0	0	0-0	0-0	0	0	0
3 Xavier Thomas		4	0	4	0.0-0	0.0-0	1	0-0	0-0	0	0	0
10 Baylon Spector		2	2	4	0.5-4	0.5-4	0	0-0	0-0	0	0	0
13 Tyler Davis		1	3	4	0.5-9	0.5-9	0	0-0	0-0	0	0	2
5 K.J. Henry		2	1	3	0.5-0	0.5-0	0	0-0	0-0	0	0	0
33 Ruke Orhorhoro		1	2	3	0.5-10	1.5-12	0	0-0	0-0	0	0	0
24 Nolan Turner		2	0	2	0.0-0	0.0-0	0	0-0	0-0	0	0	1
12 Tyler Venables		1	1	2	0.0-0	0.0-0	0	0-0	0-0	0	0	0
1 Andrew Mukuba		1	1	2	0.0-0	0.0-0	0	1-0	0-0	1	0	0
7 Justin Mascoll		1	0	1	0.0-0	0.0-0	0	0-0	0-0	0	0	0
16 Ray Thornton III		1	0	1	0.0-0	0.0-0	0	0-0	0-0	0	0	0
10 Joseph Ngata		1	0	1	0.0-0	0.0-0	0	0-0	0-0	0	0	0
20 Nate Wiggins		1	0	1	0.0-0	0.0-0	0	0-0	0-0	0	0	0
31 Mario Goodrich		1	0	1	0.0-0	0.0-0	0	0-0	0-0	1	0	0
23 Andrew Booth Jr.		0	1	1	0.0-0	0.0-0	0	0-0	0-0	0	0	0
32 Etinosa Reuben		0	1	1	0.5-4	0.5-4	0	0-0	0-0	0	0	0
0 Barrett Carter		0	1	1	0.0-0	0.0-0	0	1-3	0-0	0	0	1
	Totals	33	20	53	5.0-36	9.0-44	1	2-3	0-0	2	1	5





FLORIDA ST.

			Driv	e Started			Drive En	ded	Consu	umed
Team	Qtr	Spot	Time	Obt	ained	Spot	Time	How lost	PI - Yds	TOP
FSU	1st	FSU08	13:10	F	unt	FSU28	09:04	Punt	6 - 20	04:06
FSU		FSU25	05:32	Kickoff		CLE00	00:19	*TOUCHDOWN	10 - 75	05:13
FSU	2nd	FSU32	12:12	FieldGo	alMissed	FSU35	10:12	Punt	3 - 3	02:00
FSU		FSU25	08:28	Ki	ckoff	CLE00	08:14	*TOUCHDOWN	1 - 75	00:14
FSU		FSU25	03:41	Ki	ckoff	FSU27	01:29	Punt	3 - 2	02:12
FSU		FSU18	00:45	F	unt	FSU10	00:00	End of half	18	00:45
FSU	3rd	FSU25	15:00	Ki	ckoff	FSU49	12:47	Downs	5 - 24	02:13
FSU		FSU20	10:57	FieldGo	alMissed	FSU45	07:00	Punt	8 - 25	03:57
FSU		CLE42	06:03	Inter	ception	CLE42	03:32	Punt	3 - 0	02:31
FSU	4th	FSU41	13:52	Fu	mble	FSU46	13:44	Fumble	1 - 5	00:08
FSU		FSU20	11:00	FieldGo	alMissed	FSU44	09:02	Punt	4 - 24	01:58
FSU		FSU19	05:36	F	unt	FSU20	03:48	Punt	3 - 1	01:48
FSU		FSU26	02:47	Ki	ckoff	FSU17	01:26	Punt	59	01:21
FSU		FSU09	00:23	F	Punt	FSU03	00:00	Fumble	36	00:23
Florida S	t.			Q1	Q2	Q3	Q4	H1	H2	Total
Time of po	ossession			09:19	05:11	08:41	05:44	14:30	14:25	28:55
3rd down o	down conversions 3-4 0-2		1-4	0-3	3-6	1-7	4-13			
Average fi	ield positio	n		FSU17	FSU25	FSU34	FSU23	FSU22	FSU27	FSU25
4th down of	own conversions 0-0 0-0		0-0	0-1	0-0	0-0	0-1	0-1		

CLEMSON

			Drive Sta	arted	1		Dri	ve Ended		Consu	ımed
Team	Qtr	Spot	Time	Obtained	•	Spot	Time		How lost	PI - Yds	TOP
CLE	1st	CLE35	15:00	Kickoff		CLE43	13:10		Punt	3 - 8	01:50
CLE		CLE24	09:04	Punt		FSU30	05:32		FIELD GOAL	10 - 46	03:32
CLE		CLE25	00:19	Kickoff		FSU31	12:12		Missed FG	10 - 44	03:07
CLE	2nd	CLE23	10:12	Punt		FSU00	08:28	*	TOUCHDOWN	4 - 77	01:44
CLE		CLE17	08:09	Kickoff		FSU00	03:41	*	TOUCHDOWN	10 - 83	04:28
CLE		CLE49	01:29	Punt		CLE39	00:45		Punt	310	00:44
CLE	3rd	FSU49	12:47	Downs		FSU20	10:57		Missed FG	5 - 29	01:50
CLE		CLE16	07:00	Punt		CLE13	06:03		Interception	33	00:57
CLE		CLE04	03:32	Punt		FSU41	13:52		Fumble	10 - 55	04:40
CLE	4th	FSU46	13:44	Fumble		FSU13	11:00		Missed FG	8 - 33	02:44
CLE		CLE14	09:02	Punt		CLE06	07:39		Fumble	38	01:23
CLE		CLE38	07:33	Kickoff		CLE34	05:36		Punt	34	01:57
CLE		CLE42	03:48	Punt		FSU00	02:53	*	TOUCHDOWN	3 - 58	00:55
CLE		CLE31	01:26	Punt		CLE35	00:23		Punt	3 - 4	01:03
Clemson				Q1	Q2		Q3	Q4	H1	H2	Total
Time of pos	ssession			05:41	09:49		06:19	09:16	15:30	15:35	31:05
3rd down c	onversions			0-3	2-3		2-4	0-4	2-6	2-8	4-14
Average fie	eld position			CLE28	CLE30	(CLE24	CLE36	CLE29	CLE31	CLE30
4th down c	onversions			0-0	0-0		0-0	0-0	0-0	0-0	0-0





	I		Drive	Started	1	Drive	Ended	Consu	med
Team	Qtr	Spot	Time	Obtained	Spot	Time	How lost	PI - Yds	TOP
CLE	1st	CLE35	15:00	Kickoff	CLE43	13:10	Punt	3 - 8	01:50
FSU		FSU08	13:10	Punt	FSU28	09:04	Punt	6 - 20	04:06
CLE		CLE24	09:04	Punt	FSU30	05:32	*FIELD GOAL	10 - 46	03:32
FSU		FSU25	05:32	Kickoff	CLE00	00:19	*TOUCHDOWN	10 - 75	05:13
CLE		CLE25	00:19	Kickoff	FSU31	12:12	Missed FG	10 - 44	03:07
FSU	2nd	FSU32	12:12	FieldGoalMissed	FSU35	10:12	Punt	3 - 3	02:00
CLE		CLE23	10:12	Punt	FSU00	08:28	*TOUCHDOWN	4 - 77	01:44
FSU		FSU25	08:28	Kickoff	CLE00	08:14	*TOUCHDOWN	1 - 75	00:14
CLE		CLE17	08:09	Kickoff	FSU00	03:41	*TOUCHDOWN	10 - 83	04:28
FSU		FSU25	03:41	Kickoff	FSU27	01:29	Punt	3 - 2	02:12
CLE		CLE49	01:29	Punt	CLE39	00:45	Punt	310	00:44
FSU		FSU18	00:45	Punt	FSU10	00:00	End of half	18	00:45
FSU	3rd	FSU25	15:00	Kickoff	FSU49	12:47	Downs	5 - 24	02:13
CLE		FSU49	12:47	Downs	FSU20	10:57	Missed FG	5 - 29	01:50
FSU		FSU20	10:57	FieldGoalMissed	FSU45	07:00	Punt	8 - 25	03:57
CLE		CLE16	07:00	Punt	CLE13	06:03	Interception	33	00:57
FSU		CLE42	06:03	Interception	CLE42	03:32	Punt	3 - 0	02:31
CLE		CLE04	03:32	Punt	FSU41	13:52	Fumble	10 - 55	04:40
FSU	4th	FSU41	13:52	Fumble	FSU46	13:44	Fumble	1 - 5	80:00
CLE		FSU46	13:44	Fumble	FSU13	11:00	Missed FG	8 - 33	02:44
FSU		FSU20	11:00	FieldGoalMissed	FSU44	09:02	Punt	4 - 24	01:58
CLE		CLE14	09:02	Punt	CLE06	07:39	Fumble	38	01:23
CLE		CLE38	07:33	Kickoff	CLE34	05:36	Punt	34	01:57
FSU		FSU19	05:36	Punt	FSU20	03:48	Punt	3 - 1	01:48
CLE		CLE42	03:48	Punt	FSU00	02:53	*TOUCHDOWN	3 - 58	00:55
FSU		FSU26	02:47	Kickoff	FSU17	01:26	Punt	59	01:21
CLE		CLE31	01:26	Punt	CLE35	00:23	Punt	3 - 4	01:03
FSU		FSU09	00:23	Punt	FSU03	00:00	Fumble	36	00:23





FLORIDA ST.

Pos	##	OFFENSE	Pos	##	OFFENSE
RB	0	Corbin, Jashaun	RB	1	Shipley, Will
TE	4	Wilson, Jordan	QB	5	Uiagalelei, DJ
WR	11	McClain, Malik	WR	8	Ross, Justyn
QB	13	Travis, Jordan	WR	10	Ngata, Joseph
OL	52	Scott, Jr., Robert	OL	54	Trotter, Mason
OL	53	Smith, Maurice	OG	56	Putnam, Will
OL	58	Love-Taylor, Devontay	OL	64	Parks, Walker
OL	75	Gibbons, Dillan	OT	71	McFadden, Jordan
OL	76	Washington, Darius	OL	74	Tate, Marcus
WR	80	Wilson, Ontaria	TE	84	Allen, Davis
TE	87	McDonald, Camren	TE	87	Ennis, Sage
Pos	##	DEFENSE	Pos	##	DEFENSE
FUS	##	DEFENSE	FUS	##	DEFENJE
TV	0	Lovett Echion	DE	E	Honny K I
TK	0	Lovett, Fabien	DE	5	Henry, K.J.
DB	3	Brownlee, Jarvis	DE	7	Mascoll, Justin
DB DE	3 4	Brownlee, Jarvis Thomas, Keir	DE LB	7 10	Mascoll, Justin Spector, Baylon
DB DE DB	3 4 7	Brownlee, Jarvis	DE LB S	7 10 12	Mascoll, Justin
DB DE	3 4	Brownlee, Jarvis Thomas, Keir	DE LB	7 10	Mascoll, Justin Spector, Baylon
DB DE DB	3 4 7	Brownlee, Jarvis Thomas, Keir Jones, Jarrian	DE LB S	7 10 12	Mascoll, Justin Spector, Baylon Venables, Tyler
DB DE DB DB	3 4 7 10	Brownlee, Jarvis Thomas, Keir Jones, Jarrian Robinson, Jammie	DE LB S TK	7 10 12 13	Mascoll, Justin Spector, Baylon Venables, Tyler Davis, Tyler
DB DE DB DB DE	3 4 7 10 11	Brownlee, Jarvis Thomas, Keir Jones, Jarrian Robinson, Jammie Johnson, Jermaine	DE LB S TK LB	7 10 12 13 22	Mascoll, Justin Spector, Baylon Venables, Tyler Davis, Tyler Simpson, Trenton
DB DE DB DB DE LB	3 4 7 10 11 20	Brownlee, Jarvis Thomas, Keir Jones, Jarrian Robinson, Jammie Johnson, Jermaine DeLoach, Kalen	DE LB S TK LB CB	7 10 12 13 22 23	Mascoll, Justin Spector, Baylon Venables, Tyler Davis, Tyler Simpson, Trenton Booth Jr., Andrew
DB DE DB DB LB DB	3 4 7 10 11 20 27	Brownlee, Jarvis Thomas, Keir Jones, Jarrian Robinson, Jammie Johnson, Jermaine DeLoach, Kalen Dent, Akeem	DE LB S TK LB CB S	7 10 12 13 22 23 24	Mascoll, Justin Spector, Baylon Venables, Tyler Davis, Tyler Simpson, Trenton Booth Jr., Andrew Turner, Nolan

CLEMSON

Florida St.

5-Gant, Brendan, 6-Helton, Keyshawn, 7-Parchment, Andrew, 8-Ward, Treshaun, 9-Toafili, Lawrance, 14-Cushnie, Marcus, 15-McClellion, Jarques, 18-Jay, Travis, 19-Rector, Wyatt, 21-Williamson, Darion, 21-Mastromanno, Alex, 22-Douglas, Ja'Khi, 26-Knowles II, Kevin, 28-Brooks, Decalon, 30-Fuller, Quashon, 32-Dix, Jr., Stephen, 36-Blake, Caleb, 37-Grothaus, Parker, 37-Cooper, Omarion, 41-Lang, Joe, 42-McRae, Jaleel, 45-Daniel, Preston, 48-West, Jackson, 48-Jackson, Jarrett, 49-Rosenberry, James, 51-Johnson, Baveon, 53-Andrews, Cortez, 55-McLendon II, Derrick, 59-Scott, Brady, 61-Goss, Jalen, 70-Willis, Lloyd, 78-Henry III, Ira, 83-Young, Jordan, 88-Poitier, Kentron, 88-Fitzgerald, Ryan, 99-Ray, Malcolm

Clemson

0-Carter, Barrett, 1-Mukuba, Andrew, 2-Davis II, Fred, 3-Thomas, Xavier, 3-Collins, Dacari, 6-Williams, E.J., 6-Jones, Sheridan, 8-Williams, Tré, 9-Mickens, R.J., 9-Briningstool, Jake, 11-Ajou, Ajou, 14-Swint, Kevin, 16-Thornton III, Ray, 17-Patterson, Kane, 20-Wiggins, Nate, 21-Rencher, Darien, 21-Greene, Malcolm, 22-Swinney, Will, 26-Mafah, Phil, 27-Donnelly, Carson, 29-Potter, B.T., 30-Maguire, Keith, 32-Reuben, Etinosa, 33-Orhorhoro, Ruke, 42-Bentley, LaVonta, 45-Allen, Sergio, 46-Maddox, Jack, 48-Spiers, Will, 53-Upshaw, Regan, 54-Trotter Jr., Jeremiah, 55-Rayburn, Hunter, 55-Page, Payton, 57-Tchio, Paul, 80-Collins, Beaux, 81-Swinney, Drew, 82-Brown, Will, 98-Murphy, Myles





1st Quarter

Florida St. wins toss and defers; CLE will receive; FSU will defend West end-zone. #37 P.Grothaus kickoff 64 yards to the CLE01, out of bounds. Clemson drive starts at 15:00 1-10 CLE35 #5 D.Uiagalelei pass complete to #1 W.Shipley for 4 yards loss to the CLE31 (#33 A.Gainer). 2-14 CLE31 #1 W.Shipley rush for 2 yards gain to the CLE33 (#4 K.Thomas). 3-12 CLE33 #5 D.Uiagalelei pass complete to #1 W.Shipley for 10 yards to the CLE43 (#27 A.Dent). 4-2 CLE43 #48 W.Spiers punt 49 yards to the FSU08. 3 plays, 8 yards, 01:50 Florida St. drive starts at 13:10 1-10 FSU08 #13 J.Travis sacked for loss of 1 yard to the FSU07 (#22 T.Simpson, #5 K.Henry). 2-11 FSU07 #0 J.Corbin rush for 2 yards loss to the FSU05 (#22 T.Simpson) 3-13 FSU05 #0 J.Corbin rush for 5 yards gain to the FSU10 (#13 T.Davis) PENALTY CLE Offside (#8 J.Ross) 5 yards from FSU05 to FSU10. NO PLAY. FSU10 #13 J.Travis pass complete to #9 L.Toafili for 4 yards to the FSU14 (#22 T.Simpson) PENALTY CLE Offside (#10 B.Spector) 3-8 5 yards from FSU10 to FSU15. NO PLAY. FSU15 #13 J.Travis pass complete to #80 O.Wilson for 15 yards to the FSU30 (#25 J.Phillips), 1ST DOWN. P1 3-3 1-10 FSU30 #13 J.Travis rush for 2 yards loss to the FSU28 (#33 R.Orhorhoro). 2-12 FSU28 #8 T.Ward rush for 0 yards to the FSU28 (#47 J.Skalski). 3-12 FSU28 #13 J.Travis pass incomplete to #80 O.Wilson. The previous play is under review. The ruling on the field has been overturned. The pass was incomplete (OVERTURNED PLAY: #13 J.Travis pass incomplete). 4-12 FSU28 #21 A.Mastromanno punt 48 yards to the CLE24 fair catch by #82 W.Brown at CLE24. 6 plays, 20 yards, 04:06 Clemson drive starts at 09:04 1-10 CLE24 #5 D.Uiagalelei rush for 2 yards loss to the CLE22 (#0 F.Lovett). P1 2-12 CLE22 #5 D.Uiagalelei pass complete to #10 J.Ngata for 14 yards to the CLE36, out of bounds, 1ST DOWN. 1-10 CLE36 #1 W.Shipley rush for 1 yard gain to the CLE37 (#3 J.Brownlee). CLE37 #5 D.Uiagalelei pass complete to #6 E.Williams for 10 yards to the CLE47 (#10 J.Robinson), 1ST DOWN. P2 2-9 1-10 CLE47 #1 W.Shipley rush for 2 yards gain to the CLE49 (#20 K.DeLoach) 2-8 CLE49 #5 D.Uiagalelei pass complete to #8 J.Ross for 18 yards to the FSU33 (#26 K.Knowles II), 1ST DOWN. P3 1-10 FSU33 #5 D.Uiagalelei pass incomplete QB hurried by #4 K.Thomas. 2-10 FSU33 #26 P.Mafah rush for 3 yards gain to the FSU30 (#55 D.McLendon II; #27 A.Dent). 3-7 FSU30 #5 D.Uiagalelei pass incomplete broken up by #27 A.Dent. FSU30 #29 B.Potter field goal attempt from 47 yards GOOD, clock 05:32 4-7 Florida St. 0, Clemson 3. 10 plays, 46 yards, 03:32 #29 B.Potter kickoff 65 yards to the FSU00, Touchback. Florida St. drive starts at 05:32 1-10 FSU25 #9 L.Toafili rush for 6 yards gain to the FSU31 (#47 J.Skalski; #25 J.Phillips). P2 2-4 FSU31 #13 J.Travis pass complete to #21 D.Williamson for 15 yards to the FSU46, End Of Play, 1ST DOWN. 1-10 FSU46 #0 J.Corbin rush for 2 yards gain to the FSU48 (#3 X.Thomas). FSU48 #13 J.Travis pass incomplete QB hurried by #24 N.Turner. 2-8 FSU48 #0 J.Corbin rush for 24 yards gain to the CLE28 (#25 J.Phillips), 1ST DOWN. 3-8 R3 1-10 CLE28 #13 J.Travis rush for 7 yards gain to the CLE21 (#7 J.Mascoll). CLE21 #8 T.Ward rush for 11 yards gain to the CLE10 (#10 B.Spector), 1ST DOWN. 2-3 R4 CLE10 #8 T.Ward rush for 5 yards gain to the CLE05 (#47 J.Skalski) PENALTY CLE Offside (#8 T.Williams) 5 yards from CLE10 to 1-G CLE05. NO PLAY. 1-G CLE05 #8 T.Ward rush for 2 yards gain to the CLE03 (#5 K.Henry). 2-G CLE03 #13 J.Travis rush for 2 yards gain to the CLE01 (#22 T.Simpson). (00:23) Timeout by CLE. 3-G CLE01 PENALTY CLE Offside (#55 P.Page). NO PLAY. 3-G CLE01 #13 J.Travis pass complete to #0 J.Corbin for 1 yard to the CLE00 TOUCHDOWN, clock 00:19, 1ST DOWN. P5 CLE03 #88 R.Fitzgerald kick attempt failed (blocked) (blocked by #98 M.Murphy), out of bounds. Florida St. 6, Clemson 3. 10 plays, 75 yards, 05:13 #37 P.Grothaus kickoff 65 yards to the CLE00, Touchback. Clemson drive starts at 00:19

1-10 CLE25 #5 D.Uiagalelei pass complete to #10 J.Ngata for 9 yards to the CLE34 (#3 J.Brownlee).

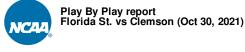
		Time		1st D	owns		Conve	ersions			
Summary	Score	Poss	R	Р	Х	Т	3rd	4td	Rushing	Passing	Penalties
Florida St.	6	09:19	2	3	0	5	3-4	0-0	11-49	3-5-0-31	0-0
Clemson	3	05:41	0	3	0	3	0-2	0-0	5-6	6-8-0-57	4-15





FIRST QUARTER									FSU				CLE		
Score									6				3		
FIRST DOWNS									5				3		
RUSHES-YARDS (NE	Т)								11-49				5-6		
PASSING YDS (NET)									31				57		
Passes Cmp-Att-Int									3-5-0				6-8-0)	
TOTAL OFFENSE PL	AYS-YAF	DS							16-80				13-63	3	
Fumble Returns-Yards									0-0				0-0		
Punt Returns-Yards									0-0				0-0		
Kickoff Returns-Yards									0-0				0-0		
Interception Returns-Y	ards								0-0				0-0		
Punts (Number-Avg)									1-48.0				1-49.	0	
Fumbles-Lost									0-0				0-0		
Penalties-Yards									0-0				4-15		
Possession Time									09:19				05:4		
Third-Down Conversion	ıs								3 of 4				0 of 2	2	
Fourth-Down Conversion	ons								0 of 0				0 of (0	
Red-Zone Scores-Char	nces								1-1				0-0		
	FL	ORIE	DA ST.							CLEM	SON				
Rushing	No.	Gain	Loss	Net	TD	Lg	Avg	Rushing	No.	Gain	Loss	Net	TD	Lg	Ανς
Jashaun Corbin	3	26	2	24	0	24	8.0	Will Shipley	3	5	0	5	0	2	1.7
Treshaun Ward	3	13	0	13	0	11	4.3	Phil Mafah	1	3	0	3	0	3	3.0
Jordan Travis	4	9	3	6	0	7	1.5	DJ Uiagalelei	1	0	2	-2	0	0	-2.0
Lawrance Toafili	1	6	0	6	0	6	6.0								
Passing	C-A-I	Y	/ds T	D	Long		Sack	Passing	C-A-I	1	/ds T	D	Long	9	Sack
Jordan Travis	3-5-0		31	1	15		1	DJ Uiagalelei	6-8-0		57	0	18		0
Receiving	TAR	No.	Yards	YA	с тр)	Long	Receiving	TAR	No.	Yards	Y	AC	TD	Long
Ontaria Wilson	2	1	15	0	0		15	Joseph Ngata	2	2	23	3	3	0	14
Darion Williamson	1	1	15	0	0		15	Will Shipley	2	2	6	1	5	0	10
Jashaun Corbin	1	1	1	3	1		1	Justyn Ross	1	1	18	1	9	0	18
								E.J. Williams	1	1	10	4	4	0	10
Punting	No.	Yds	Avg	Lon	g In	20	ТВ	Punting	No.	Yds	Avg	Loi	ng	In20	тв
Alex Mastromanno	1	48	48.0	48	. ()	0	Will Spiers	1	49	49.0	49	Э	1	0
Punt Returns	No.		Yards	Т	D	Lo	ong	Punt Returns	No.		Yards		TD	L	ong
Kick Returns	No.		Yards	Т	٢D	Lo	ong	Kick Returns	No.		Yards		TD	L	ong
Tackles	UA-A	1	Total	S	Sacks		TFL	Tackles	UA-	4	Total	;	Sacks		TFL
Akeem Dent	1-1		2		0.0		0.0	Jalyn Phillips	2-1		3		0.0		0.0
Jarvis Brownlee	2-0		2		0.0		0.0	Trenton Simpson	2-1		3		0.5		1.5
Amari Gainer	1-0		1		0.0		1.0	James Skalski	1-1		2		0.0		0.0
Derrick McLendon II	0-1		1		0.0		0.0	K.J. Henry	1-1		2		0.5		0.5
Qtr Time Scoring F															V-H
1st 05:32 CLE - #29	-	47 vd	FG. 10-46	6. 03:32	>	-									0-3
	2 51101		,	., 55.52	-										00





						2n	d Quarter						
2-1 C	LE34	#1 W.Shipley	rush for 6 y	/ards gain	to the CL	E40 (#46		ST DOWN	۱.				R4
		#5 D.Uiagalele #1 W.Shipley					6 D L undv)		/N				R5
1-10 C	LE50	#26 P.Mafah r	ush for 1 y	ard loss to	o the CLE	49 (#11 J.	Johnson).						
		#5 D.Uiagalele #1 W.Shipley I							11 J.Jo	hnson), 1ST D	OWN.		P6
2-4 F\$	SU31	#5 D.Uiagalele	ei pass inco	omplete Q	B hurried	by #4 K.T	homas.).					
3-4 FS	SU31	#5 D.Uiagalele #29 B.Potter fi	ei pass inco	omplete to	#1 W.Shi	pley.	D clock 1	0.10					
			-		1 49 yarus		, 44 yards,						
		ive starts at 12 #0 J.Corbin ru		urds gain to	the FSU	36 (#1 A I	Mukuba: #1	3 T Davis)					
2-6 F\$	SU36	#0 J.Corbin ru	sh for 0 ya	rds to the	FSU36 (#	22 T.Sim	pson).			,			
		#13 J.Travis p #21 A.Mastror											
		ve starts at 10:					, 3 yards, 0						
		#26 P.Mafah r		yards gair	n to the F	SU14 (#18	8 T.Jay; #3	J.Brownlee	e), 1ST I	DOWN.			R7
1-10 FS	SU14	#1 W.Shipley I	rush for 4 y	ards gain	to the FS	U10 (#55	D.McLend	on II).					
2-0 F3	5010	#26 P.Mafah r (08:33) Timeo			o ine FSU	II (#46 D	.∟undy; #2	n.Knowie	es II).				
		#5 D.Uiagalele #29 B.Potter k			84 D.Aller	n for 11 ya	ards to the	SU00 TO	UCHDO	WN, clock 08:2	28, 1ST DOWN.		P8
	3003	#29 D.POLLER K	ick allemp	t <u>g</u> oou.		Florida S	t. 6, Clems	on 10.					
		#29 B.Potter k	iokoff 65 v	arda ta tha			77 yards, (1:44					
Florida	St. dr	ive starts at 0		ards to the	e F3000,	rouchbac	<i>.</i>						
1-10 FS	SU25	#13 J.Travis p play is under r					s to the CLE	00 TOUCH	HDOWN	l, clock 08:14,	1ST DOWN. The	e previous	P6
C	LE03	#88 R.Fitzgera				stanus.							<u> </u>
					F		. 13, Clems						
		#37 P.Grothau	us kickoff 6	4 yards to	the CLE0	1 #1 W.S	75 yards, (hipley retur	0.14 n 16 yards	to the C	CLE17 (#22 J.E	Douglas; #41 J.L	ang).	
		e starts at 08:	09	-				-		,	0	0,	
		#5 D.Uiagalele #1 W.Shipley I											
3-2 C	LE25	#5 D.Uiagalele	ei rush for 4	4 yards ga	in to the C	CLE29 (#2	20 K.DeLoa	ch), 1ST D	ÓWN.				R9
		#1 W.Shipley i #5 D.Uiagalele									PENALTY FSU	Offside	R10 P11
		declined.	•	•				,	,				
		#5 D.Uiagalele #5 D.Uiagalele						the FSU2	7, End C	of Play, 1ST De	JWN.		P12
2-9 F\$	SU26	#1 W.Shipley I	rush for 22	yards gai	n to the F	SU04 (#2	7 A.Dent; #			ST DOWN.			R13
1-G FS 2-G FS	SU04 SU02	#1 W.Shipley I #1 W.Shipley I	rush for 2 y rush for 2 y	/ards gain /ards gain	to the FS to the FS	U02 (#4 P U00 TOU	CHDOWN.	10 J.Robii clock 03:4	nson). 1.				
		#29 B.Potter k											
					F		. 13, Clems , 83 yards,						
		#29 B.Potter k		ards to the	• FSU00, ⁻	Touchbac	; 00 <i>yarus,</i> :k.	74.20					
		ive starts at 03 PENALTY FSU		art (#7 A P	archment) 5 vards i	from ESU2	to ESU20		AY			
1-15 FS	SU20	#13 J.Travis ru	ush for 0 ya	ards to the	FSU20 (#3 X.Thor	mas).						
		#8 T.Ward rus #0 J.Corbin ru											
		#21 A.Mastror				.E32 #82	W.Brown re	turn 17 yaı		ie CLE49 (#19	W.Rector).		
Clemso	on driv	ve starts at 01:	29			3 piays,	, 2 yards, 0	2:12					
		#5 D.Uiagalele								Thomas).			
		#5 D.Uiagalele #26 P.Mafah r						U N.DELO	acn.				
		(00:56) Timeo	ut by FSU.					uda ta tha		(#10 D Though	a (a 111)		
		#48 W.Spiers		itus lo the	F3UU/ #8		return 11 ya -10 yards, (5018	(#וס ה. ו חסרחנ	un III).		
		ive starts at 0		occ of 0	arde to the				Speater	r)			
1-10 6	3010	#13 J.Travis s		035 UI O Yé			-8 yards, 0		.Speciol	· <i>J</i> ·			
			Time		1st Dow	าร	Co	versions					
Summa	iry	Score	Poss	R		<u>х т</u>		4td		Rushing	Passing	Penalti	es



1 10 0-2 2-4 0-0 0-0 6-3 15-133 2-2-0-74 6-10-0-52 1-5 0-0

05:11 09:49

7 14

Florida St.

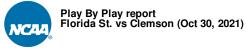
Clemson

0 6 1 4 0 0



SECOND QUARTER								FSU				CLE		
Score								7				14		
FIRST DOWNS								1				10		
RUSHES-YARDS (NE	T)							6-3				15-13	3	
PASSING YDS (NET)								74				52		
Passes Cmp-Att-Int								2-2-0				6-10-	C	
TOTAL OFFENSE PL	AYS-YAF	RDS						8-77				25-18	5	
Fumble Returns-Yards	;							0-0				0-0		
Punt Returns-Yards								1-11				1-17		
Kickoff Returns-Yards								0-0				1-16		
Interception Returns-Y	ards							0-0				0-0		
Punts (Number-Avg)								2-41.5				1-54.	0	
Fumbles-Lost								0-0				0-0		
Penalties-Yards								1-5				0-0		
Possession Time								05:11				09:49)	
Third-Down Conversio	ns							0 of 2				2 of 4		
Fourth-Down Conversi	-							0 of 0				0 of (
Red-Zone Scores-Cha								0-0				2-2		
		ORI	DA ST.						CLEM	SON				
Rushing	No.	Gain	Loss	Net 1	D Lg	a Avg	Rushing	No.	Gain	Loss	Net	TD	Lg	Av
Jashaun Corbin	3	8	0		0 4		Will Shipley	9	73	0	73	1	22	8.
Treshaun Ward	1	3	0	-	0 3		Phil Mafah	4	63	8	55	0	63	13.
Jordan Travis	2	0	8	-	0 0		DJ Uiagalelei	2	5	0	5	0	4	2.5
Passing	C-A-I	-	-		ong	Sack	Passing	C-A	-	•	TD	Lon	-	Sack
Jordan Travis	2-2-0		74		75	1	DJ Uiagalelei	6-10		52	1	19	9	0
Receiving	TAR	No.	Yards	YAC	TD	Long	Receiving	TAR	No.	Yards	•	-	TD	Long
Lawrance Toafili	1	1	75	61	1	75	Justyn Ross	3	2	20	5	-	0	19
Ontaria Wilson	1	1	-1	1	0	0		2	2	14	ç		0	14
Untaria Wilson	1		-1	1	0	0	Will Shipley Davis Allen	2	1	14	e		1	14
											-			
B - 11							Jake Briningstool	1	1	11			0	11
Punting	No.	Yds	Avg	Long	In20		Punting	No.	Yds	Avg	Lor	•	In20	TE
Alex Mastromanno	2	83	41.5	42	0	0	Will Spiers	1	54	54.0	54		1	0
Punt Returns	No.		Yards	TD		Long	Punt Returns	No.		Yards		ΓD		.ong
Treshaun Ward	1		11	0		11	Will Brown	1		17		0		17
Kick Returns	No.		Yards	TD		Long	Kick Returns	No.		Yards		ΓD	L	.ong
							Will Shipley	1		16		0		16
Tackles	UA-A	4	Total	Sac	cks	TFL	Tackles	UA-	A	Total	5	Sacks		TFL
Akeem Dent	1-3		4	0.	0	0.0	Trenton Simpson	2-0)	2		0.0		1.0
DJ Lundy	3-1		4	0.	0	0.5	Tyler Davis	0-2	2	2		0.0		0.0
Jammie Robinson	0-3		3	0.	0	0.0	Andrew Booth Jr.	0-1	1	1		0.0		0.0
Jarvis Brownlee	0-2		2	0.	0	0.0	Andrew Mukuba	0-1	1	1		0.0		0.0
Qtr Time Scoring I	Play													V-ł
2nd 08:28 CLE - #84	-	11 yd r	bass from	#5 D.Uiad	galelei (#	29 B.Potter	kick), 4-77, 01:44							0-7
					• •		,							
2nd 08:14 FSU - #9	L.Toafili 7	′5 v d r	ass from #	#13 J. I ra	VIS (#88	R.Fitzgerald	kick), 1-75, 00:14							7-7





3rd Quarter

1-10 FSU25 1-10 FSU40 2-10 FSU40 3-13 FSU37	#29 B.Potter ki rive starts at 15 #13 J.Travis pa #13 J.Travis pa #0 J.Corbin rus #13 J.Travis ru #0 J.Corbin rus	5:00 ass compl ass incom sh for 3 ya ush for 12	ete to #1 plete to # urds loss yards ga	1 M.Mc0 #11 M.M to the F3 in to the	Clain for cClain C SU37 (# FSU49 9 (#98 M	15 yards 8 hurrie 98 M.Mu (#25 J.P I.Murphy	d by #25 J.F rphy). hillips; #10 E	Phillips. 3.Spector). pson).	oounds, 1ST DO\	WN.	P7
	ve starts at 12:4						,				
1-15 CLE46 1-10 FSU25 2-9 FSU24 3-5 FSU20	PENALTY CLE #5 D.Uiagalele #1 W.Shipley r #5 D.Uiagalele #5 D.Uiagalele #29 B.Potter fie	i pass con ush for 1 y i pass con i pass inco	nplete to yard gain nplete to omplete t	#10 J.N to the F #1 W.Sh to #8 J.F	gata for SU24 (# hipley fo Ross QB ards NO	29 yards #20 K.De r 4 yards hurried b GOOD, d	to the FSU Loach). to the FSU by #27 A.De	25 (#7 J.Jo 20 (#26 K.k nt.	nes), 1ST DOWI	Ν.	P14
	rive starts at 10				•		,				
2-5 FSU25 1-10 FSU32		ass compl ass incom	ete to #2 plete QB	1 D.Willi hurried	amson f by #0 B.	or 7 yarc Carter.	Is to the FSI		r; #12 T.Venable Skalski), 1ST DC		P8
3-9 FSU33 1-10 FSU47	#13 J.Travis pa #13 J.Travis pa #13 J.Travis sa	ass compl ass incom	ete to #6 plete to #	K.Helto #6 K.Helt	n for 14 ton QB h	yards to ourried by	the FSU47 / #13 T.Dav	is.	ner), 1ST DOWN	l.	P9
3-15 FSU42	#13 J.Travis ru	ish for 3 y	ards gair	to the F	FSU45 fu	umbled b	y #13 J.Tra	vis at FSU4	0 forced by #3 X	Thomas recove	ered by
4-12 FSU45	FSU #53 M.Sm #21 A.Mastrom	nith at FSU nanno pur	it 39 yarc	ds to the	CLE16	fair catch	ı by #82 W.E	Brown at Cl	_E16.		
1-10 CLE16 2-10 CLE16	ve starts at 07:0 #5 D.Uiagalele #26 P.Mafah ru #5 D.Uiagalele J.Ngata).	i pass inco ush for 3 y	ards loss	s to the (Shipley I CLE13 (i D.Coope	oroken u #30 Q.Ft r at CLE	iller).	Gainer. ooper return	n for 2 yards loss	s to the CLE42 (;	#10
Florida St. d	rive starts at 06	6:03			3 pi	ays, -5 y	aius, 00.57				
1-15 CLE47 2-13 CLE45 3-6 CLE38 4-5 CLE37	PENALTY FSU #0 J.Corbin rus #13 J.Travis pa #13 J.Travis ru PENALTY FSU #21 A.Mastrom	sh for 2 ya ass compl ısh for 1 y J False Sta	urds gain ete to #4 ard gain art (#75 [to the C J.Wilson to the C D.Gibbor	LÉ45 (# n for 7 y LE37 (# ns) 5 yar	47 J.Ska ards to th 5 K.Henr	lski). 1e CLE38 (# y).	20 N.Wiggi	ns).		
4-10 GLE42	#21 A.Wastron	ianno pui	it so yait			lays, 0 y	ards, 02:31				
1-10 CLE04 2-3 CLE11 1-10 CLE17	ve starts at 03: #26 P.Mafah ru #26 P.Mafah ru #5 D.Uiagalele #5 D.Uiagalele	ush for 7 y ush for 6 y i sacked f	ards gain or loss of	n to the f 2 yards	CLE11 (CLE17 (to the C	#46 D.Lu #46 D.Lu 2LE15 (#	ındy). ındy), 1ST [4 K.Thomas				R15
3-9 CLE18 1-10 CLE30		i pass con ush for 1 y	nplete to vard gain	#8 J.Ro to the C	ss for 12 LE31 (#	2 yards to 55 D.Mc	the CLE30 Lendon II; #	20 K.DeLo		I .	P16
_	_	Time	_		owns	_	Conve				
Summary	Score	Poss	<u>R</u>	P	<u>X</u>	<u> </u>	3rd	4td	Rushing	Passing	Penalties
Florida St. Clemson	0 0	08:41 06:19	0 1	3 2	0 0	3 3	1-4 1-3	0-1 0-0	8-11 7-13	5-8-0-48 4-7-1-48	2-10 1-5





Qtr Time Scoring Play

V-H

THIRD QUARTER									FSU				CLE		
Score									0				0		
FIRST DOWNS									3				3		
RUSHES-YARDS (NET	Г)								8-11				7-13		
PASSING YDS (NET)	,								48				48		
Passes Cmp-Att-Int									5-8-0				4-7-1		
TOTAL OFFENSE PLA	AYS-YAF	RDS							16-59				14-6	1	
Fumble Returns-Yards									0-0				0-0		
Punt Returns-Yards									0-0				0-0		
Kickoff Returns-Yards									0-0				0-0		
Interception Returns-Ya	ards								12				0-0		
Punts (Number-Avg)									2-38.5				0-0.0)	
Fumbles-Lost									1-0				0-0		
Penalties-Yards									2-10				1-5		
Possession Time									08:41				06:19	Э	
Third-Down Conversion	IS								1 of 4				1 of 3	3	
Fourth-Down Conversion	ons								0 of 1				0 of (C	
Red-Zone Scores-Char	nces								0-0				0-1		
	FL	ORIC	DA ST.						(CLEM	SON				
Rushing	No.	Gain	Loss	Net	TD	Lg	Avg	Rushing	No.	Gain	Loss	Net	TD	Lg	Avg
Jordan Travis	4	16	5	11	0	12	2.8	Phil Mafah	4	14	3	11	0	7	2.8
Lawrance Toafili	1	1	0	1	0	1	1.0	DJ Uiagalelei	2	3	2	1	0	3	0.5
Maurice Smith	0	0	0	0	0	0	0.0	Will Shipley	1	1	0	1	0	1	1.0
Jashaun Corbin	3	2	3	-1	0	2	-0.3								
Passing	C-A-I	Y	′ds ⁻	TD	Long	9	Sack	Passing	C-A-I	Y	′ds T	D	Long	3	Sack
Jordan Travis	5-8-0		48	0	15		1	DJ Uiagalelei	4-7-1		48	0	29		1
Receiving	TAR	No.	Yards	5 Y/	AC	TD	Long	Receiving	TAR	No.	Yards	Y	AC	TD	Long
Malik McClain	2	1	15	(C	0	15	Joseph Ngata	2	1	29	1	1	0	29
Keyshawn Helton	2	1	14	4	4	0	14	Justyn Ross	2	1	12	1	0	0	12
Darion Williamson	1	1	7	4	4	0	7	Will Shipley	2	1	4	8	8	0	4
Jordan Wilson	1	1	7	4	4	0	7	Davis Allen	1	1	3	-	7	0	3
Punting	No.	Yds	Avg	Loi	ng	In20	тв	Punting	No.	Yds	Avg	Loi	ng	In20	ТВ
Alex Mastromanno	2	77	38.5	39	9	2	0								
Punt Returns	No.		Yards		TD	L	ong	Punt Returns	No.		Yards		TD	L	ong
Kick Returns	No.		Yards		TD	L	.ong	Kick Returns	No.		Yards		TD	L	ong
Tackles	UA-A	4	Total		Sacks		TFL	Tackles	UA-A	4	Total		Sacks		TFL
DJ Lundy	2-0		2		0.0		0.0	Myles Murphy	2-1		3		1.0		2.0
Kalen DeLoach	1-1		2		0.0		0.0	James Skalski	2-0		2		0.0		0.0
Akeem Dent	1-0		1		0.0		0.0	Nolan Turner	2-0		2		0.0		0.0
Derrick McLendon II	0-1		1		0.0		0.0	Barrett Carter	0-1		1		0.0		0.0
	-														





P17

R18

P10

4th Quarter

- 3-6 CLE34 #5 D.Uiagalelei pass complete to #8 J.Ross for 25 yards to the FSU41 (#3 J.Brownlee), 1ST DOWN.
- 1-10 FSU41 #1 W.Shipley rush for 2 yards gain to the FSU39 (#4 K.Thomas).
- 2-8 FSU39 #5 D.Uiagalelei pass complete to #6 E.Williams for 2 yards loss to the FSU41 fumbled by #6 E.Williams at FSU42 forced by #10 J.Robinson recovered by FSU #33 A.Gainer at FSU41, End Of Play. The previous play is under review. The ruling on the field is confirmed. 10 plays, 55 yards, 04:40

Florida St. drive starts at 13:52

1-10 FSU41 #8 T.Ward rush for 5 yards gain to the FSU46 fumbled by #8 T.Ward at FSU45 recovered by CLE #1 A.Mukuba at FSU46, End Of Play.

1 plays, 5 yards, 00:08

- Clemson drive starts at 13:44
- 1-10 FSU46 #1 W.Shipley rush for 9 yards gain to the FSU37 (#10 J.Robinson; #46 D.Lundy).
- 2-1 FSU37 #1 W.Shipley rush for 4 yards gain to the FSU33 (#91 R.Cooper; #46 D.Lundy), 1ST DOWN.
- 1-10 FSU33 #1 W.Shipley rush for 1 yard gain to the FSU32 (#46 D.Lundy).
- 2-9 FSU32 #5 D.Uiagalelei pass incomplete to #11 A.Ajou.
- 3-9 FSU32 #5 D.Uiagalelei pass incomplete to #81 D.Swinney PENALTY FSU Pass Interference (#7 J.Jones) 15 yards from FSU32 to X19 FSU17, 1ST DOWN. NO PLAY.
- 1-10 FSU17 #5 D.Uiagalelei pass incomplete to #6 E.Williams.
- 2-10 FSU17 #1 W.Shipley rush for 4 yards gain to the FSU13 (#46 D.Lundy).
- 3-6 FSU13 #5 D.Uiagalelei pass incomplete QB hurried by #99 M.Ray.
- 4-6 FSU13 #29 B.Potter field goal attempt from 30 yards NO GOOD, clock 11:00.
- 8 plays, 33 yards, 02:44

Florida St. drive starts at 11:00

1-10 FSU20 #13 J.Travis pass complete to #4 J.Wilson for 24 yards to the FSU44 (#12 T.Venables), 1ST DOWN.

- 1-10 FSU44 #13 J.Travis rush for 3 yards gain to the FSU47, out of bounds.
- 2-7 FSU47 #9 L.Toafili rush for 2 yards gain to the FSU49 (#1 A.Mukuba).
- 3-5 FSU49 #13 J.Travis pass incomplete to #6 K.Helton.
- 4-5 FSU49 PENALTY FSU Delay Of Game 5 yards from FSU49 to FSU44. NO PLAY.
- 4-10 FSU44 #21 A.Mastromanno punt 42 yards to the CLE14 fair catch by #82 W.Brown at CLE14.
 - 4 plays, 24 yards, 01:58

Clemson drive starts at 09:02

- 1-10 CLE14 #5 D.Uiagalelei pass complete to #80 B.Collins for 9 yards to the CLE23 (#27 A.Dent).
- 2-1 CLE23 #1 W.Shipley rush for 0 yards to the CLE23 (#0 F.Lovett).
- 3-1 CLE23 PENALTY CLE False Start (#74 M.Tate) 5 yards from CLE23 to CLE18. NO PLAY.
- 3-6 CLE18 #5 D.Uiagalelei sacked for loss of 12 yards to the CLE06 (#11 J.Johnson), fumble by #5 D.Uiagalelei recovered by FSU #11
 - J.Johnson at CLE06 #11 J.Johnson return 6 yards to the CLE00 TOUCHDOWN, clock 07:39.
 - CLE03 #88 R.Fitzgerald kick attempt good.

Florida St. 20, Clemson 17.

- 3 plays, -8 yards, 01:23
- PENALTY FSU UNS: Unsportsmanlike Conduct 15 yards from FSU35 to FSU20. NO PLAY.
- #37 P.Grothaus kickoff 68 yards to the CLE12 #1 W.Shipley return 26 yards to the CLE38 (#20 K.DeLoach; #33 A.Gainer).

Clemson drive starts at 07:33

- 1-10 CLE38 #1 W.Shipley rush for 4 yards gain to the CLE42 (#99 M.Ray).
- 2-6 CLE42 #1 W.Shipley rush for 0 yards to the CLE42 (#0 F.Lovett).
- 3-6 CLE42 #5 D.Uiagalelei sacked for loss of 8 yards to the CLE34 (#99 M.Ray, #4 K.Thomas).
- 4-14 CLE34 #48 W.Spiers punt 47 yards to the FSU19.

3 plays, -4 yards, 01:57

- Florida St. drive starts at 05:36 1-10 FSU19 PENALTY FSU False Start (#76 D.Washington) 5 yards from FSU19 to FSU14. NO PLAY.
- 1-15 FSU14 #13 J.Travis rush for 1 yard gain to the FSU15 (#31 M.Goodrich).
- 2-14 FSU15 #13 J.Travis rush for 2 yards gain to the FSU17 (#3 X.Thomas).
- (04:39) Timeout by CLE.
- 3-12 FSU17 #13 J.Travis rush for 3 yards gain to the FSU20 (#13 T.Davis).
- 4-9 FSU20 #21 A.Mastromanno punt 38 yards to the CLE42 fair catch by #22 W.Swinney at CLE42.
 - 3 plays, 1 yards, 01:48

Clemson drive starts at 03:48

- 1-10 CLE42 #5 D.Uiagalelei pass incomplete to #80 B.Collins PENALTY FSU Pass Interference (#26 K.Knowles II) 15 yards from CLE42 X20 to FSU43, 1ST DOWN. NO PLAY.
- 1-10 FSU43 #5 D.Uiagalelei rush for 2 yards gain to the FSU41 (#27 A.Dent).
- 2-8 FSU41 #5 D.Uiagalelei rush for 5 yards gain to the FSU36 (#46 D.Lundy) PENALTY FSU Personal Foul (#46 D.Lundy) 15 yards X21 from FSU36 to FSU21, 1ST DOWN.

1-10 FSU21 #1 W.Shipley rush for 21 yards gain to the FSU00 TOUCHDOWN, clock 02:53, 1ST DOWN. FSU03 #29 B.Potter kick attempt good. R22

R11

Florida St. 20, Clemson 24.

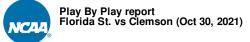
3 plays, 58 yards, 00:55

#29 B.Potter kickoff 65 yards to the FSU00 #8 T.Ward return 26 yards to the FSU26 (#25 J.Phillips).

Florida St. drive starts at 02:47

- 1-10 FSU26 #13 J.Travis pass complete to #4 J.Wilson for 5 yards to the FSU31, End Of Play.
- 2-5 FSU31 #9 L.Toafili rush for 8 yards gain to the FSU39 (#98 M.Murphy), 1ST DOWN.
- 1-10 FSU39 #13 J.Travis pass incomplete broken up by #31 M.Goodrich QB hurried by #13 T.Davis.
- 2-10 FSU39 #13 J.Travis sacked for loss of 3 yards to the FSU36 (#98 M.Murphy).
- (01:50) Timeout by FSU.
- 3-13 FSU36 #13 J.Travis sacked for loss of 19 yards to the FSU17 (#33 R.Orhorhoro, #13 T.Davis). The previous play is under review. The ruling on the field has been overturned. The runner was down by contact (OVERTURNED PLAY: #13 J.Travis sacked





P12

for loss of 19 yards to the FSU17 (#98 M.Murphy, #33 R.Orhorhoro)). 4-32 FSU17 #21 A.Mastromanno punt 52 yards to the CLE31.

5 plays, -9 yards, 01:21

Clemson drive starts at 01:26

1-10	CLE31	#1 W.Shipley rush for 3 yards gain to the CLE34 (#11 J.Johnson).
		(01:23) Timeout by FSU.
2-7	CLE34	#1 W.Shipley rush for 1 yard gain to the CLE35 (#91 R.Cooper).
		(01:19) Timeout by FSU.
3-6	CLE35	#1 W.Shipley rush for 0 yards to the CLE35 (#91 R.Cooper).
		(00:34) Timeout by CLE.
		(00:34) Timeout by CLE.

4-6 CLE35 #48 W.Spiers punt 56 yards to the FSU09.

3 plays, 4 yards, 01:03

Florida St. drive starts at 00:23

1-10 FSU09 #13 J.Travis pass complete to #6 K.Helton for 24 yards to the FSU33 (#10 B.Spector), 1ST DOWN.

1-10 FSU33 #13 J.Travis pass incomplete to #7 A.Parchment broken up by #1 A.Mukuba.

2-10 FSU33 #13 J.Travis pass complete to #6 K.Helton for 30 yards loss to the FSU03 lateral to #7 A.Parchment to the FSU40 lateral to #13 J.Travis to the FSU17 lateral to #9 L.Toafili to the FSU03 fumbled by #9 L.Toafili at FSU03 recovered by CLE #0 B.Carter at FSU03 #0 B.Carter return 3 yards to the FSU00 TOUCHDOWN, clock 00:00.

Florida St. 20, Clemson 30. 3 plays, -6 yards, 00:23

		Time		1st D	owns		Conve	ersions			
Summary	Score	Poss	R	Р	Х	т	3rd	4td	Rushing	Passing	Penalties
Florida St.	7	05:44	1	2	0	3	0-3	0-0	9-2	4-7-0-23	6-70
Clemson	13	09:16	2	1	3	6	1-5	0-0	16-36	3-6-0-32	1-5





FOURTH QUARTER									FSU				CLE		
Score									7				13		
FIRST DOWNS									3				6		
RUSHES-YARDS (NE	Т)								9-2				16-3	6	
PASSING YDS (NET)									23				32		
Passes Cmp-Att-Int									4-7-0				3-6-0)	
TOTAL OFFENSE PL	AYS-YAF	RDS							16-25				22-6	3	
Fumble Returns-Yards									1-6				1-3		
Punt Returns-Yards									0-0				0-0		
Kickoff Returns-Yards									1-26				1-26	;	
Interception Returns-Y	ards								0-0				0-0		
Punts (Number-Avg)									3-44.0				2-51.	5	
Fumbles-Lost									2-2				2-2		
Penalties-Yards									6-70				1-5		
Possession Time									05:44				09:1	6	
Third-Down Conversion	าร								0 of 3				1 of	5	
Fourth-Down Conversion	ons								0 of 0				0 of	0	
Red-Zone Scores-Char	nces								0-0				0-1		
	FL	ORIE	DA ST.						(CLEM	SON				
Rushing	No.	Gain	Loss	Net	TD	Lg	Avg	Rushing	No.	Gain	Loss	Net	TD	Lg	Avg
Lawrance Toafili	2	10	0	10	0	8	5.0	Will Shipley	12	49	0	49	1	21	4.1
Treshaun Ward	1	5	0	5	0	5	5.0	DJ Uiagalelei	4	7	20	-13	0	5	-3.2
Jordan Travis	6	9	22	-13	0	3	-2.2								
Passing	C-A-I	Y	(ds 1	D	Long	g	Sack	Passing	C-A-I	Y	′ds T	D	Long	3	Sack
Jordan Travis	4-7-0		23	0	24		2	DJ Uiagalelei	3-6-0	:	32	0	25		2
Receiving	TAR	No.	Yards	YA	AC	TD	Long	Receiving	TAR	No.	Yards	Y/	AC	TD	Long
Keyshawn Helton	3	2	31	2	2	0	24	Justyn Ross	1	1	25	ç)	0	25
Jordan Wilson	2	2	29	5	5	0	24	Beaux Collins	1	1	9	4	1	0	9
Lawrance Toafili	0	0	0	C)	0	0	E.J. Williams	2	1	-2		l	0	0
Jordan Travis	0	0	-14	C)	0	0	Ajou Ajou	1	0	0	()	0	0
Punting	No.	Yds	Avg	Lor	ng	In20	тв	Punting	No.	Yds	Avg	Loi	ng	In20	тв
Alex Mastromanno	3	132	44.0	52	2	1	0	Will Spiers	2	103	51.5	56	6	2	0
Punt Returns	No.		Yards	-	TD	L	.ong	Punt Returns	No.		Yards		TD	Le	ong
Kick Returns	No.		Yards	•	TD	L	.ong	Kick Returns	No.		Yards		TD	L	ong
Treshaun Ward	1		26		0		26	Will Shipley	1		26		0	:	26
Tackles	UA-A	4	Total	;	Sacks	;	TFL	Tackles	UA-A	4	Total	:	Sacks		TFL
DJ Lundy	3-2		5		0.0		0.0	Myles Murphy	2-0		2		1.0		1.0
Robert Cooper	2-1		3		0.0		0.0	Tyler Davis	1-1		2		0.5		0.5
Akeem Dent	2-0		2		0.0		0.0	Andrew Mukuba	1-0		1		0.0		0.0
Fabien Lovett	2-0		2		0.0		0.0	Baylon Spector	1-0		1		0.0		0.0
Qtr Time Scoring F	Play														V-H
	-														7-0
-	J.Johnso	on 6 yc	d fumble r	eturn (†	#88 K.	Fitzge	rald kick)	01:23							7-0
						-		01:23							7-0

